Beyond Reporting: Translating your System Performance Measures

Denise Neunaber, Executive Director



Homelessness should be:

Rare

Prevent or divert new episodes of homelessness Access resources without a shelter stay

Brief

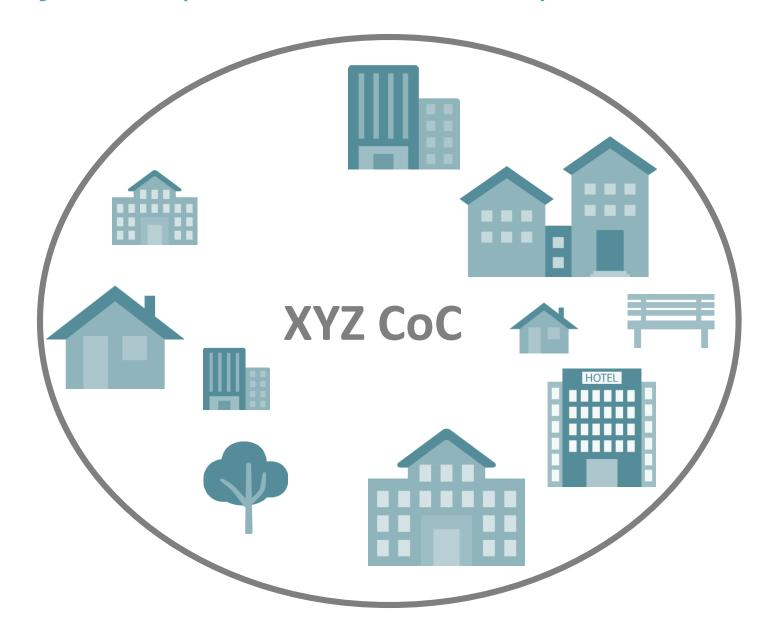
Reduce length of time while homeless Reduce program length of stays Increase exits to permanent housing

One-Time Only

Reduce returns to homelessness
Focus on housing stability
Create access to resources without another shelter stay



Our projects operate within a system





We tend to think about our projects



How is my project performing?

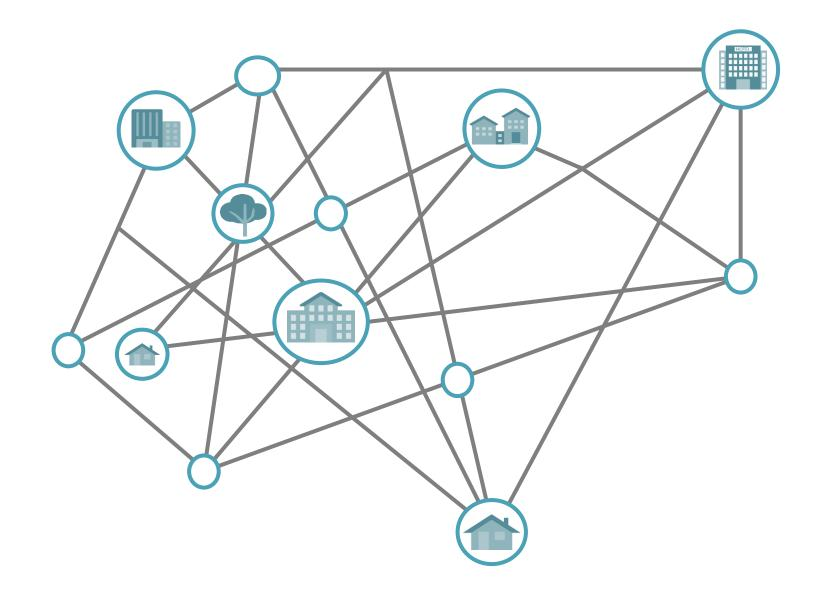
How many clients did we serve?

How many clients found permanent housing?

How many of those clients returned to homelessness?

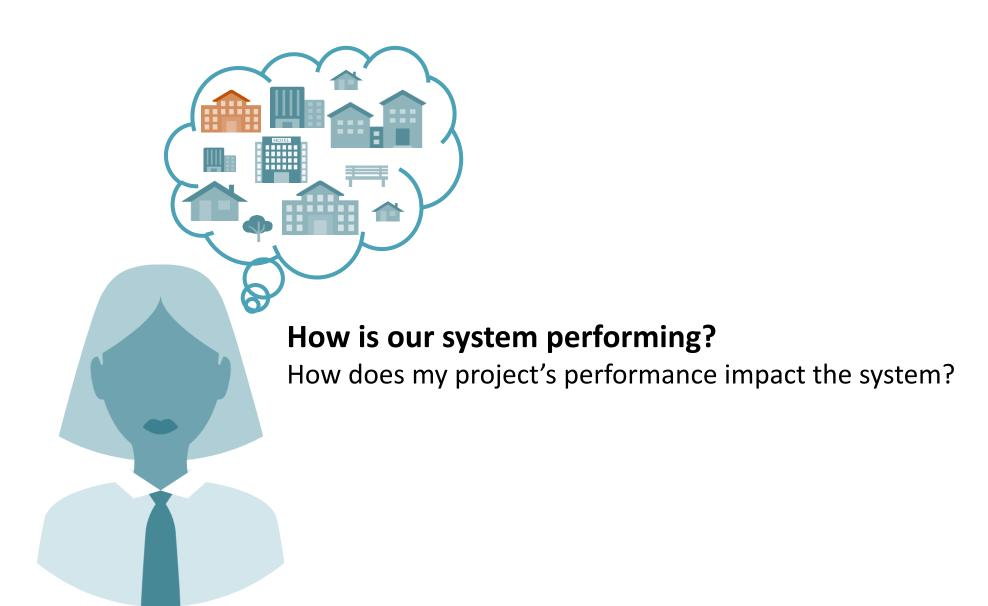


Our work is interconnected





Shifting the way we think about performance





7 measures to gauge impact



Help communities view their progress towards preventing and ending homelessness



The measures are interrelated and provide a more complete picture of system performance



Identify areas for improvement, needs, gaps



SPM data is pulled from two sources



A	В	C	D		E	
Rov 🔻	Yea ▼	Proj. Typ 🔻	Organization Name	¥	Project Name 🚚	Ged
2E+05	2016	PSH	CASA		Carolina Place/1131 Carlton	3723
3E+05	2016	ES	DORCAS		Emergency Housing	3705
2E+05	2016	RRH	Passage Home		Essential Services- (Matthew House/Millbrook Villas)	3723
2E+05	2016	PSH	CASA		Families at Home-HUD 2003 (Oak Hollow)	3723
2E+05	2016	ES	Salvation Army		Family Shelter	3723
2E+05	2016	ES	Wake Interfaith Hospitality		Family Shelter	3723
2E+05	2016	TH	Healing Transitions	- 23	GPD-Veterans Per Diem Helen Wright Center	3723
2E+05	2016	ES	Urban Ministries of Wake	e		3723
2E+05	2016	RRH	Passage Home		Hollenden Place	3723
2E+05	2016	PSH	CASA		Hope Crest	3723
2E+05	2016	PSH	WCHS		Housing First Shelter + Care 2004	3723
2E+05	2016	4	WCHS Passage Home DHIC		Housing First Shelter + Care 2007 Jobs Journey Lennox Chase	3723 3723 3723
2E+05	2016					
2E+05	2016	PSH				
3E+05	2016	TH	Haven House		Maternity Group Home	3723
2E+05	2016	PSH	CASA		McKinney Team Housing	3723

HMIS

HDX
Housing Inventory Chart (HIC)
Point-in-Time Count (PIT)



What HMIS client data is included?



October 1, 2015 to September 30, 2017 (24 months)



Any person who entered SO, ES, SH, TH, RRH and/or PSH during the reporting period



Data are reported for individuals and person in families



Data quality impacts the SPMs



Coverage

Include as many homeless service providers in the community in HMIS as possible



Utilization

Bed utilization rates must be between 65% to 105%



Data Quality

Data entry is timely
Low rate of missing data
Data reflects what is accurate
Discrepancies have been identified and addressed



System Performance Measures



1

Length of Time Homeless



2

Return to Homelessness



3

Number of Homeless



4

Increase in Income



5

First Time Homeless



7

Exits and Retention of PH



System Performance Measures



Length of Time Homeless



Return to Homelessness







First Time Homeless



Exits and Retention of PH





1 Length of Time Homeless

Definition


The length of time persons are homeless in emergency shelter, safe haven and transitional housing projects

Goal

Reduction in the average and median length of time persons remain homeless

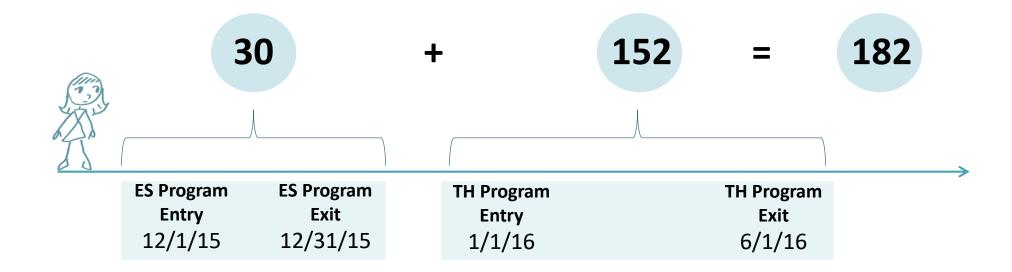


Meet Henrietta



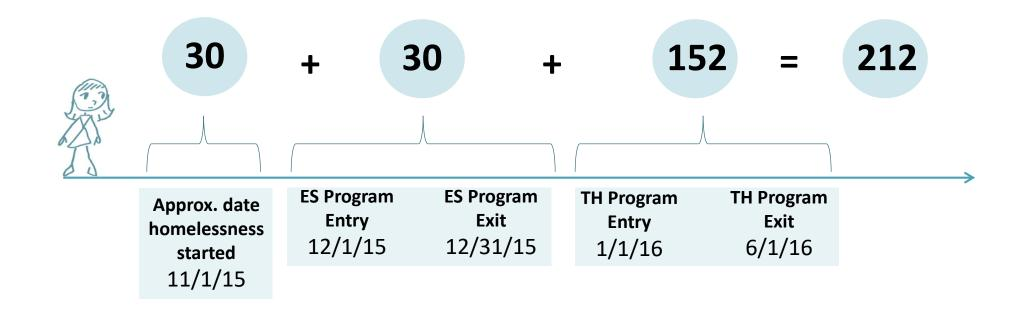


1 Length of Time Homeless





1 Length of Time Homeless

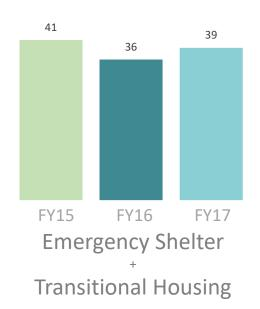




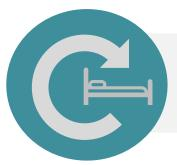
Median Length of Time Homeless in Emergency Shelter vs Emergency Shelter & Transitional Housing











2 Returns to Homelessness

Definition

The number of persons who return to street outreach, emergency shelter, safe haven or transitional housing projects after previously exiting to a permanent housing destination

Goal

Reduction in the percent of persons who return to homelessness





2 Returns to Homelessness



Client is a homeless project

Client exits homelessness to a permanent housing destination

Client re-enters a homeless project





2 Returns to Homelessness



Emergency Shelter Entry 12/1/15



Emergency Shelter Program Exit To Permanent Housing 12/31/15



Emergency Shelter Program Entry 3/1/16





5 First Time Homeless

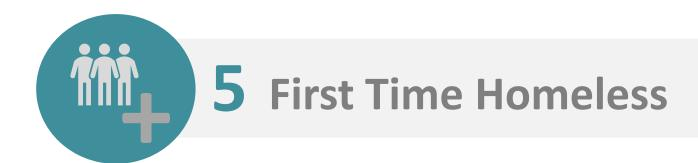
Definition

The number of homeless clients in emergency shelter, safe haven, transitional housing projects with no prior enrollments in HMIS in the past 24 months

Goal

Reduction in the number of persons who become homeless for the first time





Look back 2 years from entry date during reporting period (760 days)



Entry date MINUS 760 days

Homeless project entry date (1st entry during reporting period)





5 First Time Homeless

Look back 2 years from entry date during reporting period (760 days)



12/1/2013

Emergency Shelter Program Entry 12/1/2015
(1st entry during reporting period)

No entries during lookback period—Counted as homeless for the **FIRST** time





5 First Time Homeless

Look back 2 years from entry date during reporting period (760 days)



12/1/2013

Emergency Shelter 10/25/2014



Emergency Shelter Program Entry 12/1/2015
(1st entry during reporting period)

Shelter stay during lookback period—**NOT** counted as homeless for the first time





Definition

The number of clients enrolled in safe haven, transitional housing, rapid rehousing or permanent supportive housing who exit to permanent housing destination or remain in permanent housing

Goal

Increase in percentage of people who exit to or retain permanent housing





7b.1 Change in exits to permanent housing destinations







7b.2 Change in exits to or retention of permanent housing








7b.2 Change in exits to or <u>retention</u> of permanent housing









"Ships don't sink because of the water around them, they sink because of the water that gets in them."

NORTH CAROLINA COALITION TO END HOMELESSNESS

