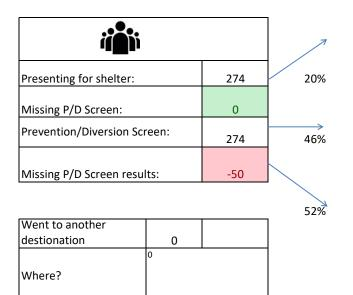
Regional Committee:Region 6 PRACCReport Due:10/15/2016Report Submitted:8/2/2017Time Period Covered:April - JuneImplementation Date:4/15/2015

#### **Prevention and Diversion Screen**

The Prevention and Diversion screen is administered when households present in a housing crisis to see if there are any other safe housing options available to them besides a shelter bed. This screen allows communities to prioritize shelter beds for those with no other options.



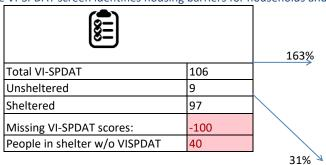
DV	
Referred to DV services:	54

Referred to shelter or emergency services:				127
Total who left shelter before VI-SPDAT:			44	

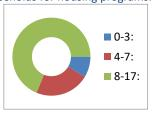
1000	
Total number of households diverted from	
homeless system:	143
Needed mediation:	31
Needed financial assistance:	40
Total amount provided for diversion:	\$2,465.00
Total amount requested for diversion:	\$15,145.00
Gap in diversion funding:	\$12,680.00

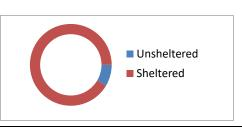
#### VI-SPDAT

The VI-SPDAT screen identifies housing barriers for households and assists in identifying and prioritizing households for housing programs.

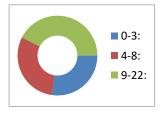


<b>&amp;</b>				
Individual VI	-SPDAT S	cores		
0-3:	15	9%		
4-7:	39	23%		
8-17:	119	69%		
Total:	173			





**				
Family VI-S	PDAT Sco	res		
0-3:	9	27%		
4-8:	10	30%		
9-22:	14	42%		
Total:	33			



100	+ h ~	community	, ~~	ic+~d	+ h ~	ctandard		ranger
าสร	me	COMMUNICATION	<i>'</i> au	msiea	me	Standard	SCOLE	rangest

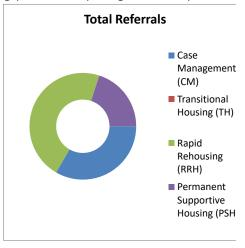
No

Explanation	of adjusted	score ranges

#### **Referrals**

As interventions are identified, communities track the referral process for households to see how many were referred, admitted and how this impacts length of time homeless. Communities should look to this data to see if their community has gaps that are impacting the referral process.

Program Type	Total Referrals	Admissions this quarter	Added to wait list this quarter	Missing
Case Management (CM)	40			
Transitional Housing (TH)	0	0	0	0
Rapid Rehousing (RRH)	56	56	46	-46
Permanent Supportive Housing (PSH)	24	24	24	-24
Total Housing Program Referrals (not including CM):		80	70	-70



Possible Gaps In System:					
# Scored for RRH but not referred	-7				
# Scored for PSH but not referred	109				

Wait lists				
Total on TH wait list	0			
# removed from TH				
wait list	0			
Total on RRH wait list	46			
# removed from RRH				
wait list	0			
Total on PSH wait list	24			
# removed from PSH				
wait list	0			

	Other De	estinations
Health care institution	0	
Prison/Jail	0	
Other destinations	2	
Which other destinations?	VOA	

#### **System Feedback**

Individual Grievances			
# of Grievances:	0		
# of Grievances Resolved:	0		
Average Days to Respond:	0		

Agency Grievances			
# of Grievances:	0		
# of Grievances Resolved:	0		
Average Days to Respond:	0		

#### Community Assessment of System

NC E	BoS Regional Committee Coordinated Assessment Outcome Report
Gaps identified:	Residence in counties is still a factor that causes gaps in the system.
Addressing gaps:	Conversations with other county agencies to see if funds are available in those counties
Side doors identified:	people trying not to use coordinated assessment as a platform and just making blind referrals
0 ddus seine eided sens	
Addressing sidedoors:	Asking all agencies to at least have a basic MOU on file so we can continue conversations
What is going well?	Diversion is working well because we are taking the time to ask questions in the conversations being had at the triage entry point
What are challenges?	Lack of outreach dollars as well as still having some lack of participation in the Region as a whole from providers
Changes and CAC Fe	edback

### Plan

Amendments requested for coordinated assessment plan:	none to date
Feedback for the CAC:	0

CAC Feedback for the Regional Committee:	_
	l
	l
	l
	l
	l
	l
	l
	l
	l
	l
It seems a lot of people are getting diverted, but aren't receiving any services or financial assistance. Is it that they're receiving a low level of mediation help but agencies aren't counting or	l
reporting it as mediation? Any small service could count as mediation. The CAC recognizes that Region 6 is working toward better regional oversight and collaboration and is happy to support that work in any way it can. The CAC noticed the referral data is missing a lot of people (109 people scored for PSH but not referred) - hopefully that can improve as data tracking	l
improves Or possibly that number is high it does seem like a let more people than one would expect. The CAC is wondering where the side does you identify are, which agancies?	ı