CONTINUUM OF CARE: HOMELESS COUNT

Emergency Shelters, Transitional Housing, and Unsheltered Count North Carolina Point-in-Time Count: January 28, 2015

CoC INFORMATION			
Continuum of Care:	Guilford/Greensboro/High Point (NC-504)		
Counties covered in this report:	Guilford		
Date of Count:	28-Jan-15		
Contact Person:	Debbie Bailey		
Phone:	336-553-2715		
Email:	debbie@partnersendinghomelessness.org		

	TOTAL HOMELESS COUNT (all people)					
		Emergency & Seasonal	Transitional Housing	Unsheltered	TOTAL	
Hou	louseholds with Adults <u>and</u> Children (adults and children who are together on the night of the count)					
1	Number of Households	21	22	0	43	
2	Total Number of People	93	58	0	151	
3	# of People age 17 or younger	69	25	0	94	
4	# of People age 18-24	1	9	0	10	
5	# of People age 25 or older	23	24	0	47	
6	# of People in Chronically Homeless Families (head of household has a disability AND has been homeless for at least 1 year or has had 4 episodes in last 3 years)	4		0	4	
7	# of Households that are Chronically Homeless	1		0	1	
	Gender (adults and children)					
8	Female	53	34	0	87	
9	Male	40	24	0	64	
10	Transgender: male to female	0	0	0	0	
11	Transgender: female to male	0	0	0	0	
	Ethnicity (adults and children)					
12	Non-Hispanic/Non-Latino	89	53	0	142	
13	Hispanic/Latino	4	5	0	9	
	Race (adults and children)					
14	White	7	14	0	21	
15	Black or African-American	76	35	0	111	
16	Asian	0	0	0	0	
17	American Indian or Alaska Native	0	0	0	0	
18	Native Hawaiian or Other Pacific Islander	0	0	0	0	
19	Multiple Races (also indicate races in rows 14-18)	10	9	0	19	

TOTAL HOMELESS COUNT continued							
		Emergency &	Transitional	Unsheltered	TOTAL		
		Seasonal	Housing				
	Households <u>without</u> Children (single adults, adult couples without children, adults with adult sons/daughters)						
	Number of Households	241	145	114	500		
	Total Number of People	243	145	114	502		
	# of People age 18-24	29	10	5	44		
23	# of People age 25 or older	214	135	109	458		
24	# of People who are Chronically Homeless (have a disability AND have been homeless for at least 1 year or have had 4 episodes in last 3 years)	24		47	71		
	Gender						
	Female	74	17	23	114		
	Male	169	128	91	388		
	Transgender: male to female	0	0	0	0		
-	Transgender: female to male	0	0	0	0		
-	Ethnicity						
-	Non-Hispanic/Non-Latino	242	143	112	497		
30	Hispanic/Latino	1	2	2	5		
	Race						
-	White	57	43	55	155		
_	Black or African-American	181	98	51	330		
	Asian	0	0	2	2		
\vdash	American Indian or Alaska Native	0	3	3	6		
—	Native Hawaiian or Other Pacific Islander	0	1	0	1		
	Multiple Races (also indicate races in rows 31-35)	5	0	3	8		
	seholds of <u>Only</u> Children (<u>all</u> members of household ar	e under 18: una	accompanied o	hildren, adoles	cent parents		
	their children, adolescent siblings, etc.)						
37	Number of Households	4	4	0	8		
	Total Number of Children age 17 or younger	4	6	0	10		
	Gender						
39	Female	0	3	0	3		
40	Male	4	3	0	7		
41	Transgender: male to female	0	0	0	0		
42	Transgender: female to male	0	0	0	0		
	Ethnicity						
43	Non-Hispanic/Non-Latino	4	6	0	10		
44	Hispanic/Latino	0	0	0	0		
	Race						
	White	0	3	0	3		
46	Black or African-American	4	3	0	7		
_	Asian	0	0	0	0		
\vdash	American Indian or Alaska Native	0	0	0	0		
49	Native Hawaiian or Other Pacific Islander	0	0	0	0		
50	Multiple Races (also indicate races in rows 45-49)	0	0	0	0		
TOT	ALS						
51	Total Homeless People (Rows 2+21+38)	340	209	114	663		
52	Total People Age 18 and Over (Rows 4+5+21)	267	178	114	559		
53	Total Chronically Homeless People (Rows 6+24)	28		47	75		

		Emergency & Seasonal	Transitional Housing	Unsheltered	TOTAL
UBI	POPULATIONS: How many <u>adults</u> are:				
54	Seriously Mentally III	48	25	17	90
55	Substance Use Disorder	10	28	67	105
56	Persons with HIV/AIDS	4	1	2	7
57	Victims of Domestic Violence (optional)	56	23	0	79
DISCHARGES: How many <u>adults</u> were discharged from the following places within 30 days of becoming homeless?					homeless?
58	Criminal Justice System (jails, prisons)	Not available	Not available	Not available	0
59	Behavioral Health (mental health/substance use)	Not available	Not available	Not available	0
60	Health Care System (hospitals)	Not available	Not available	Not available	0

VETERAN SUBPOPULATION COUNT:

Out of the total households, please list the following information for <u>households that included a veteran</u>.

		Emergency & Seasonal	Transitional Housing	Unsheltered	TOTAL	
Vete	Veteran Households with Adults <u>and</u> Children (adults and children who are together on the night of the count)					
61	Number of Households	0	0	0	0	
62	Total Number of People	0	0	0	0	
63	Total Number of Veterans	0	0	0	0	
	# of People in Chronically Homeless Families					
64	(head of household has a disability AND has been homeless for at least 1 year or has had 4 episodes in last 3 years)	0		0	0	
65	# of Households that are Chronically Homeless	0		0	0	
	Gender (veterans only)	_			_	
	Female	0	0	0	0	
67	Male	0	0	0	0	
68	Transgender: male to female	0	0	0	0	
	Transgender: female to male	0	0	0	0	
	Ethnicity (veterans only)					
70	Non-Hispanic/Non-Latino	0	0	0	0	
	Hispanic/Latino	0	0	0	0	
	Race (veterans only)					
72	White	0	0	0	0	
73	Black or African-American	0	0	0	0	
74	Asian	0	0	0	0	
75	American Indian or Alaska Native	0	0	0	0	
76	Native Hawaiian or Other Pacific Islander	0	0	0	0	
77	Multiple Races (also indicate races in rows 72-76)	0	0	0	0	
Vete	ran Households <u>without</u> Children (single adults, adult cou	ples without cl	hildren, adults	with adult son,	/daughters)	
78	Number of Households	28	44	9	81	
79	Total Number of People	28	44	9	81	
80	Total Number of Veterans	28	44	9	81	
	# of People who are Chronically Homeless (have a disability AND have been homeless for at least 1 year or have had 4 episodes in last 3 yrs)	3		0	3	
	Gender (veterans only)					
82	Female	2	0	0	2	
83	Male	26	44	9	79	
	Transgender: male to female	0	0	0	0	
	Transgender: female to male	0	0	0	0	
	Ethnicity (veterans only)					
86	Non-Hispanic/Non-Latino	28	44	9	81	
87	Hispanic/Latino	0	0	0	0	
	Race (veterans only)					
88	White	10	15	3	28	
89	Black or African-American	18	29	6	53	
90	Asian	0	0	0	0	
91	American Indian or Alaska Native	0	0	0	0	
92	Native Hawaiian or Other Pacific Islander	0	0	0	0	
93	Multiple Races (also indicate races in rows 88-92)	0	0	0	0	

YOUTH SUBPOPULATION COUNT:

Out of the total households, please list the following information for <u>households composed entirely of youth</u> (all people in the household are <u>age 24 or younger</u>).

		Emergency &	Transitional	Unsheltered	TOTAL
		Seasonal	Housing	Olisheiterea	IOIAL
94	Total Number of Households	34	19	5	58
95	Number of Parenting Youth Households	3	5	0	8
93	(parent/guardian age 24 or younger, with children present)	3	,	U	0
	Number of Unaccompanied Youth Households				
96	(one or more people age 24 or younger without their	31	14	5	50
	parent/guardian present)				
	Total Number of People	38	26	5	69
98	j	7	11	0	18
99	Number of Parenting Youth (=a parent 24 or younger)	3	5	0	8
100	Number of Parenting Youth age 17 or younger	0	0	0	0
101	Number of Parenting Youth age 18-24	3	5	0	8
102	Number of Children with Parenting Youth	4	6	0	10
102	(child 17 or younger with parent(s) 24 or younger)	4	U	U	10
103	Number of Unaccompanied Youth	21	15	-	Г1
103	(age 24 or younger without their parent/guardian present)	31	15	5	51
104	Number of Unaccompanied Children 17 or younger	4	5	0	9
105	Number of Unaccompanied Young Adults age 18-24	27	10	5	42
	Gender (parenting youth & unaccompanied youth only)				
106	Female	12	13	3	28
107	Male	22	7	2	31
108	Transgender: male to female	0	0	0	0
	Transgender: female to male	0	0	0	0
	Ethnicity (parenting youth & unaccompanied youth only)				
110	Non-Hispanic/Non-Latino	33	17	5	55
_	Hispanic/Latino	1	3	0	4
	Race (parenting youth & unaccompanied youth only)				
112	White	3	9	2	14
113	Black or African-American	13	8	3	24
_	Asian	0	0	0	0
	American Indian or Alaska Native	0	1	0	1
_	Native Hawaiian or Other Pacific Islander	0	0	0	0
	Multiple Races (also indicate races in rows 112-116)	18	2	0	20

CONTINUUM OF CARE: PERMANENT HOUSING COUNT

Rapid Re-Housing and Permanent Supportive Housing North Carolina Point-in-Time Count: January 28, 2015

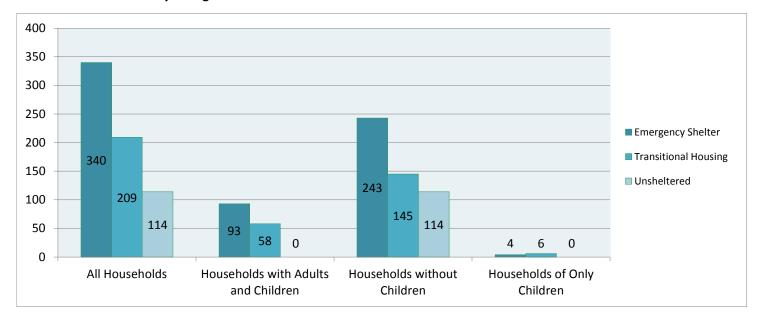
Households with Adults and Children (adults and children who are together on the night of the count) 1 Number of Households 2 67 2 Total Number of People 5 268 3 # of People age 17 or younger 2 1661 4 # of People age 18-24 1 1 19 5 # of People age 25 or older 2 88 # of People age 25 or older 2 88 # of People age 25 or older 3 19 6 (head of household has a disability AND has been homeless for at least 1 year or has had 4 episodes in last 3 years) # of Households that were Chronically Homeless at entry 6 (head of household has a disability AND has been homeless for at least 1 year or has had 4 episodes in last 3 years) Gender (adults and children) # Female 5 164 9 Male 0 0 104 10 Transgender: male to female 0 0 0 11 Transgender: female to male 10 0 0 11 Transgender: female to male 10 0 0 12 Number of Households 7 112 13 Total Number of People 3 2 30 0 0 9 16 People age 25 or older 4 of People 3 116 16 Of People age 25 or older 7 113 16 Of People age 25 or older 7 122 17 Of People age 25 or older 7 122 18 for People age 25 or older 7 113 17 of People age 25 or older 7 113 18 of People age 25 or older 7 113 18 of People age 25 or older 7 113 18 of People age 25 or older 7 113 18 of People age 25 or older 7 113 18 of People age 25 or older 7 113 19 Transgender: male to female 0 0 0 0 20 Transgender: male to female 0 0 0 0 21 Number of People age 18-24 0 0 9 22 Transgender: male to female 0 0 0 0 0 0 0 0 0 0 0 0 0 0 0 0 0 0 0		PERMANENT HOUSING COUNT of FORMERLY HOMELESS PEOPLE				
Number of Households			Rapid Re-Housing			
2 Total Number of People 5 268 3 # of People age 17 or younger 2 161 4 # of People age 18 24 1 19 5 # of People age 25 or older 2 88 # of People age 25 or older 2 88 # of People age 25 or older 2 88 # of People age 25 or older 2 88 # of People age 25 or older 2 88 # of People age 25 or older 2 88 # of People age 25 or older 2 88 # of People age 25 or older 2 88 # of People age 25 or older 2 88 # of People age 25 or older 3 9 9 9 9 9 9 9 9 9	Hous	Households with Adults <u>and</u> Children (adults and children who are together on the night of the count)				
3 # of People age 17 or younger	1	Number of Households	2	67		
3 # of People age 17 or younger	2	Total Number of People	5	268		
4	3	# of People age 17 or younger	2	161		
# of Persons in Chronically Homeless Families at entry			1	19		
# of Persons in Chronically Homeless Families at entry 6 (head of household has a disability AND has been homeless for at least 1 vear or has had 4 episodes in last 3 years) # of Households that were Chronically Homeless at entry 7 (head of household has a disability AND has been homeless for at least 1 vear or has had 4 episodes in last 3 years) Gender (adults and children) 8 Female 9 Male 0 104 10 Transgender: male to female 0 0 0 11 Transgender: female to male 0 0 0 Households without Children (single adults, adult couples without children, adults with adult sons/daughters) 12 Number of Households # of People age 18-24 13 Total Number of People 7 122 14 # of People age 25 or older 15 # of Persons who were Chronically Homeless at entry 16 (have a disability AND were homeless for at least 1 year or had 4 episodes in 3 years) Gender 17 Female 2 44 18 Male 5 78 19 Transgender: male to female 0 0 0 Households of Only Children (all members of household are under 18: unaccompanied children, adolescent parents and their children, adolescent siblings, etc.) 21 Number of Households 22 Total Number of Children age 17 or younger 0 0 0 0 23 Female 0 0 0 0 164 17 Female 0 0 0 0 18 18 Of People age 25 or older 19 Transgender: male to female 0 0 0 10 0 10 0 11 Transgender: female to male 0 0 0 10 0 11 Transgender: female to female 0 0 0 12 Total Number of Households 0 0 0 12 Total Number of Children age 17 or younger 0 0 0 24 Male 0 0 0 25 Transgender: female to female 0 0 0 26 Transgender: female to female 0 0 0 27 Total People (Rows 2+13+22) 12 3 90 28 Total People Age 18 and Over (Rows 4+5+13) 10 229		. •	2	88		
Total Number of People age 18-24 113 113 114 115 115 116 116 117 117 118	6	(head of household has a disability AND has been homeless for at least 1	0	18		
Section Sect		(head of household has a disability AND has been homeless for at least 1	0	7		
9 Male		Gender (adults and children)				
10 Transgender: male to female 0 0 0 0 11 Transgender: female to male 0 0 0 0 0 Households without Children (single adults, adult couples without children, adults with adult sons/daughters) 12 Number of Households 7 116 13 Total Number of People 7 122 14 # of People age 18-24 0 9 9 15 # of People age 25 or older 7 113 # of Persons who were Chronically Homeless at entry (have a disability AND were homeless for at least 1 year or had 4 episodes in 3 years) Gender 17 Female 2 44 18 Male 5 78 19 Transgender: male to female 0 0 0 20 Transgender: female to male 0 0 0 Households of Only Children (all members of household are under 18: unaccompanied children, adolescent parents and their children, adolescent siblings, etc.) 21 Number of Households 0 0 0 0 22 Total Number of Children age 17 or younger 0 0 0 0 23 Female 0 0 0 0 0 0 0 24 Male 0 0 0 0 0 0 0 0 0	8	Female	5	164		
Transgender: female to male	9	Male	0	104		
Households without Children (single adults, adult couples without children, adults with adult sons/daughters) 12 Number of Households 7 116 13 Total Number of People 7 122 14 # of People age 18-24 0 9 9 15 # of People age 25 or older 7 113 # of People age 25 or older 7 113 # of People age 25 or older 7 113 # of People age 25 or older 7 113 # of People age 25 or older 7 113 # of Persons who were Chronically Homeless at entry 16 (have a disability AND were homeless for at least 1 year or had 4 episodes in 3 years) Gender 17 Female 2 44 18 Male 5 78 19 Transgender: male to female 0 0 0 20 Transgender: female to male 0 0 0 Households of Only Children (all members of household are under 18: unaccompanied children, adolescent parents and their children, adolescent siblings, etc.) 21 Number of Households 0 0 0 Gender 0 0 0 22 Total Number of Children age 17 or younger 0 0 0 Gender 0 0 0 23 Female 0 0 0 24 Male 0 0 0 25 Transgender: male to female 0 0 0 26 Transgender: male to female 0 0 0 Totals 27 Total People (Rows 2+13+22) 28 Total People (Rows 2+13+22) 29 Total People Age 18 and Over (Rows 4+5+13) 10 229	10	Transgender: male to female	0	0		
12 Number of Households	11	Transgender: female to male	0	0		
13 Total Number of People 7 122 14 # of People age 18-24 0 9 15 # of People age 25 or older 7 113 # of Persons who were Chronically Homeless at entry 16 (have a disability AND were homeless for at least 1 year or had 4 episodes in 3 years) 0 36 Gender 2 44 18 Male 5 78 19 Transgender: male to female 0 0 0 20 Transgender: female to male 0 0 0 Households of Only Children (all members of household are under 18: unaccompanied children, adolescent parents and their children, adolescent siblings, etc.) 21 Number of Households 0 0 0 22 Total Number of Children age 17 or younger 0 0 0 23 Female 0 0 0 24 Male 0 0 0 25 Transgender: male to female 0 0 0 26 Transgender: male to female 0 0 0 27 Total People (Rows 2+13+22) 12 390 28 Total People Age 18 and Over (Rows 4+5+13) 10 229	Hous	seholds <u>without</u> Children (single adults, adult couples without childre	en, adults with adult so	ons/daughters)		
14 # of People age 18-24	12	Number of Households	7	116		
15 # of People age 25 or older	13	Total Number of People	7	122		
# of Persons who were Chronically Homeless at entry (have a disability AND were homeless for at least 1 year or had 4 episodes in 3 years) Gender 17 Female 2 44 18 Male 5 78 19 Transgender: male to female 0 0 0 20 Transgender: female to male 0 0 0 Households of Only Children (all members of household are under 18: unaccompanied children, adolescent parents and their children, adolescent siblings, etc.) 21 Number of Households 0 0 0 22 Total Number of Children age 17 or younger 0 0 Gender 23 Female 0 0 0 24 Male 0 0 0 25 Transgender: male to female 0 0 0 Totals 27 Total People (Rows 2+13+22) 12 390 28 Total People Age 18 and Over (Rows 4+5+13) 10 229	14	# of People age 18-24	0	9		
16 (have a disability AND were homeless for at least 1 year or had 4 episodes in 3 years) Gender	15	# of People age 25 or older	7	113		
17 Female 2 44 18 Male 5 78 19 Transgender: male to female 0 0 20 Transgender: female to male 0 0 Households of Only Children (all members of household are under 18: unaccompanied children, adolescent parents and their children, adolescent siblings, etc.) 21 Number of Households 0 0 22 Total Number of Children age 17 or younger 0 0 Gender 0 0 23 Female 0 0 24 Male 0 0 25 Transgender: male to female 0 0 26 Transgender: female to male 0 0 TOTALS 27 Total People (Rows 2+13+22) 12 390 28 Total People Age 18 and Over (Rows 4+5+13) 10 229		(have a disability AND were homeless for at least 1 year or had 4 episodes	0	36		
18 Male 5 78 19 Transgender: male to female 0 0 20 Transgender: female to male 0 0 Households of Only Children (all members of household are under 18: unaccompanied children, adolescent parents and their children, adolescent siblings, etc.) 21 Number of Households 0 0 22 Total Number of Children age 17 or younger 0 0 Gender 0 0 23 Female 0 0 24 Male 0 0 25 Transgender: male to female 0 0 26 Transgender: female to male 0 0 TOTALS 27 Total People (Rows 2+13+22) 12 390 28 Total People Age 18 and Over (Rows 4+5+13) 10 229		Gender				
19 Transgender: male to female 0 0 0 Transgender: female to male 0 0 0 Households of Only Children (all members of household are under 18: unaccompanied children, adolescent parents and their children, adolescent siblings, etc.) 21 Number of Households 0 0 0 22 Total Number of Children age 17 or younger 0 0 Gender 0 0 23 Female 0 0 0 24 Male 0 0 0 25 Transgender: male to female 0 0 0 Transgender: male to female 0 0 0 Totals Total People (Rows 2+13+22) 12 390 28 Total People Age 18 and Over (Rows 4+5+13) 10 229	17	Female	2	44		
Transgender: female to male 0 0 Households of Only Children (all members of household are under 18: unaccompanied children, adolescent parents and their children, adolescent siblings, etc.) 21 Number of Households 0 0 22 Total Number of Children age 17 or younger 0 0 Gender 23 Female 0 0 0 24 Male 0 0 0 25 Transgender: male to female 0 0 Transgender: female to male 0 0 Totals 27 Total People (Rows 2+13+22) 12 390 28 Total People Age 18 and Over (Rows 4+5+13) 10 229	18	Male	5	78		
Households of Only Children (all members of household are under 18: unaccompanied children, adolescent parents and their children, adolescent siblings, etc.) 21 Number of Households 22 Total Number of Children age 17 or younger Gender 23 Female 0 0 24 Male 0 0 25 Transgender: male to female 0 0 0 0 TOTALS 27 Total People (Rows 2+13+22) 28 Total People Age 18 and Over (Rows 4+5+13) 10 229	19	Transgender: male to female	0	0		
and their children, adolescent siblings, etc.) 21 Number of Households 0 0 22 Total Number of Children age 17 or younger 0 0 Gender 0 0 23 Female 0 0 24 Male 0 0 25 Transgender: male to female 0 0 26 Transgender: female to male 0 0 TOTALS 27 Total People (Rows 2+13+22) 12 390 28 Total People Age 18 and Over (Rows 4+5+13) 10 229	20	Transgender: female to male	0	0		
22 Total Number of Children age 17 or younger 0 0 Gender 0 0 23 Female 0 0 24 Male 0 0 25 Transgender: male to female 0 0 26 Transgender: female to male 0 0 TOTALS 27 Total People (Rows 2+13+22) 12 390 28 Total People Age 18 and Over (Rows 4+5+13) 10 229			accompanied children,	, adolescent parents		
Gender 0 0 23 Female 0 0 24 Male 0 0 25 Transgender: male to female 0 0 26 Transgender: female to male 0 0 TOTALS 27 Total People (Rows 2+13+22) 12 390 28 Total People Age 18 and Over (Rows 4+5+13) 10 229	21	Number of Households	0	0		
23 Female 0 0 24 Male 0 0 25 Transgender: male to female 0 0 26 Transgender: female to male 0 0 TOTALS 27 Total People (Rows 2+13+22) 12 390 28 Total People Age 18 and Over (Rows 4+5+13) 10 229	22	Total Number of Children age 17 or younger	0	0		
24 Male 0 0 25 Transgender: male to female 0 0 26 Transgender: female to male 0 0 TOTALS 27 Total People (Rows 2+13+22) 12 390 28 Total People Age 18 and Over (Rows 4+5+13) 10 229		Gender				
25 Transgender: male to female 0 0 26 Transgender: female to male 0 0 TOTALS 27 Total People (Rows 2+13+22) 12 390 28 Total People Age 18 and Over (Rows 4+5+13) 10 229	23	Female	0	0		
26 Transgender: female to male 0 0 TOTALS 27 Total People (Rows 2+13+22) 12 390 28 Total People Age 18 and Over (Rows 4+5+13) 10 229	24	Male	0	0		
27 Total People (Rows 2+13+22) 12 390 28 Total People Age 18 and Over (Rows 4+5+13) 10 229	25	Transgender: male to female	0	0		
27 Total People (Rows 2+13+22) 12 390 28 Total People Age 18 and Over (Rows 4+5+13) 10 229	26	Transgender: female to male	0	0		
28 Total People Age 18 and Over (Rows 4+5+13) 10 229	TOT	ALS				
28 Total People Age 18 and Over (Rows 4+5+13) 10 229	27	Total People (Rows 2+13+22)	12	390		
			10	229		
			0	54		

Subp	opulations: How many <u>adults</u> are:					
30	Seriously Mentally III	0	87			
31	Substance Use Disorder	0	60			
32	Persons with HIV/AIDS	0	30			
33	Victims of Domestic Violence (optional)	0	26			
34	Veterans	0	23			
How	How many <u>adults</u> were discharged from the following systems within 30 days of becoming homeless?					
35	Criminal Justice System (jails, prisons)	Not available	Not available			
36	Behavioral Health System (mental health/substance use)	Not available	Not available			
37	Health Care System (hospitals)	Not available	Not available			

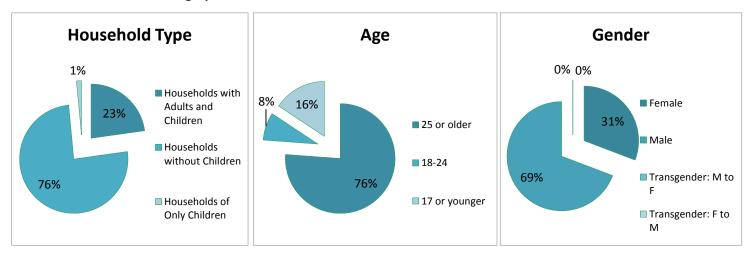
SUMMARY OF HOM	ELESS COUNT				
	Percentage of				
	Number of people	homeless population			
Total homeless people	663	100%			
People in emergency shelter	340	51%			
People in transitional housing	209	32%			
People who were unsheltered	114	17%			
AGE & HOUSEHOLD TYPE					
Adults in families with children	57	9%			
Children in families	94	14%			
Adults in households without children	502	76%			
Children in households without adults	10	2%			
YOUTH (under age 25)					
Total people in youth households	69	10%			
People in parenting youth households	18	3%			
Unaccompanied youth	51	8%			
VETERANS					
Total people in veteran households	81	12%			
Total veterans	81	12%			
Veterans in families with children	0	0%			
Veterans in households without children	81	12%			
CHRONICALLY HOMELESS PEOPLE					
Total chronically homeless people	75	11%			
Chronically homeless people in families with children	4	1%			
Chronically homeless adults without children	71	11%			
SUBPOPULATIONS					
Adults with a serious mental illness	90	14%			
Adults with a substance use disorder	105	16%			
Adults with HIV/AIDS	7	1%			
Adults who are victims of domestic violence	79	12%			

2015 Point-in-Time Count Data: Guilford Continuum of Care

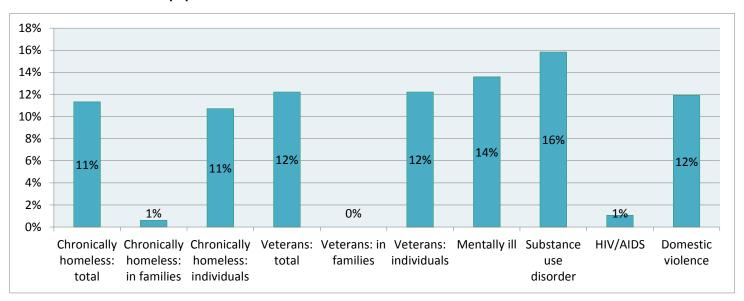
2015 Homeless Count by Living Situation



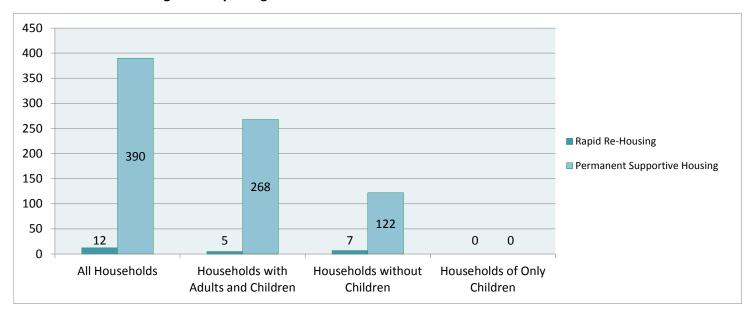
2015 Homeless Count Demographics



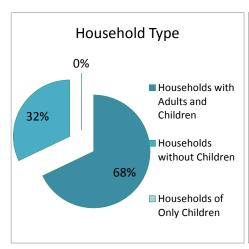
2015 Homeless Count Subpopulations

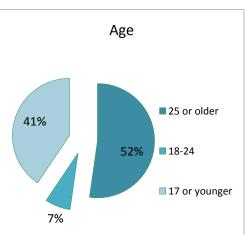


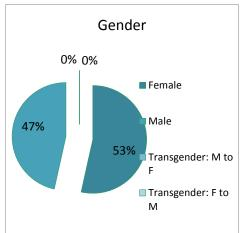
2015 Permanent Housing Count by Living Situation



2015 Permanent Housing Count Demographics







2015 Permanent Housing Count Subpopulations

