CONTINUUM OF CARE: HOMELESS COUNT

Emergency Shelters, Transitional Housing, and Unsheltered Count North Carolina Point-in-Time Count: January 28, 2015

CoC INFORMATION			
Continuum of Care: Winston-Salem/Forsyth County CoC (NC-500)			
Counties covered in this report: Forsyth County			
Date of Count:	28-Jan-15		
Contact Person:	Tim West		
Phone:	336-734-1305		
Email: timw@cityofws.org			

	TOTAL HOMELESS COUNT (all people)					
		Emergency & Seasonal	Transitional Housing	Unsheltered	TOTAL	
Hous	seholds with Adults <u>and</u> Children (adults and children v	who are togeth	er on the night	of the count)		
1 Number of Households 44 8 0 5						
2	Total Number of People	124	29	0	153	
3	# of People age 17 or younger	76	18	0	94	
4	# of People age 18-24	11	0	0	11	
5	# of People age 25 or older	37	11	0	48	
6	# of People in Chronically Homeless Families (head of household has a disability AND has been homeless for at least 1 year or has had 4 episodes in last 3 years)	7		0	7	
7	# of Households that are Chronically Homeless	3		0	3	
	Gender (adults and children)					
8	Female	83	17	0	100	
9	Male	41	12	0	53	
10	Transgender: male to female	0	0	0	0	
11	Transgender: female to male	0	0	0	0	
	Ethnicity (adults and children)					
12	Non-Hispanic/Non-Latino	118	29	0	147	
13	Hispanic/Latino	6	0	0	6	
	Race (adults and children)					
14	White	25	16	0	41	
15	Black or African-American	97	13	0	110	
	Asian	0	0	0	0	
17	American Indian or Alaska Native	0	0	0	0	
18	Native Hawaiian or Other Pacific Islander	0	0	0	0	
19	Multiple Races (also indicate races in rows 14-18)	2	0	0	2	

	TOTAL HOMELESS COUNT continued						
		Emergency &		Unsheltered	TOTAL		
		Seasonal	Housing				
	Households <u>without</u> Children (single adults, adult couples without children, adults with adult sons/daughters)						
	Number of Households	330	64	22	416		
	Total Number of People	332	64	22	418		
	# of People age 18-24	26	2	2	30		
23	# of People age 25 or older	306	62	20	388		
24	# of People who are Chronically Homeless (have a disability AND have been homeless for at least 1 year or have had 4 episodes in last 3 years)	83		8	91		
	Gender						
_	Female	81	13	3	97		
26	Male	251	51	19	321		
27	Transgender: male to female	0	0	0	0		
28	Transgender: female to male	0	0	0	0		
	Ethnicity						
29	Non-Hispanic/Non-Latino	326	62	22	410		
30	Hispanic/Latino	6	2	0	8		
	Race						
31	White	135	28	10	173		
32	Black or African-American	192	36	12	240		
33	Asian	1	0	0	1		
34	American Indian or Alaska Native	0	0	0	0		
35	Native Hawaiian or Other Pacific Islander	0	0	0	0		
36	Multiple Races (also indicate races in rows 31-35)	4	0	0	4		
Hous	seholds of <u>Only</u> Children (<u>all</u> members of household ar	e under 18: una	accompanied c	hildren, adoles	cent parents		
	their children, adolescent siblings, etc.)						
37	Number of Households	0	0	0	0		
	Total Number of Children age 17 or younger	0	0	0	0		
	Gender						
39	Female	0	0	0	0		
40	Male	0	0	0	0		
41	Transgender: male to female	0	0	0	0		
42	Transgender: female to male	0	0	0	0		
	Ethnicity						
43	Non-Hispanic/Non-Latino	0	0	0	0		
44	Hispanic/Latino	0	0	0	0		
	Race						
	White	0	0	0	0		
46	Black or African-American	0	0	0	0		
	Asian	0	0	0	0		
	American Indian or Alaska Native	0	0	0	0		
49	Native Hawaiian or Other Pacific Islander	0	0	0	0		
	Multiple Races (also indicate races in rows 45-49)	0	0	0	0		
TOT	ALS						
51	Total Homeless People (Rows 2+21+38)	456	93	22	571		
52	Total People Age 18 and Over (Rows 4+5+21)	380	75	22	477		
53	Total Chronically Homeless People (Rows 6+24)	90		8	98		

HOMELESS SUBPOPULATION COUNT (adults only)						
		Emergency & Seasonal	Transitional Housing	Unsheltered	TOTAL	
SUBI	POPULATIONS: How many <u>adults</u> are:					
54	Seriously Mentally III	102	18	4	124	
55	Substance Use Disorder	73	24	8	105	
56	Persons with HIV/AIDS	5	4	0	9	
57	Victims of Domestic Violence (optional)	56	4	0	60	
DISC	DISCHARGES: How many <u>adults</u> were discharged from the following places within 30 days of becoming homeless?					
58	Criminal Justice System (jails, prisons)	11	1	1	13	
59	Behavioral Health (mental health/substance use)	5	0	0	5	
60	Health Care System (hospitals)	12	0	2	14	

VETERAN SUBPOPULATION COUNT:

Out of the total households, please list the following information for <u>households that included a veteran</u>.

		Emergency & Seasonal	Transitional Housing	Unsheltered	TOTAL		
Vete	Veteran Households with Adults <u>and</u> Children (adults and children who are together on the night of the count)						
61	Number of Households	2	0	0	2		
62	Total Number of People	8	0	0	8		
63	Total Number of Veterans	2	0	0	2		
	# of People in Chronically Homeless Families						
64	(head of household has a disability AND has been homeless for at least 1 year or has had 4 episodes in last 3 years)	0		0	0		
65	# of Households that are Chronically Homeless	0		0	0		
	Gender (veterans only)						
66	Female	2	0	0	2		
67	Male	0	0	0	0		
68	Transgender: male to female	0	0	0	0		
69	Transgender: female to male	0	0	0	0		
	Ethnicity (veterans only)						
70	Non-Hispanic/Non-Latino	2	0	0	2		
71	Hispanic/Latino	0	0	0	0		
	Race (veterans only)						
72	White	1	0	0	1		
73	Black or African-American	1	0	0	1		
74	Asian	0	0	0	0		
75	American Indian or Alaska Native	0	0	0	0		
	Native Hawaiian or Other Pacific Islander	0	0	0	0		
	Multiple Races (also indicate races in rows 72-76)	0	0	0	0		
	ran Households <u>without</u> Children (single adults, adult cou	ples without cl	nildren, adults	with adult son,	daughters)		
	Number of Households	28	28	2	58		
	Total Number of People	28	28	2	58		
	Total Number of Veterans	28	28	2	58		
	# of People who are Chronically Homeless (have a disability AND have been homeless for at least 1 year or have had 4 episodes in last 3 yrs)	6		1	7		
	Gender (veterans only)						
82	Female	2	0	0	2		
83	Male	26	28	2	56		
84	Transgender: male to female	0	0	0	0		
85	Transgender: female to male	0	0	0	0		
	Ethnicity (veterans only)						
	Non-Hispanic/Non-Latino	28	28	2	58		
87	Hispanic/Latino	0	0	0	0		
	Race (veterans only)						
	White	9	12	2	23		
	Black or African-American	19	16	0	35		
	Asian	0	0	0	0		
-	American Indian or Alaska Native	0	0	0	0		
	Native Hawaiian or Other Pacific Islander	0	0	0	0		
93	Multiple Races (also indicate races in rows 88-92)	0	0	0	0		

YOUTH SUBPOPULATION COUNT:

Out of the total households, please list the following information for <u>households composed entirely of youth</u> (all people in the household are <u>age 24 or younger</u>).

		Emergency &	Transitional	Unsheltered	TOTAL
		Seasonal	Housing	Offstiertered	IOIAL
94	Total Number of Households	35	2	2	39
95	Number of Parenting Youth Households	9	0	0	9
	(parent/guardian age 24 or younger, with children present)	9	O	U	9
	Number of Unaccompanied Youth Households				
96	(e e beeking also = 1 e. / e a Ber	26	2	2	30
	parent/guardian present)				
	Total Number of People	50	2	2	54
98	Number of People in Parenting Youth Households	24	0	0	24
99	Number of Parenting Youth (=a parent 24 or younger)	9	0	0	9
100	Number of Parenting Youth age 17 or younger	0	0	0	0
101	Number of Parenting Youth age 18-24	9	0	0	9
102	Number of Children with Parenting Youth	15	0	0	15
	(child 17 or younger with parent(s) 24 or younger)	10			
103	Number of Unaccompanied Youth	26	2	2	30
	(age 24 or younger without their parent/guardian present)	20			30
104	Number of Unaccompanied Children 17 or younger	0	0	0	0
105	Number of Unaccompanied Young Adults age 18-24	26	2	2	30
	Gender (parenting youth & unaccompanied youth only)				
106	Female	17	1	0	18
107	Male	18	1	2	21
108	Transgender: male to female	0	0	0	0
109	Transgender: female to male	0	0	0	0
	Ethnicity (parenting youth & unaccompanied youth only)				
110	Non-Hispanic/Non-Latino	33	2	2	37
111	Hispanic/Latino	2	0	0	2
	Race (parenting youth & unaccompanied youth only)				
112	White	13	1	0	14
113	Black or African-American	21	1	2	24
114	Asian	0	0	0	0
115	American Indian or Alaska Native	0	0	0	0
116	Native Hawaiian or Other Pacific Islander	0	0	0	0
117	Multiple Races (also indicate races in rows 112-116)	1	0	0	1

CONTINUUM OF CARE: PERMANENT HOUSING COUNT

Rapid Re-Housing and Permanent Supportive Housing North Carolina Point-in-Time Count: January 28, 2015

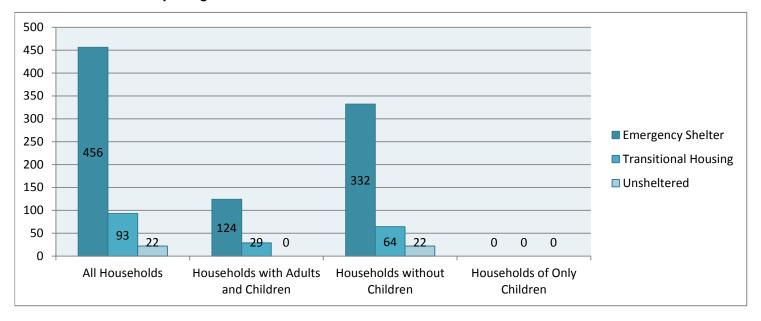
	PERMANENT HOUSING COUNT of FORMERLY HOMELESS PEOPLE					
		Rapid Re-Housing	Permanent Supportive Housing			
Hous	Households with Adults <u>and</u> Children (adults and children who are together on the night of the count)					
1	Number of Households	17	57			
2	Total Number of People	43	198			
3	# of People age 17 or younger	23	119			
4	# of People age 18-24	5	12			
5	# of People age 25 or older	15	67			
	# of Persons in Chronically Homeless Families at entry (head of household has a disability AND has been homeless for at least 1 year or has had 4 episodes in last 3 years)	0	84			
7	# of Households that were Chronically Homeless at entry (head of household has a disability AND has been homeless for at least 1 year or has had 4 episodes in last 3 years)	0	24			
	Gender (adults and children)					
	Female	30	129			
-	Male	13	69			
	Transgender: male to female	0	0			
11	Transgender: female to male	0	0			
Hous	eholds <u>without</u> Children (single adults, adult couples without childre	en, adults with adult so	ons/daughters)			
12	Number of Households	58	189			
13	Total Number of People	60	232			
14	# of People age 18-24	3	4			
15	# of People age 25 or older	57	228			
16	# of Persons who were Chronically Homeless at entry (have a disability AND were homeless for at least 1 year or had 4 episodes in 3 years)	15	110			
	Gender					
17	Female	15	88			
18	Male	45	144			
19	Transgender: male to female	0	0			
20	Transgender: female to male	0	0			
	eholds of <u>Only</u> Children (<u>all</u> members of household are under 18: un heir children, adolescent siblings, etc.)	naccompanied children	, adolescent parents			
21	Number of Households	0	0			
22	Total Number of Children age 17 or younger	0	0			
	Gender					
23	Female	0	0			
24	Male	0	0			
25	Transgender: male to female	0	0			
26	Transgender: female to male	0	0			
TOTA	ALS					
27	Total People (Rows 2+13+22)	103	430			
	Total People Age 18 and Over (Rows 4+5+13)	80	311			
	Total Formerly Chronically Homeless Persons (Rows 6+16)	15	194			

Subp	Subpopulations: How many <u>adults</u> are:					
30	Seriously Mentally III	32	110			
31	Substance Use Disorder	18	83			
32	Persons with HIV/AIDS	0	21			
33	Victims of Domestic Violence (optional)	6	9			
34	Veterans	13	98			
How	many $\underline{\text{adults}}$ were discharged from the following systems within 30 $$	days of becoming hom	eless?			
35	Criminal Justice System (jails, prisons)	1	1			
36	Behavioral Health System (mental health/substance use)	0	0			
37	Health Care System (hospitals)	0	0			

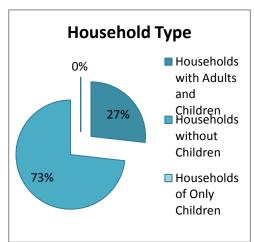
SUMMARY OF HOMELESS COUNT				
	Number of people	Percentage of total homeless population		
Total homeless people	571	100%		
People in emergency shelter	456	80%		
People in transitional housing	93	16%		
People who were unsheltered	22	4%		
AGE & HOUSEHOLD TYPE				
Adults in families with children	59	10%		
Children in families	94	16%		
Adults in households without children	418	73%		
Children in households without adults	0	0%		
YOUTH (under age 25)				
Total people in youth households	54	9%		
People in parenting youth households	24	4%		
Unaccompanied youth	30	5%		
VETERANS				
Total people in veteran households	66	12%		
Total veterans	60	11%		
Veterans in families with children	2	0%		
Veterans in households without children	58	10%		
CHRONICALLY HOMELESS PEOPLE				
Total chronically homeless people	98	17%		
Chronically homeless people in families with children	7	1%		
Chronically homeless adults without children	91	16%		
SUBPOPULATIONS				
Adults with a serious mental illness	124	22%		
Adults with a substance use disorder	105	18%		
Adults with HIV/AIDS	9	2%		
Adults who are victims of domestic violence	60	11%		

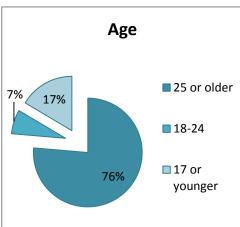
2015 Point-in-Time Count Data: Winston-Salem/Forsyth County Continuum of Care

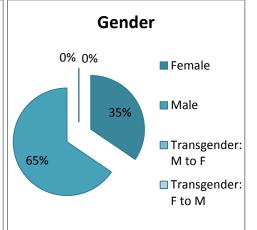
2015 Homeless Count by Living Situation



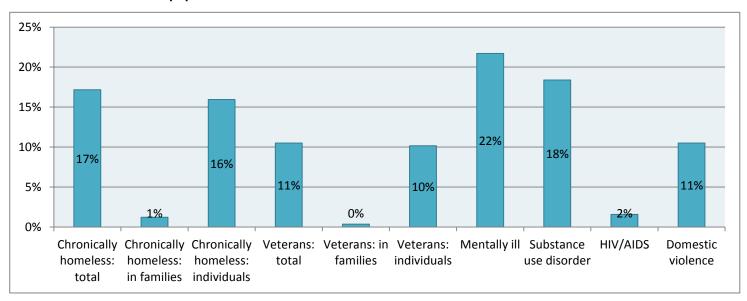
2015 Homeless Count Demographics



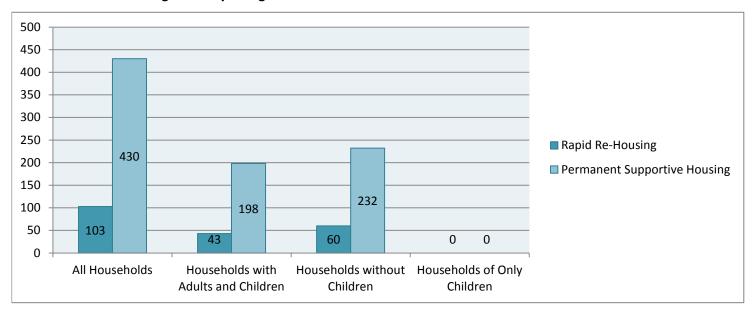




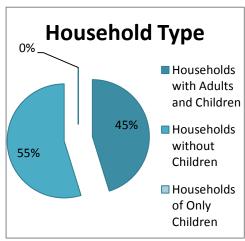
2015 Homeless Count Subpopulations

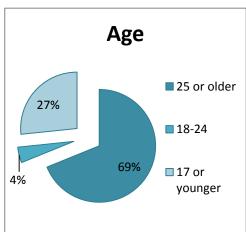


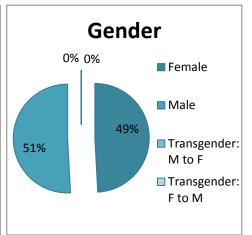
2015 Permanent Housing Count by Living Situation



2015 Permanent Housing Count Demographics







2015 Permanent Housing Count Subpopulations

