## CONTINUUM OF CARE: HOMELESS COUNT Emergency Shelters, Transitional Housing, and Unsheltered Count North Carolina Point-in-Time Count: January 28, 2015

CoC INFORMATION			
Continuum of Care: Northwest CoC (NC-516)			
	Alleghany, Ashe, Avery, Mitchell, Watauga, Wilkes, &		
Counties covered in this report:	Yancey		
Date of Count:	1/28/2015		
Contact Person:	Lori Watts, Vice Chair NWCoC, Smoky Housing Spec.		
Phone:	828-265-5315 x 4409		
Email:	Lorelei.Watts@smokymountaincenter.com		

	TOTAL HOMELESS COUNT (all people)				
		Emergency & Seasonal	Transitional Housing	Unsheltered	TOTAL
Hous	seholds with Adults <u>and</u> Children (adults and children v	who are togeth	er on the night	t of the count)	
1	Number of Households	11	4	138	153
2	Total Number of People	31	15	492	538
3	# of People age 17 or younger	17	9	304	330
4	# of People age 18-24	3	0	53	56
5	# of People age 25 or older	11	6	135	152
6	# of People in Chronically Homeless Families (head of household has a disability AND has been homeless for at least 1 year or has had 4 episodes in last 3 years)	0		0	0
7	# of Households that are Chronically Homeless	0		0	0
	Gender (adults and children)				
8	Female	25	9	271	305
9	Male	6	6	221	233
10	Transgender: male to female	0	0	0	0
11	Transgender: female to male	0	0	0	0
	Ethnicity (adults and children)				
12	Non-Hispanic/Non-Latino	31	15	416	462
-	Hispanic/Latino	0	0	76	76
-	Race (adults and children)				
	White	21	15	468	504
	Black or African-American	6	0	24	30
	Asian	4	0	0	4
	American Indian or Alaska Native	0	0	0	0
18	Native Hawaiian or Other Pacific Islander	0	0	0	0
19	Multiple Races (also indicate races in rows 14-18)	0	0	0	0

	TOTAL HOMELESS COUNT continued				
		Emergency & Seasonal	Transitional Housing	Unsheltered	TOTAL
Hous	seholds <u>without</u> Children (single adults, adult couples	without childre	n, adults with	adult sons/dau	ghters)
20	Number of Households	56	12	119	187
21	Total Number of People	58	12	147	217
22	# of People age 18-24	5	0	44	49
23	# of People age 25 or older	53	12	103	168
	# of People who are Chronically Homeless (have a disability AND have been homeless for at least 1 year or have had 4 episodes in last 3 years)	5		20	25
- 25	Gender Female	10	2	70	04
		19	3	72	94
	Male	38	9	75	122
	Transgender: male to female	0	0	0	0
28	Transgender: female to male Ethnicity	1	0	0	1
29	Non-Hispanic/Non-Latino	57	12	128	197
	Hispanic/Latino	1	0	120	20
	Race	-	<u> </u>	15	20
31	White	55	12	141	208
	Black or African-American	3	0	6	9
	Asian	0	0	0	0
	American Indian or Alaska Native	0	0	0	0
	Native Hawaiian or Other Pacific Islander	0	0	0	0
	Multiple Races (also indicate races in rows 31-35)	0	0	0	0
Hous	seholds of <u>Only</u> Children ( <u>all</u> members of household ar their children, adolescent siblings, etc.)		-	÷	•
	Number of Households	0	0	0	0
	Total Number of Children age 17 or younger	0	0	0	0
	Gender				
39	Female	0	0	0	0
40	Male	0	0	0	0
41	Transgender: male to female	0	0	0	0
42	Transgender: female to male	0	0	0	0
	Ethnicity				
43	Non-Hispanic/Non-Latino	0	0	0	0
44	Hispanic/Latino	0	0	0	0
	Race				
45	White	0	0	0	0
46	Black or African-American	0	0	0	0
47	Asian	0	0	0	0
48	American Indian or Alaska Native	0	0	0	0
49	Native Hawaiian or Other Pacific Islander	0	0	0	0
	Multiple Races (also indicate races in rows 45-49)	0	0	0	0
тот					
	Total Homeless People (Rows 2+21+38)	89	27	639	755
52	Total People Age 18 and Over (Rows 4+5+21)	72	18	335	425
53	Total Chronically Homeless People (Rows 6+24)	5		20	25

	HOMELESS SUBPOPULATION COUNT (adults only)				
		Emergency & Seasonal	Transitional Housing	Unsheltered	TOTAL
SUBP	OPULATIONS: How many <u>adults</u> are:				
54	Seriously Mentally III	33	7	156	196
55	Substance Use Disorder	39	12	179	230
56	Persons with HIV/AIDS	0	0	0	0
57	Victims of Domestic Violence (optional)	25	5	57	87
DISC	HARGES: How many <u>adults</u> were discharged from the t	following place	s within 30 day	ys of becoming	homeless?
58	Criminal Justice System (jails, prisons)	9	1	9	19
59	Behavioral Health (mental health/substance use)	4	0	1	5
60	Health Care System (hospitals)	3	0	0	3

0	VETERAN SUBPOPULATION COUNT: Out of the total households, please list the following information for <u>households that included a veteran</u> .					
		Emergency & Seasonal		Unsheltered	TOTAL	
Veteran Households with Adults and Children (adults and children who are together on the night of the count)						
61	Number of Households	0	1	0	1	
62	Total Number of People	0	4	0	4	
63	Total Number of Veterans	0	1	0	1	
	# of People in Chronically Homeless Families					
64	(head of household has a disability <b>AND</b> has been homeless for at least 1 year or has had 4 episodes in last 3 years)	0		0	0	
65	# of Households that are Chronically Homeless	0		0	0	
	Gender (veterans only)					
66	Female	0	1	0	1	
67	Male	0	0	0	0	
68	Transgender: male to female	0	0	0	0	
69	Transgender: female to male	0	0	0	0	
	Ethnicity (veterans only)					
70	Non-Hispanic/Non-Latino	0	1	0	1	
71	Hispanic/Latino	0	0	0	0	
	Race (veterans only)					
72	White	0	1	0	1	
73	Black or African-American	0	0	0	0	
74	Asian	0	0	0	0	
75	American Indian or Alaska Native	0	0	0	0	
76	Native Hawaiian or Other Pacific Islander	0	0	0	0	
77	Multiple Races (also indicate races in rows 72-76)	0	0	0	0	
Vete	ran Households <u>without</u> Children (single adults, adult cou	ples without cl	nildren, adults	with adult son/	daughters)	
78	Number of Households	2	0	8	10	
79	Total Number of People	2	0	9	11	
80	Total Number of Veterans	2	0	9	11	
81	# of People who are Chronically Homeless (have a disability <b>AND</b> have been homeless for at least 1 year or have had 4 episodes in last 3 yrs)	2		3	5	
	Gender (veterans only)					
	Female	0	0	2	2	
	Male	2	0	7	9	
	Transgender: male to female	0	0	0	0	
85	Transgender: female to male	0	0	0	0	
	Ethnicity (veterans only)					
	Non-Hispanic/Non-Latino	2	0	9	11	
87	Hispanic/Latino	0	0	0	0	
_	Race (veterans only)					
	White	2	0	9	11	
	Black or African-American	0	0	0	0	
	Asian	0	0	0	0	
	American Indian or Alaska Native	0	0	0	0	
	Native Hawaiian or Other Pacific Islander	0	0	0	0	
93	Multiple Races (also indicate races in rows 88-92)	0	0	0	0	

	YOUTH SUBPOPULATION COUNT:				
Out	Out of the total households, please list the following information for households composed entirely of youth (all				
	people in the household ar	e <u>age 24 or yo</u>	<u>unger</u> ).		
		Emergency & Seasonal	Transitional Housing	Unsheltered	TOTAL
94	Total Number of Households	7	0	41	48
95	Number of Parenting Youth Households	2	0	24	20
95	(parent/guardian age 24 or younger, with children present)	2	0	24	26
96	Number of Unaccompanied Youth Households (one or more people age 24 or younger without their	5	0	17	22
	parent/guardian present)				
97	Total Number of People	10	0	69	79
98	Number of People in Parenting Youth Households	5	0	51	56
99	Number of Parenting Youth (=a parent 24 or younger)	2	0	24	26
100	Number of Parenting Youth age 17 or younger	0	0	0	0
101	Number of Parenting Youth age 18-24	2	0	24	26
102	Number of Children with Parenting Youth (child 17 or younger with parent(s) 24 or younger)	3	0	27	30
103	Number of Unaccompanied Youth (age 24 or younger without their parent/guardian present)	5	0	18	23
104	Number of Unaccompanied Children 17 or younger	0	0	0	0
105	Number of Unaccompanied Young Adults age 18-24	5	0	18	23
	Gender (parenting youth & unaccompanied youth only)				
106	Female	2	0	27	29
	Male	4	0	15	19
	Transgender: male to female	0	0	0	0
	Transgender: female to male	1	0	0	1
	Ethnicity (parenting youth & unaccompanied youth only)				
110	Non-Hispanic/Non-Latino	6	0	42	48
	Hispanic/Latino	1	0	0	1
	Race (parenting youth & unaccompanied youth only)				
112	White	7	0	42	49
113	Black or African-American	0	0	0	0
114	Asian	0	0	0	0
	American Indian or Alaska Native	0	0	0	0
116	Native Hawaiian or Other Pacific Islander	0	0	0	0
117	Multiple Races (also indicate races in rows 112-116)	0	0	0	0
		-			

### CONTINUUM OF CARE: PERMANENT HOUSING COUNT

# Rapid Re-Housing and Permanent Supportive Housing

North Carolina Point-in-Time Count: January 28, 2015

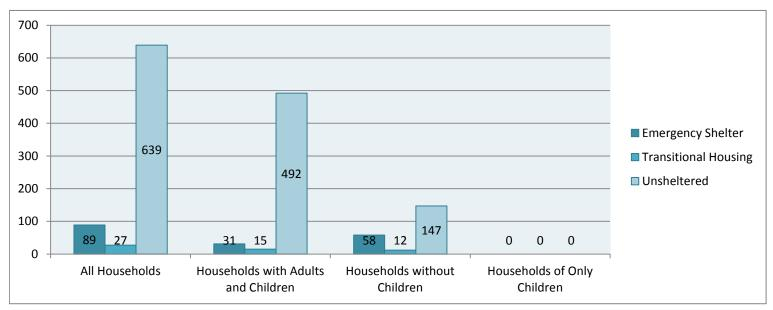
	PERMANENT HOUSING COUNT of FORMERLY	HOMELESS PEOPLE	
		Rapid Re-Housing	Permanent Supportive Housing
Househ	olds with Adults <u>and</u> Children (adults and children who are togeth	ner on the night of the	count)
1 Nu	umber of Households	1	4
2 To	tal Number of People	2	11
3 # c	of People age 17 or younger	1	7
4 # c	of People age 18-24	1	0
5 # c	of People age 25 or older	0	4
6 (he	of Persons in Chronically Homeless Families at entry ead of household has a disability <b>AND</b> has been homeless for at least 1 ar or has had 4 episodes in last 3 years)	0	0
7 (he yea	of Households that were Chronically Homeless at entry ead of household has a disability <b>AND</b> has been homeless for at least 1 ar or has had 4 episodes in last 3 years)	0	0
	ender (adults and children)		
-	male	1	5
9 Ma	ale	1	6
10 Tra	ansgender: male to female	0	0
11 Tra	ansgender: female to male	0	0
Househ	olds <u>without</u> Children (single adults, adult couples without childre	en, adults with adult so	ons/daughters)
12 Nu	umber of Households	1	26
13 To	tal Number of People	1	28
14 # c	of People age 18-24	1	1
15 # c	of People age 25 or older	0	27
16 (ha	of Persons who were Chronically Homeless at entry ave a disability AND were homeless for at least 1 year or had 4 episodes 3 years)	0	3
	ender		
17 Fei	male	0	9
18 Ma	ale	1	19
19 Tra	ansgender: male to female	0	0
	ansgender: female to male	0	0
and the	olds of <u>Only</u> Children ( <u>all</u> members of household are under 18: un ir children, adolescent siblings, etc.)	accompanied children	, adolescent parents
	umber of Households	0	0
	tal Number of Children age 17 or younger	0	0
	ender		
23 Fe		0	0
24 Ma		0	0
25 Tra	ansgender: male to female	0	0
26 Tra	ansgender: female to male	0	0
TOTALS			
27 To	tal People (Rows 2+13+22)	3	39
28 To	tal People Age 18 and Over (Rows 4+5+13)	2	32
	tal Formerly Chronically Homeless Persons (Rows 6+16)	0	3

Subpopulations: How many <u>adults</u> are:				
30	Seriously Mentally III	0	29	
31	Substance Use Disorder	0	19	
32	Persons with HIV/AIDS	0	0	
33	Victims of Domestic Violence (optional)	1	5	
34	Veterans	0	0	
How	many $\underline{adults}$ were discharged from the following systems within 30	days of becoming hom	eless?	
35	Criminal Justice System (jails, prisons)	0	1	
36	Behavioral Health System (mental health/substance use)	0	0	
37	Health Care System (hospitals)	0	0	

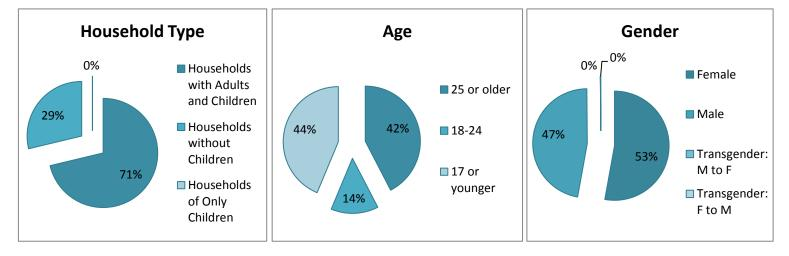
SUMMARY OF HOMELESS COUNT			
	Number of people	Percentage of total homeless population	
Total homeless people	755	100%	
People in emergency shelter	89	12%	
People in transitional housing	27	4%	
People who were unsheltered	639	85%	
AGE & HOUSEHOLD TYPE	•		
Adults in families with children	208	28%	
Children in families	330	44%	
Adults in households without children	217	29%	
Children in households without adults	0	0%	
YOUTH (under age 25)			
Total people in youth households	79	10%	
People in parenting youth households	56	7%	
Unaccompanied youth	23	3%	
VETERANS			
Total people in veteran households	15	2%	
Total veterans	12	2%	
Veterans in families with children	1	0%	
Veterans in households without children	11	1%	
CHRONICALLY HOMELESS PEOPLE			
Total chronically homeless people	25	3%	
Chronically homeless people in families with children	0	0%	
Chronically homeless adults without children	25	3%	
SUBPOPULATIONS			
Adults with a serious mental illness	196	26%	
Adults with a substance use disorder	230	30%	
Adults with HIV/AIDS	0	0%	
Adults who are victims of domestic violence	87	12%	

## 2015 Point-in-Time Count Data: Northwest Continuum of Care

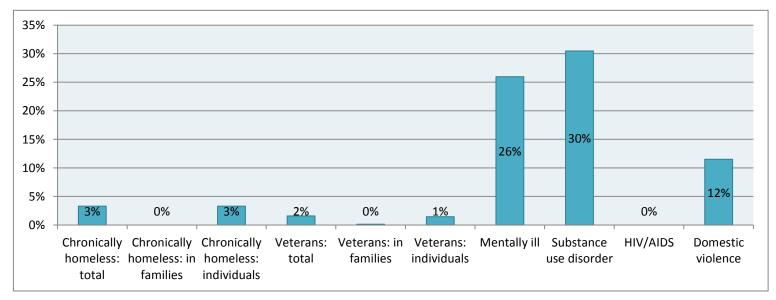
#### 2015 Homeless Count by Living Situation

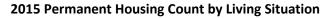


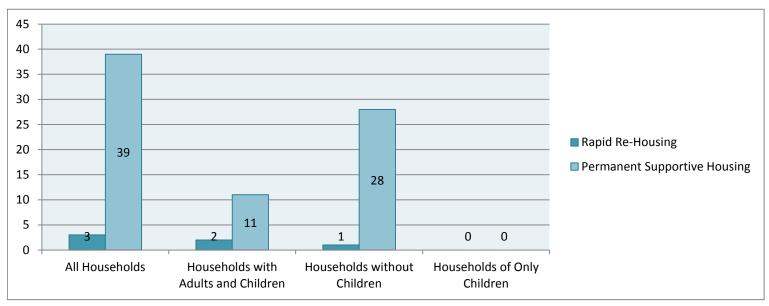
#### **2015 Homeless Count Demographics**



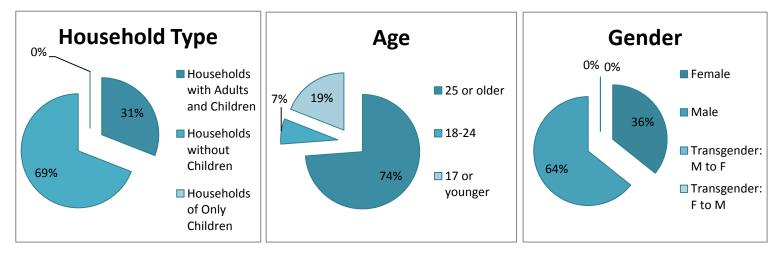
#### **2015 Homeless Count Subpopulations**







#### **2015 Permanent Housing Count Demographics**



#### **2015 Permanent Housing Count Subpopulations**

