# CONTINUUM OF CARE: HOMELESS COUNT Emergency Shelters, Transitional Housing, and Unsheltered Count North Carolina Point-in-Time Count: January 28, 2015

CoC INFORMATION			
Continuum of Care:	NC-509		
Counties covered in this report:	Gaston, Lincoln, Cleveland		
Date of Count:	01/28/15		
Contact Person:	Kristin Reed		
Phone:	615-500-1470		
Email: kreedric@gmail.com			

	TOTAL HOMELESS COUNT (all people)						
		Emergency & Seasonal	Transitional Housing	Unsheltered	TOTAL		
Hou	Households with Adults <u>and</u> Children (adults and children who are together on the night of the count)						
1 Number of Households 19 2 1 22							
2	Total Number of People	56	6	4	66		
3	# of People age 17 or younger	35	4	2	41		
4	# of People age 18-24	4	0	0	4		
5	# of People age 25 or older	17	2	2	21		
6	# of People in Chronically Homeless Families(head of household has a disability AND has been homeless for at least 1 year or has had 4 episodes in last 3 years)	2		4	6		
7	# of Households that are Chronically Homeless	1		1	2		
	Gender (adults and children)						
8	Female	33	4	2	39		
9	Male	23	2	2	27		
10	Transgender: male to female	0	0	0	0		
11	Transgender: female to male	0	0	0	0		
	Ethnicity (adults and children)						
12	Non-Hispanic/Non-Latino	54	6	4	64		
13	Hispanic/Latino	2	0	0	2		
	Race (adults and children)						
14	White	25	1	0	26		
15	Black or African-American	23	3	4	30		
	Asian	0	0	0	0		
17	American Indian or Alaska Native	0	0	0	0		
18	Native Hawaiian or Other Pacific Islander	0	0	0	0		
19	Multiple Races (also indicate races in rows 14-18)	8	2	0	10		

	TOTAL HOMELESS COUNT continued						
		Emergency & Seasonal	Transitional Housing	Unsheltered	TOTAL		
Hous	Households without Children (single adults, adult couples without children, adults with adult sons/daughters)						
20	Number of Households	129	38	31	198		
	Total Number of People	129	38	33	200		
	# of People age 18-24	14	10	1	25		
23	# of People age 25 or older	115	28	32	175		
24	# of People who are Chronically Homeless(have a disability AND have been homeless for at least 1 year or have had 4 episodes in last 3 years)	40		18	58		
	Gender	2.1	10				
_	Female	31	13	9	53		
	Male	98	25	24	147		
_	Transgender: male to female	0	0	0	0		
28	Transgender: female to male	0	0	0	0		
	Ethnicity	45 =	0-	0.5	1.5-		
-	Non-Hispanic/Non-Latino	125	38	32	195		
30	Hispanic/Latino	4	0	1	5		
	Race						
	White	76	24	16	116		
_	Black or African-American	45	14	13	72		
-	Asian	1	0	0	1		
_	American Indian or Alaska Native	3	0	3	6		
_	Native Hawaiian or Other Pacific Islander	0	0	0	0		
	Multiple Races (also indicate races in rows 31-35)	4	0	1	5		
	seholds of <u>Only</u> Children ( <u>all</u> members of household ar	e under 18: una	accompanied o	hildren, adoles	cent parents		
	their children, adolescent siblings, etc.)			1 -			
	Number of Households	15	0	0	15		
	Total Number of Children age 17 or younger	15	0	0	15		
	Gender						
-	Female	8	0	0	8		
	Male	7	0	0	7		
	Transgender: male to female	0	0	0	0		
42	Transgender: female to male	0	0	0	0		
	Ethnicity						
	Non-Hispanic/Non-Latino	15	0	0	15		
44	Hispanic/Latino	0	0	0	0		
	Race						
	White	8	0	0	8		
	Black or African-American	7	0	0	7		
	Asian	0	0	0	0		
	American Indian or Alaska Native	0	0	0	0		
	Native Hawaiian or Other Pacific Islander	0	0	0	0		
	Multiple Races (also indicate races in rows 45-49)	0	0	0	0		
TOT							
	Total Homeless People (Rows 2+21+38)	200	44	37	281		
	Total People Age 18 and Over (Rows 4+5+21)	150	40	35	225		
53	Total Chronically Homeless People (Rows 6+24)	42		22	64		

HOMELESS SUBPOPULATION COUNT (adults only)						
		Emergency & Seasonal	Transitional Housing	Unsheltered	TOTAL	
SUBPOPULATIONS: How many <u>adults</u> are:						
54	Seriously Mentally III	16	2	10	28	
55	Substance Use Disorder	42	20	8	70	
56	Persons with HIV/AIDS	1	0	0	1	
57	Victims of Domestic Violence (optional)	21	2	6	29	
DISC	HARGES: How many <u>adults</u> were discharged from the	following place	s within 30 day	ys of becoming	homeless?	
58	Criminal Justice System (jails, prisons)	14	2	4	20	
59	Behavioral Health (mental health/substance use)	11	19	1	31	
60	Health Care System (hospitals)	10	0	3	13	

# **VETERAN SUBPOPULATION COUNT:**

Out of the total households, please list the following information for <u>households that included a veteran</u>.

		Emergency & Seasonal	Transitional Housing	Unsheltered	TOTAL
Veteran Households with Adults and Children (adults and children who are together on the night of the					unt)
61	Number of Households	0	1	0	1
62	Total Number of People	0	3	0	3
63	Total Number of Veterans	0	1	0	1
	# of People in Chronically Homeless Families				
64	(head of household has a disability <b>AND</b> has been homeless for at least 1 year or has had 4 episodes in last 3 years)	0		0	0
65	# of Households that are Chronically Homeless	0		0	0
	Gender (veterans only)				
66	Female	0	1	0	1
67	Male	0	0	0	0
68	Transgender: male to female	0	0	0	0
69	Transgender: female to male	0	0	0	0
	Ethnicity (veterans only)				
70	Non-Hispanic/Non-Latino	0	1	0	1
71	Hispanic/Latino	0	0	0	0
	Race (veterans only)				
72	White	0	0	0	0
73	Black or African-American	0	1	0	1
74	Asian	0	0	0	0
75	American Indian or Alaska Native	0	0	0	0
76	Native Hawaiian or Other Pacific Islander	0	0	0	0
77	Multiple Races (also indicate races in rows 72-76)	0	0	0	0
	ran Households <u>without</u> Children (single adults, adult cou	ples without cl	hildren, adults	with adult son,	daughters)
	Number of Households	14	5	3	22
	Total Number of People	14	5	3	22
80	Total Number of Veterans	14	5	3	22
81	# of People who are Chronically Homeless (have a disability AND have been homeless for at least 1 year or have had 4 episodes in last 3 yrs)	6		0	6
	Gender (veterans only)				
82	Female	0	5	0	5
83	Male	14	0	3	17
84	Transgender: male to female	0	0	0	0
85	Transgender: female to male	0	0	0	0
	Ethnicity (veterans only)				
86	Non-Hispanic/Non-Latino	14	5	3	22
87	Hispanic/Latino	0	0	0	0
	Race (veterans only)				
_	White	7	2	2	11
89	Black or African-American	7	3	1	11
	Asian	0	0	0	0
	American Indian or Alaska Native	0	0	0	0
	Native Hawaiian or Other Pacific Islander	0	0	0	0
93	Multiple Races (also indicate races in rows 88-92)	0	0	0	0

## YOUTH SUBPOPULATION COUNT:

Out of the total households, please list the following information for <u>households composed entirely of youth</u> (all people in the household are <u>age 24 or younger</u>).

		Emergency &	Transitional	Unsheltered	TOTAL
		Seasonal	Housing	Olisheitered	IOIAL
94	Total Number of Households	32	10	1	43
95	Number of Parenting Youth Households	3	0	0	3
95	(parent/guardian age 24 or younger, with children present)	3	U	U	3
	Number of Unaccompanied Youth Households				
96	(one or more people age 24 or younger without their	29	10	1	40
	parent/guardian present)				
97	Total Number of People	35	10	1	46
	Number of People in Parenting Youth Households	6	0	0	6
99	Number of Parenting Youth(=a parent 24 or younger)	3	0	0	3
100	Number of Parenting Youth age 17 or younger	0	0	0	0
101	Number of Parenting Youth age 18-24	3	0	0	3
102	Number of Children with Parenting Youth	3	0	0	3
102	(child 17 or younger with parent(s) 24 or younger)	3	0	O	3
103	Number of Unaccompanied Youth	29	10	1	40
103	(age 24 or younger without their parent/guardian present)	29	10	1	40
104	Number of Unaccompanied Children 17 or younger	15	0	0	15
105	Number of Unaccompanied Young Adults age 18-24	14	10	1	25
	Gender (parenting youth & unaccompanied youth only)				
106	Female	18	0	1	19
107	Male	14	10	0	24
108	Transgender: male to female	0	0	0	0
109	Transgender: female to male	0	0	0	0
	Ethnicity (parenting youth & unaccompanied youth only)				
110	Non-Hispanic/Non-Latino	30	10	1	41
111	Hispanic/Latino	2	0	0	2
	Race (parenting youth & unaccompanied youth only)				
112	White	18	4	1	23
113	Black or African-American	11	6	0	17
114	Asian	0	0	0	0
115	American Indian or Alaska Native	0	0	0	0
116	Native Hawaiian or Other Pacific Islander	0	0	0	0
117	Multiple Races (also indicate races in rows 112-116)	3	0	0	3

## **CONTINUUM OF CARE: PERMANENT HOUSING COUNT**

Rapid Re-Housing and Permanent Supportive Housing North Carolina Point-in-Time Count: January 28, 2015

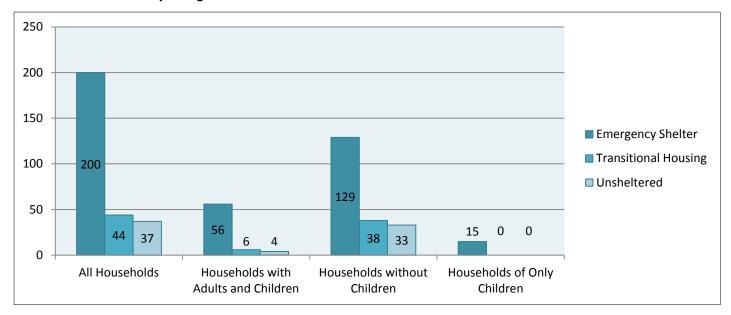
	PERMANENT HOUSING COUNT of FORMERLY HOMELESS PEOPLE						
		Rapid Re-Housing	Permanent Supportive Housing				
Hous	Households with Adults <u>and</u> Children (adults and children who are together on the night of the count)						
1	Number of Households	20	29				
2	Total Number of People	60	96				
3	# of People age 17 or younger	34	52				
4	# of People age 18-24	3	5				
5	# of People age 25 or older	23	39				
	# of Persons in Chronically Homeless Families at entry (head of household has a disability AND has been homeless for at least 1 year or has had 4 episodes in last 3 years)	0	9				
7	# of Households that were Chronically Homeless at entry (head of household has a disability AND has been homeless for at least 1 year or has had 4 episodes in last 3 years)	0	4				
	Gender (adults and children)						
8	Female	31	54				
9	Male	29	42				
10	Transgender: male to female	0	0				
11	Transgender: female to male	0	0				
Hous	seholds <u>without</u> Children (single adults, adult couples without childre	en, adults with adult so	ons/daughters)				
12	Number of Households	5	92				
13	Total Number of People	5	104				
14	# of People age 18-24	0	4				
15	# of People age 25 or older	5	100				
	# of Persons who were Chronically Homeless at entry (have a disabilityANDwere homeless for at least 1 year or had 4 episodes in 3 years)	0	20				
	Gender						
17	Female	0	48				
18	Male	5	56				
19	Transgender: male to female	0	0				
20	Transgender: female to male	0	0				
	seholds of <u>Only</u> Children ( <u>all</u> members of household are under 18: un their children, adolescent siblings, etc.)	accompanied children,	, adolescent parents				
21	Number of Households	0	0				
22	Total Number of Children age 17 or younger	0	0				
	Gender						
23	Female	0	0				
24	Male	0	0				
25	Transgender: male to female	0	0				
26	Transgender: female to male	0	0				
TOTA	ALS						
27	Total People (Rows 2+13+22)	65	200				
28	Total People Age 18 and Over (Rows 4+5+13)	31	148				
29	Total Formerly Chronically Homeless Persons (Rows 6+16)	0	29				

Subpopulations: How many <u>adults</u> are:					
30	Seriously Mentally III	0	96		
31	Substance Use Disorder	0	18		
32	Persons with HIV/AIDS	0	3		
33	Victims of Domestic Violence (optional)	0	13		
34	Veterans	5	6		
How	many $\underline{\text{adults}}$ were discharged from the following systems within 30 $$	days of becoming hom	eless?		
35	Criminal Justice System (jails, prisons)	0	2		
36	Behavioral Health System (mental health/substance use)	0	13		
37	Health Care System (hospitals)	0	2		

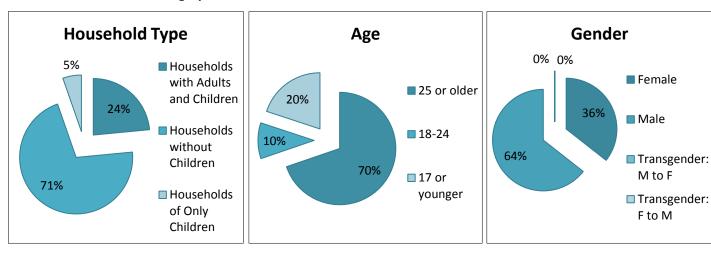
SUMMARY OF HOME	LESS COUNT	
	Number of people	Percentage of total homeless population
Total homeless people	281	100%
People in emergency shelter	200	71%
People in transitional housing	44	16%
People who were unsheltered	37	13%
AGE & HOUSEHOLD TYPE		
Adults in families with children	25	9%
Children in families	41	15%
Adults in households without children	200	71%
Children in households without adults	15	5%
YOUTH (under age 25)		
Total people in youth households	46	16%
People in parenting youth households	6	2%
Unaccompanied youth	40	14%
VETERANS		
Total people in veteran households	25	9%
Total veterans	23	8%
Veterans in families with children	1	0%
Veterans in households without children	22	8%
CHRONICALLY HOMELESS PEOPLE		
Total chronically homeless people	64	23%
Chronically homeless people in families with children	6	2%
Chronically homeless adults without children	58	21%
SUBPOPULATIONS		
Adults with a serious mental illness	28	10%
Adults with a substance use disorder	70	25%
Adults with HIV/AIDS	1	0%
Adults who are victims of domestic violence	29	10%

## 2015 Point-in-Time Count Data: Gaston/Lincoln/Cleveland Continuum of Care

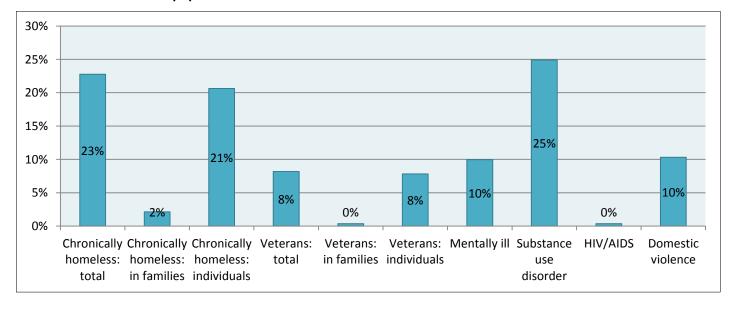
#### **2015 Homeless Count by Living Situation**



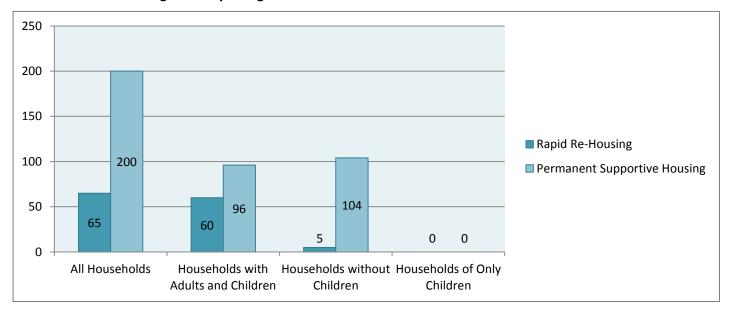
#### **2015 Homeless Count Demographics**



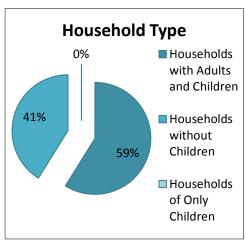
#### **2015 Homeless Count Subpopulations**

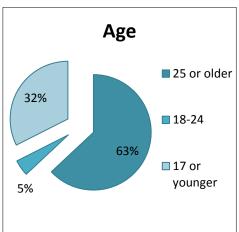


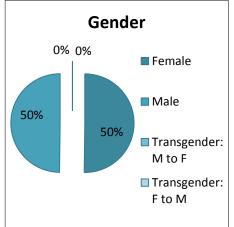
#### **2015 Permanent Housing Count by Living Situation**



## **2015 Permanent Housing Count Demographics**







#### **2015 Permanent Housing Count Subpopulations**

