CONTINUUM OF CARE: HOMELESS COUNT Emergency Shelters, Transitional Housing, and Unsheltered Count North Carolina Point-in-Time Count: January 28, 2015

CoC INFORMATION				
Continuum of Care:	Fayetteville / Cumberland County (NC-511)			
Counties covered in this report:	Cumberland			
Date of Count:	January 28 - 29, 2015			
Contact Person:	Dee Taylor			
Phone:	910-437-1891			
Email:	dtaylor@co.cumberland.nc.us			

	TOTAL HOMELESS COUNT (all people)						
		Emergency & Seasonal	Transitional Housing	Unsheltered	TOTAL		
Hous	Households with Adults <u>and</u> Children (adults and children who are together on the night of the count)						
1	Number of Households	6	38	3	47		
2	Total Number of People	17	119	10	146		
3	# of People age 17 or younger	11	79	7	97		
4	# of People age 18-24	0	5	0	5		
5	# of People age 25 or older	6	35	3	44		
6	# of People in Chronically Homeless Families (head of household has a disability AND has been homeless for at least 1 year or has had 4 episodes in last 3 years)	0		8	8		
7	# of Households that are Chronically Homeless	0		2	2		
	Gender (adults and children)						
8	Female	12	73	6	91		
9	Male	5	46	4	55		
10	Transgender: male to female	0	0	0	0		
11	Transgender: female to male	0	0	0	0		
	Ethnicity (adults and children)						
12	Non-Hispanic/Non-Latino	14	113	10	137		
13	Hispanic/Latino	3	6	0	9		
	Race (adults and children)						
14	White	6	9	2	17		
15	Black or African-American	11	102	8	121		
16	Asian	0	0	0	0		
17	American Indian or Alaska Native	0	8	0	8		
18	Native Hawaiian or Other Pacific Islander	0	0	0	0		
19	Multiple Races (also indicate races in rows 14-18)	0	0	0	0		

	TOTAL HOMELESS COUNT continued				
		Emergency & Seasonal	Transitional Housing	Unsheltered	TOTAL
Hous	seholds <u>without</u> Children (single adults, adult couples	without childre	n, adults with	adult sons/dau	ghters)
20	Number of Households	39	52	356	447
21	Total Number of People	39	52	356	447
22	# of People age 18-24	5	0	40	45
23	# of People age 25 or older	34	52	316	402
24	# of People who are Chronically Homeless (have a disability AND have been homeless for at least 1 year or have had 4 episodes in last 3 years)	4		119	123
	Gender				
	Female	10	13	84	107
L	Male	29	39	272	340
	Transgender: male to female	0	0	0	0
28	Transgender: female to male	0	0	0	0
	Ethnicity				
29	Non-Hispanic/Non-Latino	39	49	342	430
30	Hispanic/Latino	0	3	14	17
	Race				
31	White	10	24	126	160
32	Black or African-American	26	28	210	264
33	Asian	1	0	0	1
34	American Indian or Alaska Native	0	0	7	7
35	Native Hawaiian or Other Pacific Islander	2	0	0	2
36	Multiple Races (also indicate races in rows 31-35)	0	0	13	13
	seholds of <u>Only</u> Children (<u>all</u> members of household ar their children, adolescent siblings, etc.)	e under 18: una	accompanied c	hildren, adoles	cent parents
	Number of Households	0	0	0	0
38	Total Number of Children age 17 or younger	0	0	0	0
	Gender			_	-
39	Female	0	0	0	0
	Male	0	0	0	0
	Transgender: male to female	0	0	0	0
	Transgender: female to male	0	0	0	0
	Ethnicity	-		_	-
43	Non-Hispanic/Non-Latino	0	0	0	0
	Hispanic/Latino	0	0	0	0
	Race			_	-
45	White	0	0	0	0
	Black or African-American	0	0	0	0
	Asian	0	0	0	0
	American Indian or Alaska Native	0	0	0	0
	Native Hawaiian or Other Pacific Islander	0	0	0	0
	Multiple Races (also indicate races in rows 45-49)	0	0	0	0
тот		<u> </u>	Ŭ	U U	v
	Total Homeless People (Rows 2+21+38)	56	171	366	593
	Total People Age 18 and Over (Rows 4+5+21)	45	92	359	496
	Total Chronically Homeless People (Rows 6+24)	45 4	<i>32</i>	127	131
53	Total Chronically notheless People (ROWS 6+24)	4		127	121

	HOMELESS SUBPOPULATION COUNT (adults only)					
		Emergency & Seasonal	Transitional Housing	Unsheltered	TOTAL	
SUBPOPULATIONS: How many <u>adults</u> are:						
54	Seriously Mentally III	5	6	108	119	
55	Substance Use Disorder	3	38	83	124	
56	Persons with HIV/AIDS	0	1	1	2	
57	Victims of Domestic Violence (optional)	8	23	21	52	
DISCHARGES: How many <u>adults</u> were discharged from the following places within 30 days of becoming homeless?						
58	Criminal Justice System (jails, prisons)	0	0	7	7	
59	Behavioral Health (mental health/substance use)	0	1	1	2	
60	Health Care System (hospitals)	0	2	0	2	

о	VETERAN SUBPOPULATION COUNT: Out of the total households, please list the following information for <u>households that included a veteran</u> .				
		Emergency & Seasonal	Transitional Housing	Unsheltered	TOTAL
Vete	ran Households with Adults <u>and</u> Children (adults and child	dren who are to	ogether on the	night of the co	unt)
61	Number of Households	0	1	1	2
62	Total Number of People	0	3	5	8
63	Total Number of Veterans	0	1	1	2
	# of People in Chronically Homeless Families				
64	(head of household has a disability AND has been homeless for at least 1 year or has had 4 episodes in last 3 years)	0		5	5
65	# of Households that are Chronically Homeless	0		1	1
	Gender (veterans only)				
66	Female	0	0	0	0
67	Male	0	1	1	2
68	Transgender: male to female	0	0	0	0
69	Transgender: female to male	0	0	0	0
	Ethnicity (veterans only)				
70	Non-Hispanic/Non-Latino	0	1	1	2
71	Hispanic/Latino	0	0	0	0
	Race (veterans only)				
72	White	0	1	0	1
73	Black or African-American	0	0	1	1
74	Asian	0	0	0	0
75	American Indian or Alaska Native	0	0	0	0
76	Native Hawaiian or Other Pacific Islander	0	0	0	0
77	Multiple Races (also indicate races in rows 72-76)	0	0	0	0
Vete	ran Households <u>without</u> Children (single adults, adult cou	ples without cl	nildren, adults	with adult son/	daughters)
78	Number of Households	7	6	43	56
79	Total Number of People	7	6	43	56
80	Total Number of Veterans	7	6	43	56
81	# of People who are Chronically Homeless (have a disability AND have been homeless for at least 1 year or have had 4 episodes in last 3 yrs)	0		31	31
	Gender (veterans only)				
	Female	0	0	3	3
	Male	7	6	40	53
	Transgender: male to female	0	0	0	0
85	Transgender: female to male	0	0	0	0
	Ethnicity (veterans only)				
	Non-Hispanic/Non-Latino	7	6	40	53
87	Hispanic/Latino	0	0	3	3
	Race (veterans only)				
	White	2	2	20	24
	Black or African-American	5	4	21	30
	Asian	0	0	0	0
	American Indian or Alaska Native	0	0	1	1
	Native Hawaiian or Other Pacific Islander	0	0	0	0
93	Multiple Races (also indicate races in rows 88-92)	0	0	1	1

Out of the total households, please list the following information for households composed entirely of youth (all people in the household are age 24 or yourger).Image and the problem of Parenting Youth HouseholdsImage and the people age 24 or younger, with children present)Image and the people age 24 or younger, with children present)O5405Number of Parenting Youth Households50405O504040O5040O5040O5040O100Number of Parenting Youth Households010Number of People510Number of Parenting Youth Households010Number of Parenting Youth Households010Number of Parenting Youth Households0000Number of Parenting Youth Households0000Number of Parenting Youth Age 12 or younger0000 <th co<="" th=""><th></th><th colspan="5">YOUTH SUBPOPULATION COUNT:</th></th>	<th></th> <th colspan="5">YOUTH SUBPOPULATION COUNT:</th>		YOUTH SUBPOPULATION COUNT:				
Emergency & SeasonalTransitional HousingUnshelteredTOTAL94Total Number of Households55405095Number of Parenting Youth Households (parent/guardian age 24 or younger, with children present)050596Number of Unaccompanied Youth Households (parent/guardian present)050404597Total Number of Popele514405998Number of People514405999Number of Parenting Youth Jege 17 or younger0505100Number of Parenting Youth age 17 or younger0000101Number of Parenting Youth age 17 or younger0505102Number of Parenting Youth age 18-2405045103Number of Unaccompanied Youth (age 24 or younger with parent(g) 24 or younger)0000104Number of Unaccompanied Young Adults age 18-24504045104Number of Unaccompanied Young Adults age 18-24504045105Number of Unaccompanied Children 17 or younger0000103Number of Unaccompanied Young Adults age 18-24504045104Number of Unaccompanied Young Adults age 18-2450000105Number of Unaccompanied Young Adults age 18-24504045105	Out	of the total households, please list the following inform	nation for <u>hou</u>	seholds comp	osed entirely	<u>of youth</u> (all	
SeasonalHousingUnshelteredTOTAL94Total Number of Households55405095Number of Parenting Youth Households (parent/guardian age 24 or younger, with children present)050596(one or more people age 24 or younger without their parent/guardian present)5144005997Total Number of People5144005998Number of People in Parenting Youth Households01401499Number of People in Parenting Youth Households0000100Number of Parenting Youth lage 17 or younger0505102Number of Parenting Youth age 17 or younger0000103Number of Children with Parenting Youth (child 17 or younger with parent(s) 24 or younger)0909103Number of Unaccompanied Youth (age 24 or younger without their parent/guardian present)504045104Number of Unaccompanied Youth (age 24 or younger without due 17 or younger0000105Number of Unaccompanied Youth (age 24 or younger) with & unaccompanied Youth only)04045104Number of Unaccompanied Youth (age 24 or younger) with & unaccompanied Youth only)000104Number of Unaccompanied Youth (age 24 or younger) with & unaccompanied Youth only)000105Female0000		people in the household ar	e <u>age 24 or yo</u>	<u>unger</u>).			
Number of Parenting Youth Households (parent/guardian age 24 or younger, with children present) 0 5 0 5 Number of Unaccompanied Youth Households (one or more people age 24 or younger without their parent/guardian present) 5 0 40 45 97 Total Number of People 5 14 40 59 98 Number of People in Parenting Youth Households 0 14 0 14 9 Number of Parenting Youth age 17 or younger 0 5 0 5 100 Number of Parenting Youth age 17 or younger 0 5 0 5 101 Number of Parenting Youth age 18-24 0 5 0 5 102 Number of Unaccompanied Youth (child 17 or younger with parent(s) 24 or younger) 0 9 0 9 103 Number of Unaccompanied Youth (age 24 or younger without their parent(guardian present)) 5 0 40 45 102 Number of Unaccompanied Youth only) 103 Rare (parenting youth & unaccompanied youth only)			° ,		Unsheltered	TOTAL	
95 (parent/guardian age 24 or younger, with children present)0505Number of Unaccompanied Youth Households50404596 (one or more people age 24 or younger without their parent/guardian present)514405997 100Total Number of People514405998 99 101Number of People in Parenting Youth Households01401499 101 101Number of Parenting Youth age 17 or younger0505101 101 101 101 101 101 101 101 	94	Total Number of Households	5	5	40	50	
(parent/guardian age 24 or younger, with children present)Image 1Image 1Number of Unaccompanied Youth Households (one or more people age 24 or younger without their parent/guardian present)50404597Total Number of People514405998Number of People in Parenting Youth (=a parent 24 or younger)0501499Number of Parenting Youth (=a parent 24 or younger)0500100Number of Parenting Youth age 17 or younger0000101Number of Parenting Youth age 18-240505102Number of Children with Parenting Youth (child 17 or younger with parent(s) 24 or younger)0909103Number of Unaccompanied Youth (age 24 or younger without their parent/guardian present)504045104Number of Unaccompanied Young Adults age 18-24504045105Number of Unaccompanied Young Adults age 18-24504045106Female04599107Male51354110108Transgender: male to female00000109Transgender: male to female00000109Transgender: female to male00000100Non-Hispanic/Non-Latino5538481 <tr<tr>110<</tr<tr>	05	Number of Parenting Youth Households	0	F	0	F	
96 (one or more people age 24 or younger without their parent/guardian present) 5 0 40 45 97 Total Number of People in Parenting Youth Households 0 14 0 14 99 Number of Parenting Youth (=a parent 24 or younger) 0 5 0 5 100 Number of Parenting Youth age 17 or younger 0 0 0 0 101 Number of Parenting Youth age 17 or younger 0 0 0 0 102 Number of Parenting Youth age 17 or younger 0 0 0 0 102 Number of Children with Parenting Youth (child 17 or younger with parent(s) 24 or younger) 0 9 0 9 103 Number of Unaccompanied Youth (age 24 or younger without their parent/guardian present) 5 0 40 45 104 Number of Unaccompanied Youth Auge 17 or younger 0 0 0 0 0 105 Number of Unaccompanied Youth Auge 17 or younger 0 0 40 45 104 Number of Unaccompanied Youth Auge 18-24 <td< td=""><td>95</td><td>(parent/guardian age 24 or younger, with children present)</td><td>0</td><td>5</td><td>0</td><td>5</td></td<>	95	(parent/guardian age 24 or younger, with children present)	0	5	0	5	
parent/guardian present) Image and the second							
97Total Number of People514405998Number of People in Parenting Youth Households01401499Number of Parenting Youth (=a parent 24 or younger)0505100Number of Parenting Youth age 17 or younger0000101Number of Parenting Youth age 18-240505102Number of Children with Parenting Youth (child 17 or younger with parent(s) 24 or younger)0999103Number of Unaccompanied Youth (age 24 or younger without their parent/guardian present)504045104Number of Unaccompanied Children 17 or younger00000105Number of Unaccompanied Youth Age 18-24504045106Female04599107Male5513541108Fransgender: male to female0000109Transgender: male to female0000101Non-Lispanic/Non-Latino553848111Hispanic/Latino10910112White1001113Black or African-American353139114Asian10001115Marci African-American0000116Kater African-Amer	96	(5	0	40	45	
98 Number of People in Parenting Youth Households 0 14 0 14 99 Number of Parenting Youth (=a parent 24 or younger) 0 5 0 5 100 Number of Parenting Youth age 17 or younger 0 0 0 0 0 0 101 Number of Parenting Youth age 18-24 0 5 0 5 0 5 102 Number of Children with Parenting Youth (child 17 or younger with parent(s) 24 or younger) 0 9 0 9 0 9 0 9 0 9 0 9 0 9 0 9 0 9 0 9 0 9 0 9 0 9 0 9 0 9 0 9 0 10 100 100 101 <t< td=""><td></td><td></td><td></td><td></td><td></td><td></td></t<>							
99 Number of Parenting Youth (=a parent 24 or younger) 0 5 0 5 100 Number of Parenting Youth age 17 or younger 0							
100 Number of Parenting Youth age 17 or younger 0 0 0 0 101 Number of Parenting Youth age 18-24 0 5 0 5 102 Number of Children with Parenting Youth (child 17 or younger with parent(s) 24 or younger) 0 9 0 9 103 Number of Unaccompanied Youth (age 24 or younger without their parent/guardian present) 5 0 40 45 104 Number of Unaccompanied Children 17 or younger 0 0 0 0 104 Number of Unaccompanied Young Adults age 18-24 5 0 40 45 104 Number of Unaccompanied Young Adults age 18-24 5 0 40 45 105 Number of Linaccompanied Youth Aunaccompanied youth only) 106 Female 0 4 5 9 107 Male 5 1 35 41 108 Transgender: male to female 0 0 0 0 <tr< td=""><td></td><td></td><td></td><td></td><td></td><td></td></tr<>							
101Number of Parenting Youth age 18-240505102Number of Children with Parenting Youth (child 17 or younger with parent(s) 24 or younger)0999103Number of Unaccompanied Youth (age 24 or younger without their parent/guardian present)504045104Number of Unaccompanied Children 17 or younger00000105Number of Unaccompanied Young Adults age 18-24504045106Gender (parenting youth & unaccompanied youth only)							
Number of Children with Parenting Youth (child 17 or younger with parent(s) 24 or younger)0909103Number of Unaccompanied Youth (age 24 or younger without their parent/guardian present) (age 24 or younger without their parent/guardian present)504045104Number of Unaccompanied Children 17 or younger00000105Number of Unaccompanied Young Adults age 18-24504045Gender (parenting youth & unaccompanied youth only) </td <td></td> <td></td> <td></td> <td></td> <td></td> <td></td>							
102 (child 17 or younger with parent(s) 24 or younger)0909103Number of Unaccompanied Youth (age 24 or younger without their parent/guardian present)504045104Number of Unaccompanied Children 17 or younger00000105Number of Unaccompanied Young Adults age 18-24504045106Female04599107Male513541108Transgender: male to female0000109Transgender: female to male0000100Non-Hispanic/Non-Latino553848111Hispanic/Latino0022122White10910113Black or African-American353139114Asian1001115American Indian or Alaska Native0000116Native Hawaiian or Other Pacific Islander0000	101		0	5	0	5	
(child 17 or younger with parent(s) 24 or younger)Image: Child 17 or younger with parent(s) 24 or younger)Image: Child 17 or youngerChild 18 or Section 18	102	_	0	9	0	9	
103 (age 24 or younger without their parent/guardian present)504045104Number of Unaccompanied Children 17 or younger0000105Number of Unaccompanied Young Adults age 18-24504045Gender (parenting youth & unaccompanied youth only)59106Female0459910107Male51354110810813541108Transgender: male to female0000000109Transgender: female to male0000000109Transgender: female to male0000000110Non-Hispanic/Non-Latino553848110222Race (parenting youth & unaccompanied youth only)10101010111Hispanic/Latino00001010101010101010111001111391143in1110011 <td></td> <td></td> <td>-</td> <td></td> <td>_</td> <td>_</td>			-		_	_	
(age 24 or younger without their parent/guardian present)Image: Constant of the sector of	103		5	0	40	45	
105 Number of Unaccompanied Young Adults age 18-24 5 0 40 45 Gender (parenting youth & unaccompanied youth only) 0 4 5 9 106 Female 0 4 5 9 107 Male 5 1 35 41 108 Transgender: male to female 0 0 0 0 109 Transgender: female to male 0 0 0 0 109 Transgender: female to male 0 0 0 0 108 Transgender: female to male 0 0 0 0 109 Transgender: female to male 0 0 0 0 110 Non-Hispanic/Non-Latino 5 5 38 48 111 Hispanic/Latino 0 0 2 2 112 White 1 0 9 10 113 Black or African-American 3 5 31 39		(age 24 or younger without their parent/guardian present)		-			
Gender (parenting youth & unaccompanied youth only)Image: Company only only only only only only only on				0	0	0	
106 Female 0 4 5 9 107 Male 5 1 35 41 108 Transgender: male to female 0 0 0 0 109 Transgender: female to male 0 0 0 0 0 109 Transgender: female to male 0 0 0 0 0 109 Transgender: female to male 0 0 0 0 0 109 Transgender: female to male 0 0 0 0 0 0 0 110 Non-Hispanic/Non-Latino 5 5 38 48 48 111 Hispanic/Latino 0 0 2 2 2 Race (parenting youth & unaccompanied youth only) 1 0 9 10 112 White 1 0 9 10 113 Black or African-American 3 5 31 39 114	105	Number of Unaccompanied Young Adults age 18-24	5	0	40	45	
107Male513541108Transgender: male to female0000109Transgender: female to male0000109Transgender: female to male0000Ethnicity (parenting youth & unaccompanied youth only) </td <td></td> <td>Gender (parenting youth & unaccompanied youth only)</td> <td></td> <td></td> <td></td> <td></td>		Gender (parenting youth & unaccompanied youth only)					
108Transgender: male to female0000109Transgender: female to male00000Ethnicity (parenting youth & unaccompanied youth only) </td <td>106</td> <td>Female</td> <td>0</td> <td>4</td> <td>5</td> <td>9</td>	106	Female	0	4	5	9	
109Transgender: female to male0000Ethnicity (parenting youth & unaccompanied youth only) </td <td>107</td> <td>Male</td> <td>5</td> <td>1</td> <td>35</td> <td>41</td>	107	Male	5	1	35	41	
Ethnicity (parenting youth & unaccompanied youth only)Image: Company only on the sector of the sector o	108	Transgender: male to female	0	0	0	0	
110Non-Hispanic/Non-Latino553848111Hispanic/Latino0022Race (parenting youth & unaccompanied youth only) </td <td>109</td> <td>Transgender: female to male</td> <td>0</td> <td>0</td> <td>0</td> <td>0</td>	109	Transgender: female to male	0	0	0	0	
111Hispanic/Latino0022Race (parenting youth & unaccompanied youth only) </td <td></td> <td>Ethnicity (parenting youth & unaccompanied youth only)</td> <td></td> <td></td> <td></td> <td></td>		Ethnicity (parenting youth & unaccompanied youth only)					
Race (parenting youth & unaccompanied youth only)Image: Company only only only only only only only on	110	Non-Hispanic/Non-Latino	5	5	38	48	
112 White 1 0 9 10 113 Black or African-American 3 5 31 39 114 Asian 1 0 0 1 115 American Indian or Alaska Native 0 0 0 0 116 Native Hawaiian or Other Pacific Islander 0 0 0 0	111	Hispanic/Latino	0	0	2	2	
113Black or African-American353139114Asian1001115American Indian or Alaska Native0000116Native Hawaiian or Other Pacific Islander0000		Race (parenting youth & unaccompanied youth only)					
114Asian1001115American Indian or Alaska Native00000116Native Hawaiian or Other Pacific Islander00000	112	White	1	0	9	10	
115American Indian or Alaska Native000116Native Hawaiian or Other Pacific Islander0000	113	Black or African-American	3	5	31	39	
116Native Hawaiian or Other Pacific Islander0000	114	Asian	1	0	0	1	
	115	American Indian or Alaska Native	0	0	0	0	
117Multiple Races (also indicate races in rows 112-116)0000	116	Native Hawaiian or Other Pacific Islander	0	0	0	0	
	117	Multiple Races (also indicate races in rows 112-116)	0	0	0	0	

CONTINUUM OF CARE: PERMANENT HOUSING COUNT

Rapid Re-Housing and Permanent Supportive Housing

North Carolina Point-in-Time Count: January 28, 2015

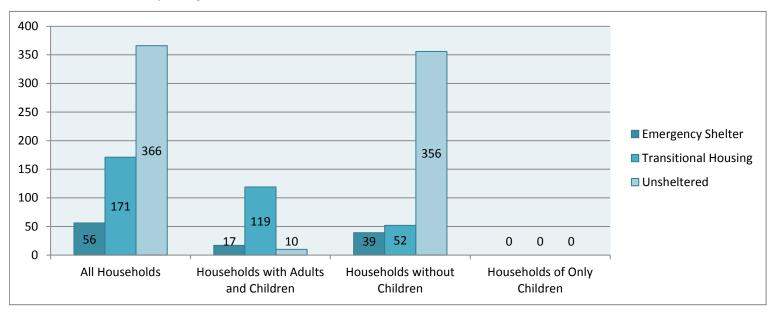
		Permanent
	Rapid Re-Housing	Supportive Housing
Households with Adults and Children (adults and children who are togeth		
1 Number of Households	4	50
2 Total Number of People	14	187
3 # of People age 17 or younger	9	114
4 # of People age 18-24	0	11
5 # of People age 25 or older	5	62
# of Persons in Chronically Homeless Families at entry		
6 (head of household has a disability AND has been homeless for at least 1	0	17
year or has had 4 episodes in last 3 years)		
# of Households that were Chronically Homeless at entry		
⁷ (head of household has a disability AND has been homeless for at least 1	0	12
year or has had 4 episodes in last 3 years)		
Gender (adults and children)	-	
8 Female	9	115
9 Male	5	72
10 Transgender: male to female	0	0
11 Transgender: female to male	0	0
louseholds <u>without</u> Children (single adults, adult couples without childre	en, adults with adult so	ons/daughters)
12 Number of Households	20	99
13 Total Number of People	20	107
14 # of People age 18-24	0	4
15 # of People age 25 or older	20	103
# of Persons who were Chronically Homeless at entry		
¹⁶ (have a disability AND were homeless for at least 1 year or had 4 episodes	7	25
in 3 years)		
Gender		
17 Female	4	24
18 Male	16	83
19 Transgender: male to female	0	0
20 Transgender: female to male	0	0
Households of <u>Only</u> Children (<u>all</u> members of household are under 18: un and their children, adolescent siblings, etc.)	accompanied children	, adolescent parents
21 Number of Households	0	0
22 Total Number of Children age 17 or younger	0	0
Gender		
23 Female	0	0
24 Male	0	0
25 Transgender: male to female	0	0
26 Transgender: female to male	0	0
OTALS	~	
27 Total People (Rows 2+13+22)	34	294
28 Total People Age 18 and Over (Rows 4+5+13)	25	180
29 Total Formerly Chronically Homeless Persons (Rows 6+16)	7	42

Subp	opulations: How many <u>adults</u> are:		
30	Seriously Mentally III	10	20
31	Substance Use Disorder	6	24
32	Persons with HIV/AIDS	1	1
33	Victims of Domestic Violence (optional)	4	10
34	Veterans	22	136
How	many \underline{adults} were discharged from the following systems within 30	days of becoming hom	eless?
35	Criminal Justice System (jails, prisons)	0	2
36	Behavioral Health System (mental health/substance use)	1	2
37	Health Care System (hospitals)	1	0

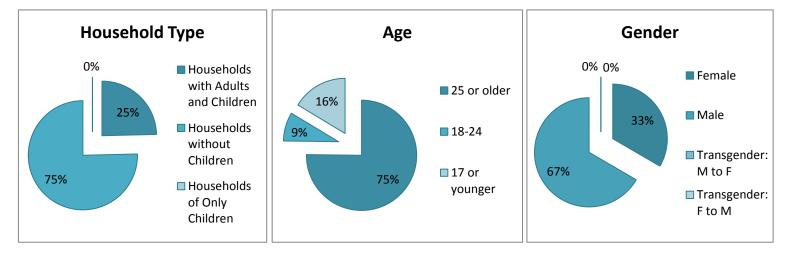
SUMMARY OF HOM	ELESS COUNT	
	Number of people	Percentage of total homeless population
Total homeless people	593	100%
People in emergency shelter	56	9%
People in transitional housing	171	29%
People who were unsheltered	366	62%
AGE & HOUSEHOLD TYPE		
Adults in families with children	49	8%
Children in families	97	16%
Adults in households without children	447	75%
Children in households without adults	0	0%
YOUTH (under age 25)		
Total people in youth households	59	10%
People in parenting youth households	14	2%
Unaccompanied youth	45	8%
VETERANS		
Total people in veteran households	64	11%
Total veterans	58	10%
Veterans in families with children	2	0%
Veterans in households without children	56	9%
CHRONICALLY HOMELESS PEOPLE		
Total chronically homeless people	131	22%
Chronically homeless people in families with children	8	1%
Chronically homeless adults without children	123	21%
SUBPOPULATIONS		
Adults with a serious mental illness	119	20%
Adults with a substance use disorder	124	21%
Adults with HIV/AIDS	2	0%
Adults who are victims of domestic violence	52	9%

2015 Point-in-Time Count Data: Cumberland Continuum of Care

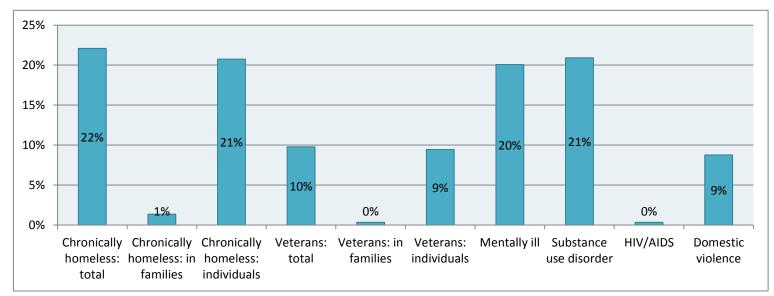
2015 Homeless Count by Living Situation



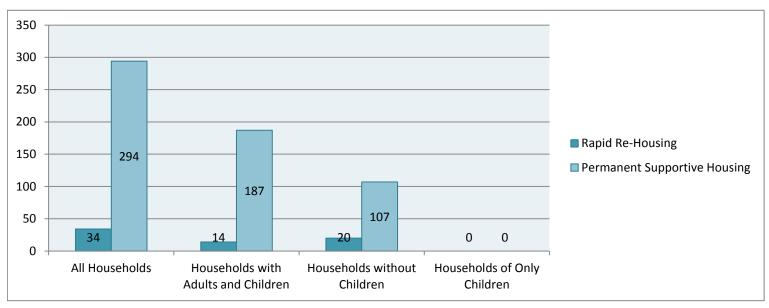
2015 Homeless Count Demographics



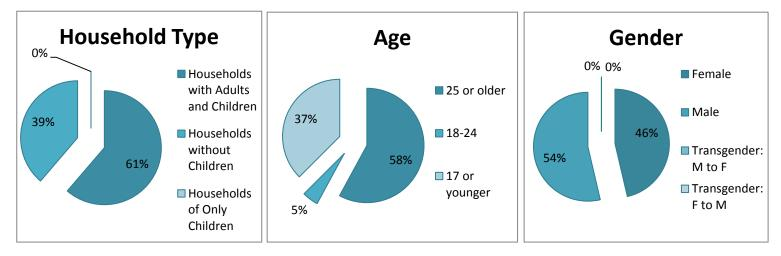
2015 Homeless Count Subpopulations







2015 Permanent Housing Count Demographics



2015 Permanent Housing Count Subpopulations

