### CONTINUUM OF CARE: HOMELESS COUNT Emergency Shelters, Transitional Housing, and Unsheltered Count North Carolina Point-in-Time Count: January 28, 2015

CoC INFORMATION			
Continuum of Care:	NC 505 Charlotte Mecklenburg		
Counties covered in this report:	Mecklenburg		
Date of Count:	28-Jan-15		
Contact Person:	Rebecca Pfeiffer		
Phone:	704-336-2266		
Email:	rpfeiffer@charlottenc.gov		

	TOTAL HOMELESS COUNT (all people)				
		Emergency & Seasonal	Transitional Housing	Unsheltered	TOTAL
Hou	seholds with Adults <u>and</u> Children (adults and children v	who are togeth	er on the night	t of the count)	
1	Number of Households	148	108	0	256
2	Total Number of People	416	342	0	758
3	# of People age 17 or younger	256	230	0	486
4	# of People age 18-24	22	22	0	44
5	# of People age 25 or older	138	90	0	228
6	# of People in Chronically Homeless Families (head of household has a disability AND has been homeless for at least 1 year or has had 4 episodes in last 3 years)	23		0	23
7	# of Households that are Chronically Homeless	7		0	7
	Gender (adults and children)				
8	Female	283	220	0	503
9	Male	133	122	0	255
10	Transgender: male to female	0	0	0	0
11	Transgender: female to male	0	0	0	0
	Ethnicity (adults and children)				
12	Non-Hispanic/Non-Latino	408	333	0	741
13	Hispanic/Latino	8	9	0	17
	Race (adults and children)				
14	White	10	13	0	23
15	Black or African-American	398	328	0	726
	Asian	0	0	0	0
17	American Indian or Alaska Native	0	0	0	0
18	Native Hawaiian or Other Pacific Islander	1	0	0	1
19	Multiple Races (also indicate races in rows 14-18)	7	1	0	8

	TOTAL HOMELESS COUNT continued				
		Emergency & Seasonal	Transitional Housing	Unsheltered	TOTAL
Hous	seholds <u>without</u> Children (single adults, adult couples	without childre	n, adults with	adult sons/dau	ghters)
20	Number of Households	758	293	180	1231
21	Total Number of People	758	293	180	1231
22	# of People age 18-24	49	14	10	73
23	# of People age 25 or older	709	279	170	1158
24	# of People who are Chronically Homeless (have a disability AND have been homeless for at least 1 year or have had 4 episodes in last 3 years)	146		111	257
	Gender				
	Female	164	148	31	343
	Male	592	145	149	886
	Transgender: male to female	2	0	0	2
28	Transgender: female to male	0	0	0	0
	Ethnicity				
29	Non-Hispanic/Non-Latino	733	287	171	1191
30	Hispanic/Latino	25	6	9	40
	Race				
31	White	152	77	53	282
32	Black or African-American	583	211	121	915
33	Asian	7	1	0	8
34	American Indian or Alaska Native	5	2	3	10
35	Native Hawaiian or Other Pacific Islander	1	0	0	1
36	Multiple Races (also indicate races in rows 31-35)	10	2	3	15
	seholds of <u>Only</u> Children ( <u>all</u> members of household ar their children, adolescent siblings, etc.)	e under 18: una	accompanied c	hildren, adoles	cent parents
37	Number of Households	9	3	0	12
38	Total Number of Children age 17 or younger	9	3	0	12
	Gender		-	_	
39	Female	4	3	0	7
	Male	5	0	0	5
	Transgender: male to female	0	0	0	0
	Transgender: female to male	0	0	0	0
<u> </u>	Ethnicity				
43	Non-Hispanic/Non-Latino	8	3	0	11
	Hispanic/Latino	1	0	0	1
	Race	-	<b>.</b>	Ű.	-
45	White	0	1	0	1
	Black or African-American	9	1	0	10
	Asian	0	0	0	0
	American Indian or Alaska Native	0	1	0	0
	Native Hawaiian or Other Pacific Islander	0	0	0	0
	Multiple Races (also indicate races in rows 45-49)	0	0	0	0
TOT			U	U	0
		1183	638	180	2001
	Total Homeless People (Rows 2+21+38)				
	Total People Age 18 and Over (Rows 4+5+21)	918	405	180	1503
53	Total Chronically Homeless People (Rows 6+24)	169		111	280

	HOMELESS SUBPOPULATION COUNT (adults only)				
		Emergency & Seasonal	Transitional Housing	Unsheltered	TOTAL
SUB	POPULATIONS: How many <u>adults</u> are:				
54	Seriously Mentally III	170	112	97	379
55	Substance Use Disorder	108	94	88	290
56	Persons with HIV/AIDS	15	12	3	30
57	Victims of Domestic Violence (optional)	102	17	0	119
DISC	HARGES: How many <u>adults</u> were discharged from the	following place	s within 30 day	ys of becoming	homeless?
58	Criminal Justice System (jails, prisons)	10	3	0	13
59	Behavioral Health (mental health/substance use)	12	31	0	43
60	Health Care System (hospitals)	13	2	0	15

VETERAN SUBPOPULATION COUNT: Out of the total households, please list the following information for <u>households that included a veteran</u> .					
		Emergency & Seasonal		Unsheltered	TOTAL
Vete	ran Households with Adults <u>and</u> Children (adults and child	dren who are to	ogether on the	night of the co	unt)
61	Number of Households	4	0	0	4
62	Total Number of People	14	0	0	14
63	Total Number of Veterans	4	0	0	4
	# of People in Chronically Homeless Families				
64	(head of household has a disability <b>AND</b> has been homeless for at least 1 year or has had 4 episodes in last 3 years)	0		0	0
65	# of Households that are Chronically Homeless	0		0	0
	Gender (veterans only)				
66	Female	0	0	0	0
67	Male	4	0	0	4
68	Transgender: male to female	0	0	0	0
69	Transgender: female to male	0	0	0	0
	Ethnicity (veterans only)				
70	Non-Hispanic/Non-Latino	4	0	0	4
71	Hispanic/Latino	0	0	0	0
	Race (veterans only)				
72	White	0	0	0	0
73	Black or African-American	4	0	0	4
74	Asian	0	0	0	0
75	American Indian or Alaska Native	0	0	0	0
76	Native Hawaiian or Other Pacific Islander	0	0	0	0
77	Multiple Races (also indicate races in rows 72-76)	0	0	0	0
Vete	ran Households <u>without</u> Children (single adults, adult cou	ples without cl	hildren, adults	with adult son/	daughters)
78	Number of Households	104	52	25	181
79	Total Number of People	104	52	25	181
80	Total Number of Veterans	104	52	25	181
81	# of People who are Chronically Homeless (have a disability AND have been homeless for at least 1 year or have had 4 episodes in last 3 yrs)	15		16	31
	Gender (veterans only)				
	Female	6	5	2	13
	Male	98	47	23	168
	Transgender: male to female	0	0	0	0
85	Transgender: female to male	0	0	0	0
	Ethnicity (veterans only)				
	Non-Hispanic/Non-Latino	103	52	24	179
87	Hispanic/Latino	1	0	1	2
	Race (veterans only)				
	White	17	11	5	33
	Black or African-American	81	40	20	141
	Asian	1	0	0	1
	American Indian or Alaska Native	2	0	0	2
	Native Hawaiian or Other Pacific Islander	0	0	0	0
93	Multiple Races (also indicate races in rows 88-92)	3	1	0	4

	YOUTH SUBPOPULATION COUNT:				
Out	Out of the total households, please list the following information for <u>households composed entirely of youth</u> (all				
	people in the household a	re <u>age 24 or yo</u>	<u>unger</u> ).		
		Emergency &		Unsheltered	TOTAL
		Seasonal	Housing	•	
94	Total Number of Households	58	17	10	85
95	Number of Parenting Youth Households (parent/guardian age 24 or younger, with children present)	0	0	0	0
96	Number of Unaccompanied Youth Households	58	17	10	85
97	Total Number of People	58	17	10	85
98	Number of People in Parenting Youth Households	0	0	0	0
99	Number of Parenting Youth (=a parent 24 or younger)	0	0	0	0
100	Number of Parenting Youth age 17 or younger	0	0	0	0
101	Number of Parenting Youth age 18-24	0	0	0	0
102	Number of Children with Parenting Youth (child 17 or younger with parent(s) 24 or younger)	0	0	0	0
103	Number of Unaccompanied Youth (age 24 or younger without their parent/guardian present)	58	17	10	85
104	Number of Unaccompanied Children 17 or younger	9	3	0	12
105	Number of Unaccompanied Young Adults age 18-24	49	14	10	73
	Gender (parenting youth & unaccompanied youth only)				
106	Female	16	9	5	30
107	Male	42	8	5	55
108	Transgender: male to female	0	0	0	0
109	Transgender: female to male	0	0	0	0
	Ethnicity (parenting youth & unaccompanied youth only)				
110	Non-Hispanic/Non-Latino	56	17	8	81
	Hispanic/Latino	2	0	2	4
	Race (parenting youth & unaccompanied youth only)				
112	White	3	3	1	7
113	Black or African-American	55	12	9	76
	Asian	0	0	0	0
		-	-		-

115 American Indian or Alaska Native

116 Native Hawaiian or Other Pacific Islander

117 Multiple Races (also indicate races in rows 112-116)

### CONTINUUM OF CARE: PERMANENT HOUSING COUNT

# Rapid Re-Housing and Permanent Supportive Housing

North Carolina Point-in-Time Count: January 28, 2015

	PERMANENT HOUSING COUNT of FORMERLY HOMELESS PEOPLE					
		Rapid Re-Housing	Permanent Supportive Housing			
Hous	Households with Adults <u>and</u> Children (adults and children who are together on the night of the count)					
1	Number of Households	203	102			
2	Total Number of People	623	335			
	# of People age 17 or younger	361	97*			
	# of People age 18-24	56	17*			
_	# of People age 25 or older	206	122*			
_	# of Persons in Chronically Homeless Families at entry					
	(head of household has a disability <b>AND</b> has been homeless for at least 1	0	171			
	year or has had 4 episodes in last 3 years)					
	# of Households that were Chronically Homeless at entry					
7	(head of household has a disability <b>AND</b> has been homeless for at least 1	0	65			
	year or has had 4 episodes in last 3 years)					
	Gender (adults and children)					
	Female	397	96*			
	Male	226	71*			
	Transgender: male to female	0	0*			
	Transgender: female to male	0	0*			
Hous	eholds <u>without</u> Children (single adults, adult couples without childre	en, adults with adult so	ons/daughters)			
	Number of Households	98	632			
	Total Number of People	99	654			
14	# of People age 18-24	6	3			
15	# of People age 25 or older	93	651			
	# of Persons who were Chronically Homeless at entry	_				
16	(have a disability AND were homeless for at least 1 year or had 4 episodes	5	466			
	in 3 years)					
47	Gender	26	420*			
	Female	36	128*			
	Male	63	336*			
_	Transgender: male to female	0	1*			
	Transgender: female to male	0	0*			
	eholds of <u>Only</u> Children ( <u>all</u> members of household are under 18: un heir children, adolescent siblings, etc.)	accompanied children,	, adolescent parents			
21	Number of Households	0	0			
	Total Number of Children age 17 or younger	0	0			
	Gender					
23	Female	0	0			
	Male	0	0			
_	Transgender: male to female	0	0			
	Transgender: female to male	0	0			
TOTA			<b>,</b>			
	Total People (Rows 2+13+22)	722	989			
	Total People Age 18 and Over (Rows 4+5+13)	361	654			
	Total Formerly Chronically Homeless Persons (Rows 6+16)	5	637			
29	notan officity chronically notheless reisolis (NOWS 0+10)	J	057			

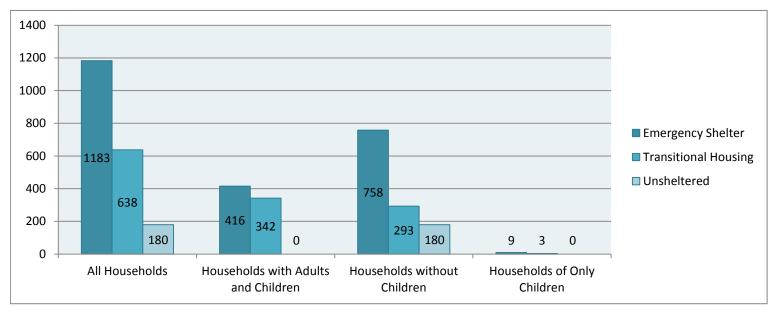
Subp	opulations: How many <u>adults</u> are:		
30	Seriously Mentally III	17	347
31	Substance Use Disorder	22	232
32	Persons with HIV/AIDS	1	52
33	Victims of Domestic Violence (optional)	46	22
34	Veterans	30	23
How	many <u>adults</u> were discharged from the following systems within 30	days of becoming hom	eless?
35	Criminal Justice System (jails, prisons)	0	0
36	Behavioral Health System (mental health/substance use)	0	0
37	Health Care System (hospitals)	0	0

\*Because the HUD-VASH program did not submit full demographic information, the rows marked with an asterisk (\*) will not add up to the total number of people.

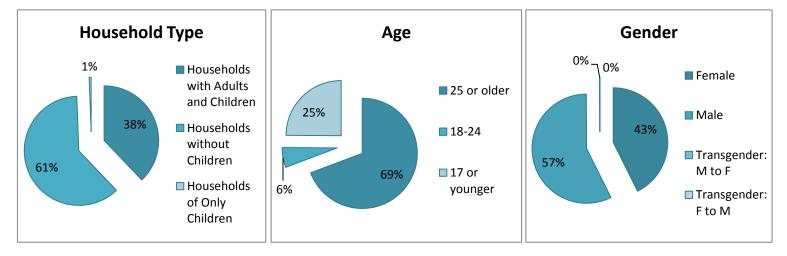
SUMMARY OF HOMELESS COUNT			
	Number of people	Percentage of total homeless population	
Total homeless people	2001	100%	
People in emergency shelter	1183	59%	
People in transitional housing	638	32%	
People who were unsheltered	180	9%	
AGE & HOUSEHOLD TYPE			
Adults in families with children	272	14%	
Children in families	486	24%	
Adults in households without children	1231	62%	
Children in households without adults	12	1%	
YOUTH (under age 25)			
Total people in youth households	85	4%	
People in parenting youth households	0	0%	
Unaccompanied youth	85	4%	
VETERANS			
Total people in veteran households	195	10%	
Total veterans	185	9%	
Veterans in families with children	4	0%	
Veterans in households without children	181	9%	
CHRONICALLY HOMELESS PEOPLE			
Total chronically homeless people	280	14%	
Chronically homeless people in families with children	23	1%	
Chronically homeless adults without children	257	13%	
SUBPOPULATIONS			
Adults with a serious mental illness	379	19%	
Adults with a substance use disorder	290	14%	
Adults with HIV/AIDS	30	1%	
Adults who are victims of domestic violence	119	6%	

## 2015 Point-in-Time Count Data: Charlotte/Mecklenburg Continuum of Care

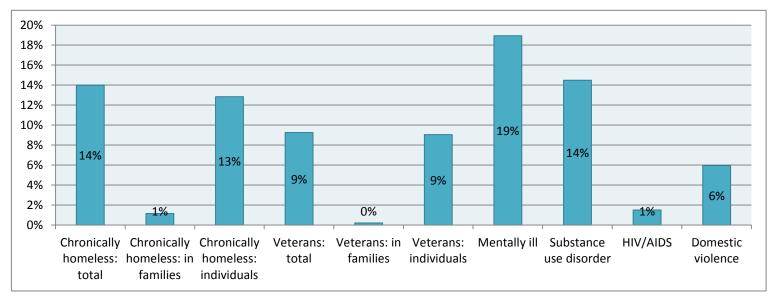
#### 2015 Homeless Count by Living Situation



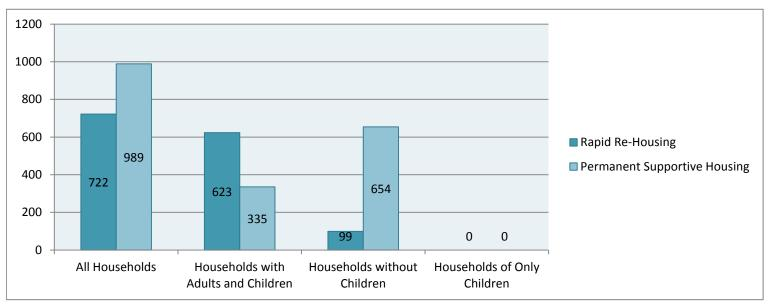
#### **2015 Homeless Count Demographics**



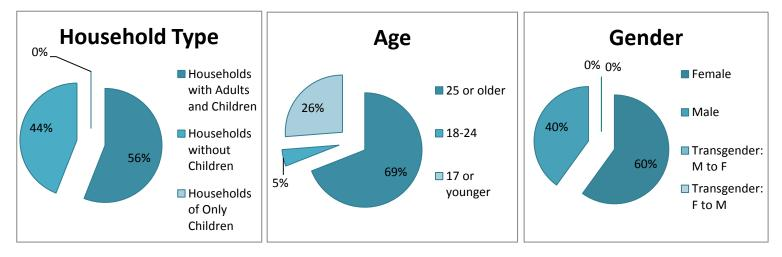
#### **2015 Homeless Count Subpopulations**







#### **2015 Permanent Housing Count Demographics**



#### **2015 Permanent Housing Count Subpopulations**

