### CONTINUUM OF CARE: HOMELESS COUNT Emergency Shelters, Transitional Housing, and Unsheltered Count North Carolina Point-in-Time Count: January 28, 2015

CoC INFORMATION				
Continuum of Care: North Carolina Balance of State CoC				
Counties covered in this report: Alamance, Alexander, Anso	n, Beaufort, Bertie, Bladen, Burke, Cabarrus, Caldwell,			
Camden, Carteret, Caswell, Catawba, Chatham, Cherokee, C	Chowan, Clay, Columbus, Craven, Currituck, Dare, Davidson,			
Davie, Duplin, Edgecombe, Franklin, Gates, Graham, Granvi	lle, Greene, Halifax, Harnett, Haywood, Henderson,			
Hertford, Hoke, Hyde, Iredell, Jackson, Johnston, Jones, Lee	, Lenoir, Macon, Madison, Martin, McDowell, Montgomery,			
Moore, Nash, Northampton, Onslow, Pamlico, Pasquotank,	Perquimans, Person, Pitt, Polk, Randolph, Richmond,			
Robeson, Rockingham, Rowan, Rutherford, Sampson, Scotla	and, Stanly, Stokes, Surry, Swain, Transylvania, Tyrell,			
Union, Vance, Warren, Washington, Wayne, Wilson, Yadkin				
Date of Count:	January 28, 2015			
Contact Person: Nancy Holochwost				
Phone:	919-755-4393			
Email: nancy@ncceh.org				

TOTAL HOMELESS COUNT (all people)								
		Emergency & Seasonal	Transitional Housing	Unsheltered	TOTAL			
Hous	seholds with Adults <u>and</u> Children (adults and children v	who are togeth	er on the night	t of the count)				
1	1 Number of Households 222 88 38 348							
2	Total Number of People	702	287	110	1099			
3	# of People age 17 or younger	434	188	63	685			
4	# of People age 18-24	56	12	7	75			
5	# of People age 25 or older	212	87	40	339			
	# of People in Chronically Homeless Families (head of household has a disability AND has been homeless for at least 1 year or has had 4 episodes in last 3 years)	31		19	50			
7	# of Households that are Chronically Homeless	12		7	19			
	Gender (adults and children)							
8	Female	465	172	76	713			
9	Male	237	115	34	386			
10	Transgender: male to female	0	0	0	0			
11	Transgender: female to male	0	0	0	0			
	Ethnicity (adults and children)							
12	Non-Hispanic/Non-Latino	631	262	96	989			
13	Hispanic/Latino	71	25	14	110			
	Race (adults and children)							
14	White	266	92	46	404			
15	Black or African-American	311	176	59	546			
	Asian	9	2	0	11			
17	American Indian or Alaska Native	75	3	2	80			
18	Native Hawaiian or Other Pacific Islander	3	0	3	6			
19	Multiple Races (also indicate races in rows 14-18)	38	14	0	52			

	TOTAL HOMELESS COUNT continued				
		Emergency & Seasonal	Transitional Housing	Unsheltered	TOTAL
Hou	seholds without Children (single adults, adult couples	without childre	n, adults with	adult sons/dau	ghters)
20	Number of Households	1104	237	500	1841
21	Total Number of People	1117	246	534	1897
22	# of People age 18-24	115	14	58	187
23	# of People age 25 or older	1002	232	476	1710
24	# of People who are Chronically Homeless (have a disability AND have been homeless for at least 1 year or have had 4 episodes in last 3 years)	145		165	310
- 25	Gender	205	00	121	C1.4
	Female	395	88	131	614
	Male	722	158	402	1282
	Transgender: male to female	0	0	1	1
	Transgender: female to male Ethnicity	0	0	0	0
	Non-Hispanic/Non-Latino	1094	236	468	1798
30	Hispanic/Latino	23	10	66	99
	Race				
31	White	620	112	326	1058
32	Black or African-American	441	127	188	756
33	Asian	22	0	1	23
34	American Indian or Alaska Native	8	3	15	26
35	Native Hawaiian or Other Pacific Islander	3	0	0	3
	Multiple Races (also indicate races in rows 31-35)	23	4	4	31
	seholds of <u>Only</u> Children ( <u>all</u> members of household a	re under 18: una	accompanied c	hildren, adoles	cent parents
and	their children, adolescent siblings, etc.)				
37	Number of Households	8	1	16	25
38	Total Number of Children age 17 or younger	8	1	16	25
	Gender				
39	Female	4	1	6	11
40	Male	4	0	10	14
41	Transgender: male to female	0	0	0	0
42	Transgender: female to male	0	0	0	0
	Ethnicity				
43	Non-Hispanic/Non-Latino	7	1	14	22
44	Hispanic/Latino	1	0	2	3
	Race				
45	White	6	1	11	18
46	Black or African-American	2	0	5	7
47	Asian	0	0	0	0
48	American Indian or Alaska Native	0	0	0	0
49	Native Hawaiian or Other Pacific Islander	0	0	0	0
50	Multiple Races (also indicate races in rows 45-49)	0	0	0	0
тот	ALS				
51	Total Homeless People (Rows 2+21+38)	1827	534	660	3021
	Total People Age 18 and Over (Rows 4+5+21)	1385	345	581	2311
	Total Chronically Homeless People (Rows 6+24)	176		184	360

	HOMELESS SUBPOPULATION COUNT (adults only)				
		Emergency & Seasonal	Transitional Housing	Unsheltered	TOTAL
SUB	POPULATIONS: How many <u>adults</u> are:				
54	Seriously Mentally III	245	46	135	426
55	Substance Use Disorder	286	110	119	515
56	Persons with HIV/AIDS	4	1	2	7
57	Victims of Domestic Violence (optional)	325	41	56	422
DISC	HARGES: How many <u>adults</u> were discharged from the	following place	s within 30 day	ys of becoming	homeless?
58	Criminal Justice System (jails, prisons)	58	9	32	99
59	Behavioral Health (mental health/substance use)	47	15	17	79
60	Health Care System (hospitals)	30	5	15	50

VETERAN SUBPOPULATION COUNT:					
Ou	it of the total households, please list the following in	nformation fo Emergency & Seasonal	r <u>households</u> Transitional Housing	that included Unsheltered	<u>a veteran</u> . TOTAL
Veter	an Households with Adults and Children (adults and child		,	night of the co	unt)
	Number of Households	2	1	0	3
	Fotal Number of People	5	4	0	9
	Total Number of Veterans	2	1	0	3
	# of People in Chronically Homeless Families	_	-	0	
64 (	head of household has a disability <b>AND</b> has been homeless for at least 1 year or has had 4 episodes in last 3 years)	0		0	0
65 i	# of Households that are Chronically Homeless	0		0	0
(	Gender (veterans only)				
66 I	Female	2	1	0	3
67 I	Vale	0	0	0	0
68	Transgender: male to female	0	0	0	0
69	Transgender: female to male	0	0	0	0
-	Ethnicity (veterans only)				
70 I	Non-Hispanic/Non-Latino	2	1	0	3
	Hispanic/Latino	0	0	0	0
_	Race (veterans only)				
	White	1	0	0	1
73 I	Black or African-American	1	1	0	2
74	Asian	0	0	0	0
75	American Indian or Alaska Native	0	0	0	0
76 I	Native Hawaiian or Other Pacific Islander	0	0	0	0
77 I	Multiple Races (also indicate races in rows 72-76)	0	0	0	0
Veter	an Households <u>without</u> Children (single adults, adult cou	ples without cl	nildren, adults	with adult son/	daughters)
78 I	Number of Households	91	5	37	133
79	Total Number of People	93	5	42	140
80	Total Number of Veterans	91	5	38	134
81 ( 	# of People who are Chronically Homeless have a disability AND have been homeless for at least 1 year or have had 4 episodes in last 3 yrs)	15		23	38
	Gender (veterans only)				
	Female	3	2	1	6
	Vale	88	3	37	128
	Transgender: male to female	0	0	0	0
	Transgender: female to male	0	0	0	0
	Ethnicity (veterans only)				
86 I	Non-Hispanic/Non-Latino	87	5	37	129
87 I	Hispanic/Latino	4	0	1	5
	Race (veterans only)				
88	White	42	2	24	68
89 I	Black or African-American	47	3	12	62
90	Asian	0	0	0	0
91	American Indian or Alaska Native	0	0	1	1
92 I	Native Hawaiian or Other Pacific Islander	0	0	0	0
93 I	Multiple Races (also indicate races in rows 88-92)	2	0	1	3

# YOUTH SUBPOPULATION COUNT: Out of the total households, please list the following information for <u>households composed entirely of youth</u> (all people in the household are <u>age 24 or younger</u>).

		Emergency &	Transitional		70741
		Seasonal	Housing	Unsheltered	TOTAL
94	Total Number of Households	147	18	68	233
95	Number of Parenting Youth Households	35	3	1	39
95	(parent/guardian age 24 or younger, with children present)	55	5	T	59
	Number of Unaccompanied Youth Households				
96	(one or more people age 24 or younger without their	112	15	67	194
	parent/guardian present)				
	Total Number of People	213	24	70	307
98	Number of People in Parenting Youth Households	97	9	3	109
99	Number of Parenting Youth (=a parent 24 or younger)	40	3	1	44
100	Number of Parenting Youth age 17 or younger	0	0	0	0
101	Number of Parenting Youth age 18-24	40	3	1	44
102	Number of Children with Parenting Youth	57	6	2	65
102	(child 17 or younger with parent(s) 24 or younger)	57	0	۷	05
103	Number of Unaccompanied Youth	116	15	67	198
105	(age 24 or younger without their parent/guardian present)	116	15	07	198
104	Number of Unaccompanied Children 17 or younger	8	1	16	25
105	Number of Unaccompanied Young Adults age 18-24	108	14	51	173
	Gender (parenting youth & unaccompanied youth only)				
106	Female	80	9	17	106
107	Male	76	9	51	136
108	Transgender: male to female	0	0	0	0
109	Transgender: female to male	0	0	0	0
	Ethnicity (parenting youth & unaccompanied youth only)				
110	Non-Hispanic/Non-Latino	148	14	66	228
_	Hispanic/Latino	8	4	2	14
	Race (parenting youth & unaccompanied youth only)				
112	White	91	11	47	149
113	Black or African-American	59	6	20	85
114	Asian	1	0	0	1
115	American Indian or Alaska Native	3	0	1	4
116	Native Hawaiian or Other Pacific Islander	1	0	0	1
117	Multiple Races (also indicate races in rows 112-116)	1	1	0	2

### CONTINUUM OF CARE: PERMANENT HOUSING COUNT

## Rapid Re-Housing and Permanent Supportive Housing

North Carolina Point-in-Time Count: January 28, 2015

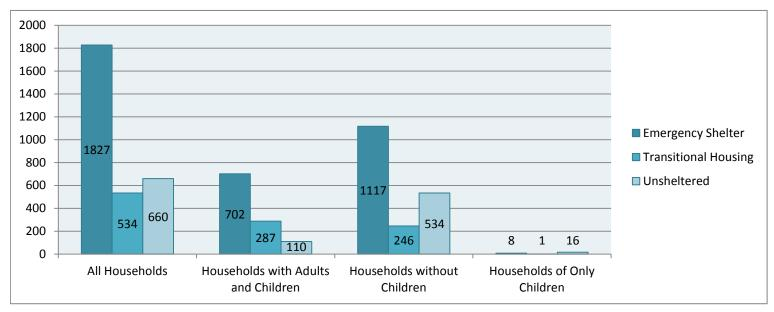
PERMANENT HOUSING COUNT of FORMERLY HOMELESS PEOPLE			
			Permanent
		Rapid Re-Housing	Supportive Housing
	eholds with Adults <u>and</u> Children (adults and children who are togeth		count)
	Number of Households	52	271
2 T	Total Number of People	186	861
3 #	# of People age 17 or younger	118	518
4 #	# of People age 18-24	7	57
5 #	# of People age 25 or older	61	286
6 (	# of Persons in Chronically Homeless Families at entry head of household has a disability AND has been homeless for at least 1	18	198
#	year or has had 4 episodes in last 3 years) # of Households that were Chronically Homeless at entry head of household has a disability <b>AND</b> has been homeless for at least 1	4	62
y	year or has had 4 episodes in last 3 years)		
	Gender (adults and children) Female	100	F10
	-emale Viale	109	510
		77	351
	Transgender: male to female	0	0
	Transgender: female to male	0	0
	eholds <u>without</u> Children (single adults, adult couples without childre	- -	
	Number of Households	42	548
	Total Number of People	50	592
	# of People age 18-24	5	22
	# of People age 25 or older	45	570
16 (	# of Persons who were Chronically Homeless at entry have a disability AND were homeless for at least 1 year or had 4 episodes	10	156
	n 3 years)		
	Gender	10	202
	Female	16	292
	Male	34	300
	Transgender: male to female	0	0
	Transgender: female to male	0	0
	cholds of <u>Only</u> Children ( <u>all</u> members of household are under 18: un neir children, adolescent siblings, etc.)	accompanied children	, adolescent parents
21	Number of Households	0	0
22 T	Total Number of Children age 17 or younger	0	0
C	Gender		
23 F	Female	0	0
24	Vale	0	0
25 T	Transgender: male to female	0	0
	Fransgender: female to male	0	0
ΤΟΤΑΙ		•	
27 1	Fotal People (Rows 2+13+22)	236	1453
	Fotal People Age 18 and Over (Rows 4+5+13)	118	935
	Total Formerly Chronically Homeless Persons (Rows 6+16)	28	354

Subpopulations: How many <u>adults</u> are:					
30	Seriously Mentally III	16	585		
31	Substance Use Disorder	11	187		
32	Persons with HIV/AIDS	0	14		
33	Victims of Domestic Violence (optional)	29	115		
34	Veterans	19	98		
How	many $\underline{adults}$ were discharged from the following systems within 30	days of becoming hom	eless?		
35	Criminal Justice System (jails, prisons)	4	1		
36	Behavioral Health System (mental health/substance use)	3	3		
37	Health Care System (hospitals)	0	0		

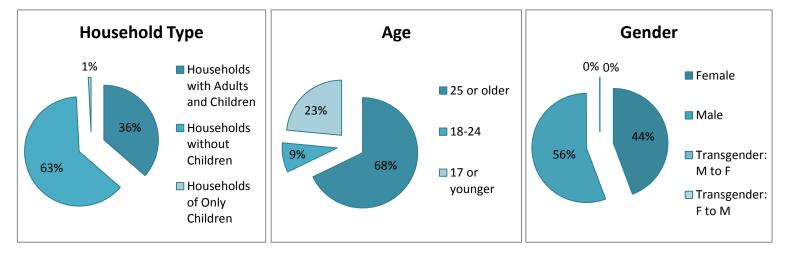
SUMMARY OF HOMELESS COUNT			
	Number of people	Percentage of total homeless population	
Total homeless people	3021	100%	
People in emergency shelter	1827	60%	
People in transitional housing	534	18%	
People who were unsheltered	660	22%	
AGE & HOUSEHOLD TYPE			
Adults in families with children	414	14%	
Children in families	685	23%	
Adults in households without children	1897	63%	
Children in households without adults	25	1%	
YOUTH (under age 25)	·		
Total people in youth households	307	10%	
People in parenting youth households	109	4%	
Unaccompanied youth	198	7%	
VETERANS			
Total people in veteran households	149	5%	
Total veterans	137	5%	
Veterans in families with children	3	0%	
Veterans in households without children	134	4%	
CHRONICALLY HOMELESS PEOPLE			
Total chronically homeless people	360	12%	
Chronically homeless people in families with children	50	2%	
Chronically homeless adults without children	310	10%	
SUBPOPULATIONS			
Adults with a serious mental illness	426	14%	
Adults with a substance use disorder	515	17%	
Adults with HIV/AIDS	7	0%	
Adults who are victims of domestic violence	422	14%	

### 2015 Point-in-Time Count Data: Balance of State Continuum of Care

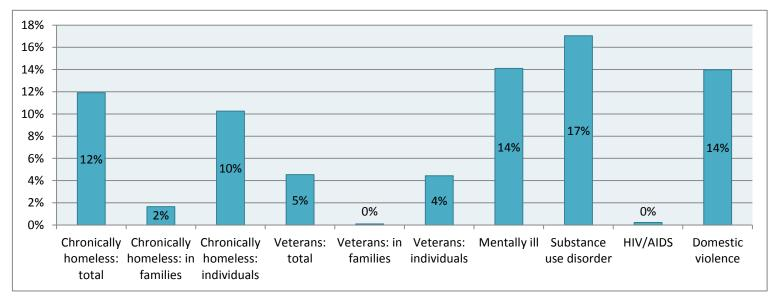
#### 2015 Homeless Count by Living Situation



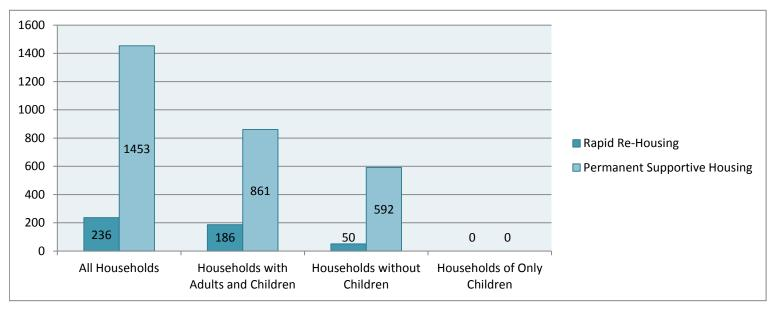
#### **2015 Homeless Count Demographics**



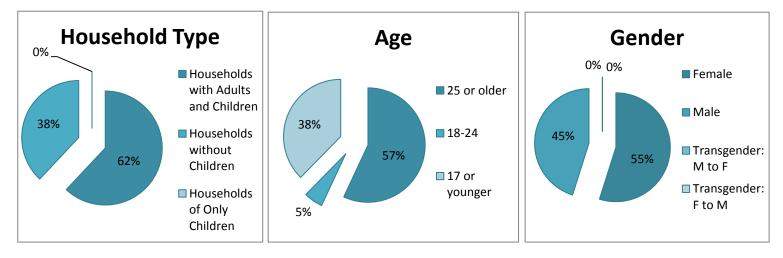
#### **2015 Homeless Count Subpopulations**



#### 2015 Permanent Housing Count by Living Situation



#### 2015 Permanent Housing Count Demographics



#### **2015 Permanent Housing Count Subpopulations**

