



Agenda

- Coordinated Entry Overview
- HMIS Data Flow/Sharing
- Data Entry
 - Current Living Situation
 - VI-SPDATS
 - Coordinated Entry Data Elements



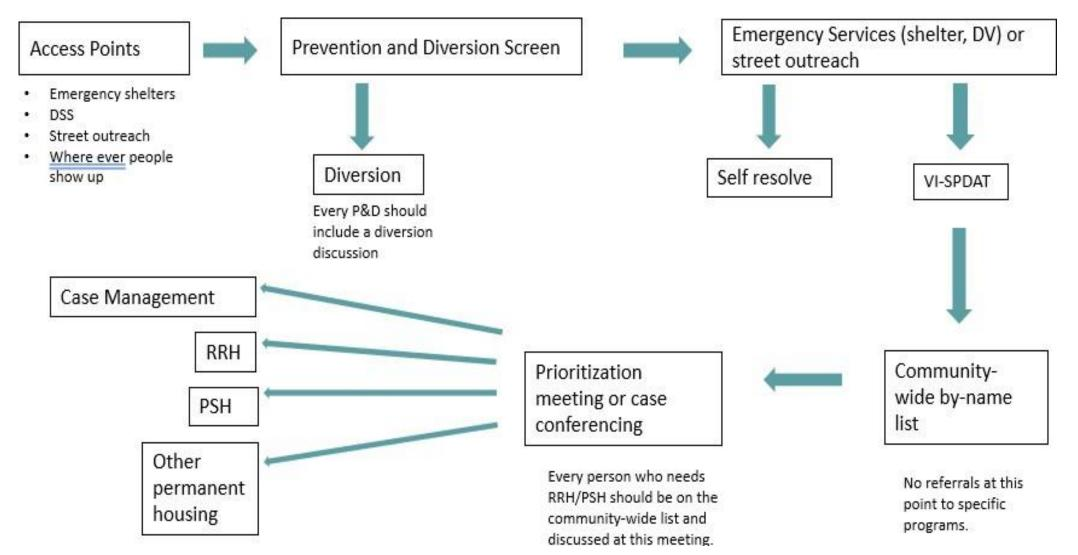


What is Coordinated Entry? (a refresher)

- Streamlines referrals between service providers.
- Common assessment tool to prioritize scarce resources.
- Organizes separate agencies into a cohesive system with shared goals and processes



Coordinated Entry Overview





Why are Front Doors so important?

"Front Door" providers are critical to making CE work

- Front Door = Emergency Shelter, Outreach, Transitional Housing, where folks come into our homeless system
- Conduct a majority of VI-SPDATs
- Understand client needs in depth
- Can help establish eligibility for permanent housing
- Help people find housing without CoC/ESG resources
- Data on BNL only as accurate as data in HMIS




HMIS By-Name List

CE Leads can pull this report from HMIS

- Tracks everyone that is literally homeless in the community in HMIS
- Can automatically pull in HMIS information for use in case conferencing
- Can see who doesn't have a VI-SPDAT but needs one
- Used to prioritize people for the next available housing slot
- Makes sure folks get housed





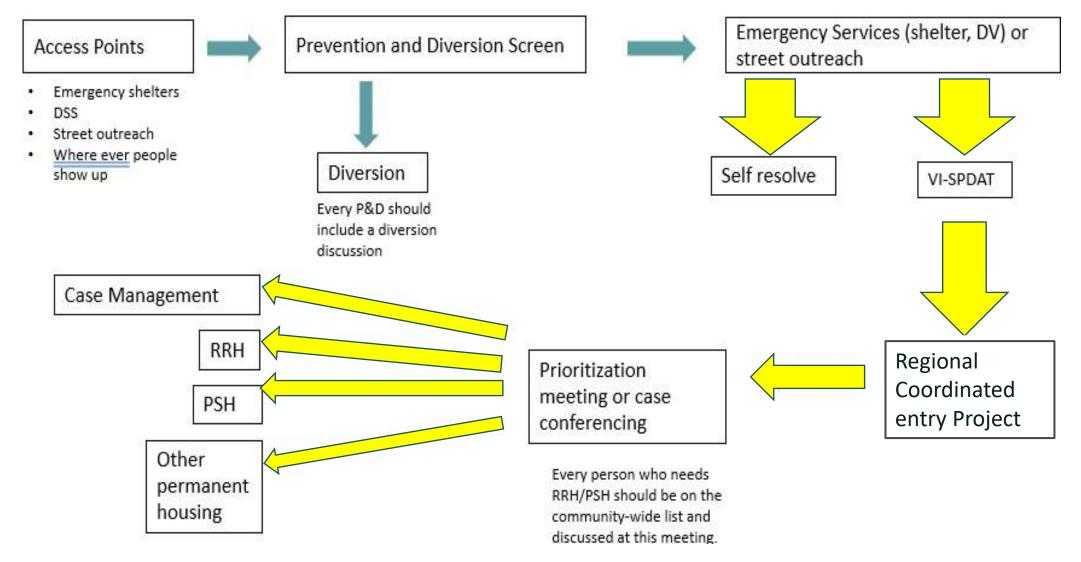
How is HMIS data sharing set-up?

BoS Coordinated Entry flow currently uses targeted one way sharing instead of community wide sharing

- Front door providers share entry/exit, demographic and contact information with Regional CE projects
- Data shared to CE projects pulls on BNL and other reports and is added to by the users that have access to the CE projects
- CE projects share referral information with Housing Providers
- Housing Providers share project and date information only with CE projects



Coordinated Entry Overview (with sharing)







No extra entries projects!!

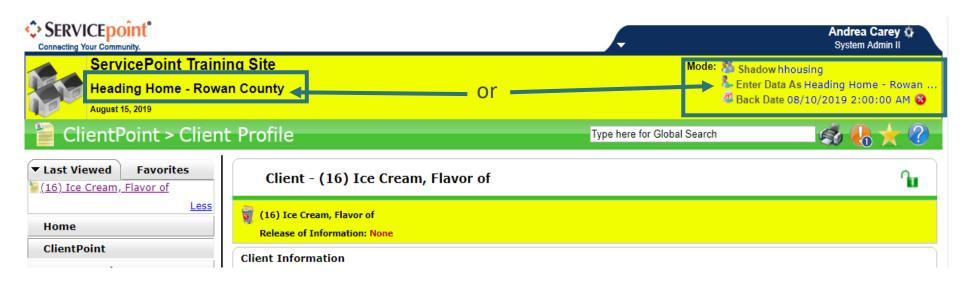
- Front door providers don't need to do extra entries outside of their front door entries to contribute to CE or add folks to the By-Name List
- CE leads are able to automatically pull folks in the front door projects onto the By Name List and do CE entries for them
- Just need to make sure you are collecting/entering the helpful data



For Data Entry: Remember to check EDA and Back Date mode!

Make sure you are in:

- Enter Data As mode for the appropriate project
- Back Date is set too

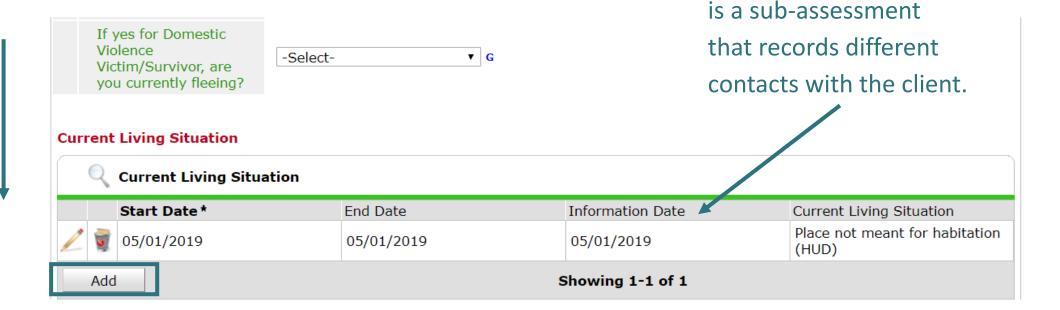




Current Living Situation

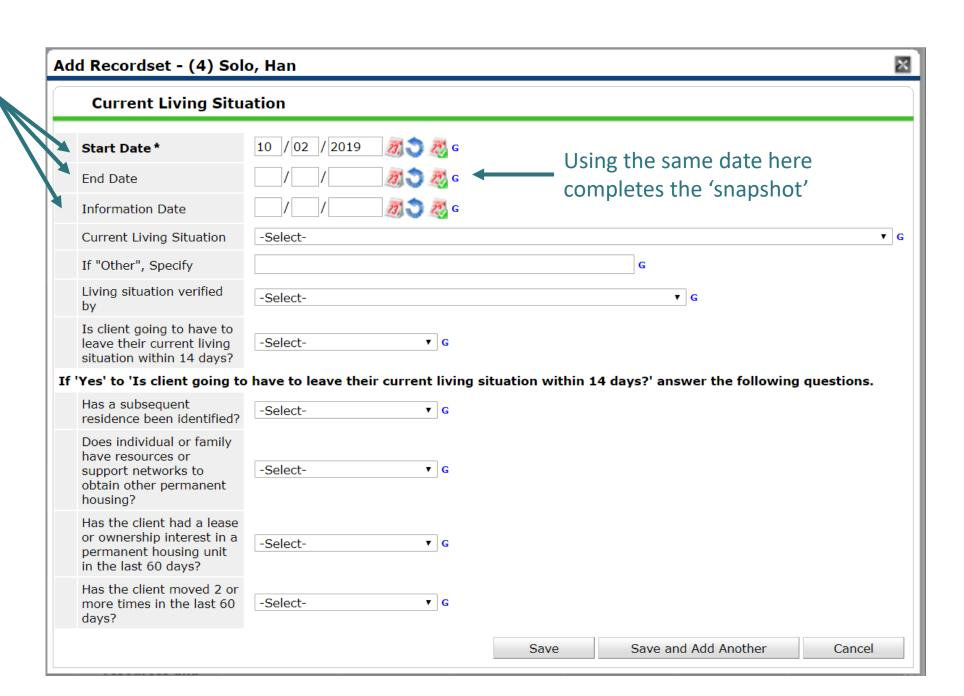
Entered at all stages (start, interim and exit) and at each contact(outreach)

- Scroll to Current Living Situation section and click Add

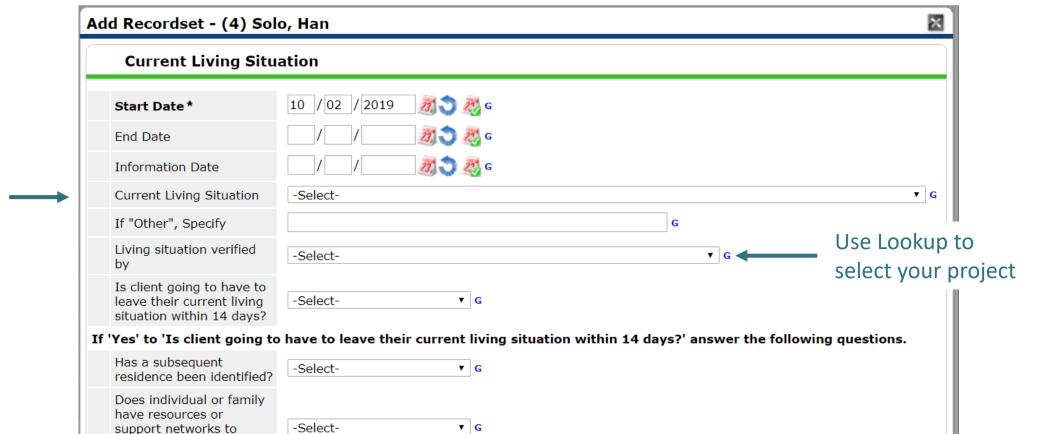




All Dates are the date of your data collection







▼ G

▼ G

Save

Save and Add Another

Just like Prior Living Situation!

obtain other permanent

Has the client had a lease or ownership interest in a

permanent housing unit in the last 60 days?

Has the client moved 2 or

more times in the last 60

-Select-

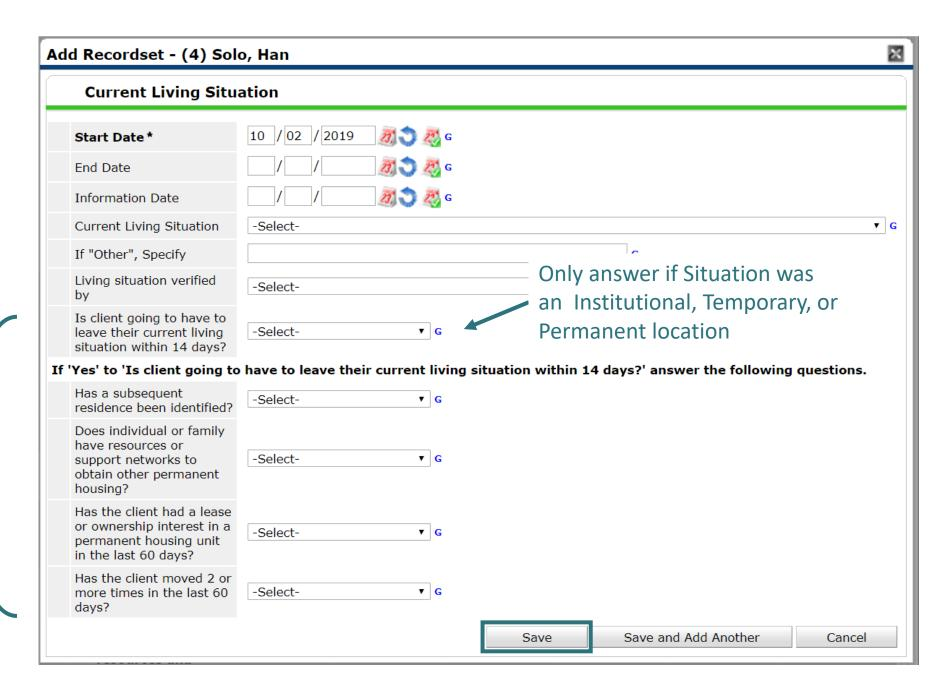
-Select-

housing?

days?



Cancel



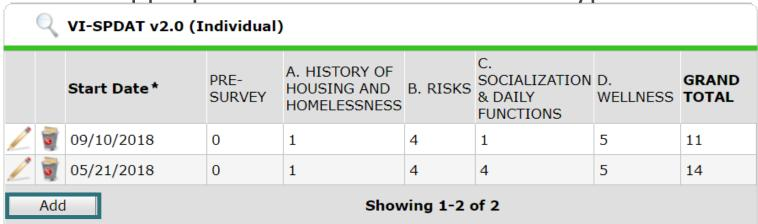


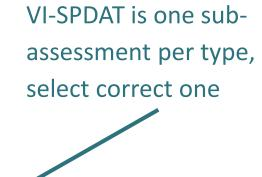


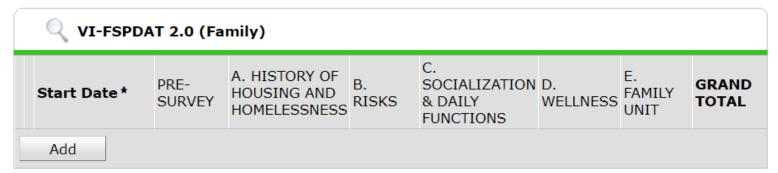
VI-SPDAT Assessment

Usually done after 14 days homeless so often on interim but can be on start usually only for outreach

Scroll to appropriate VI-SPDAT Assessment Type and click Add

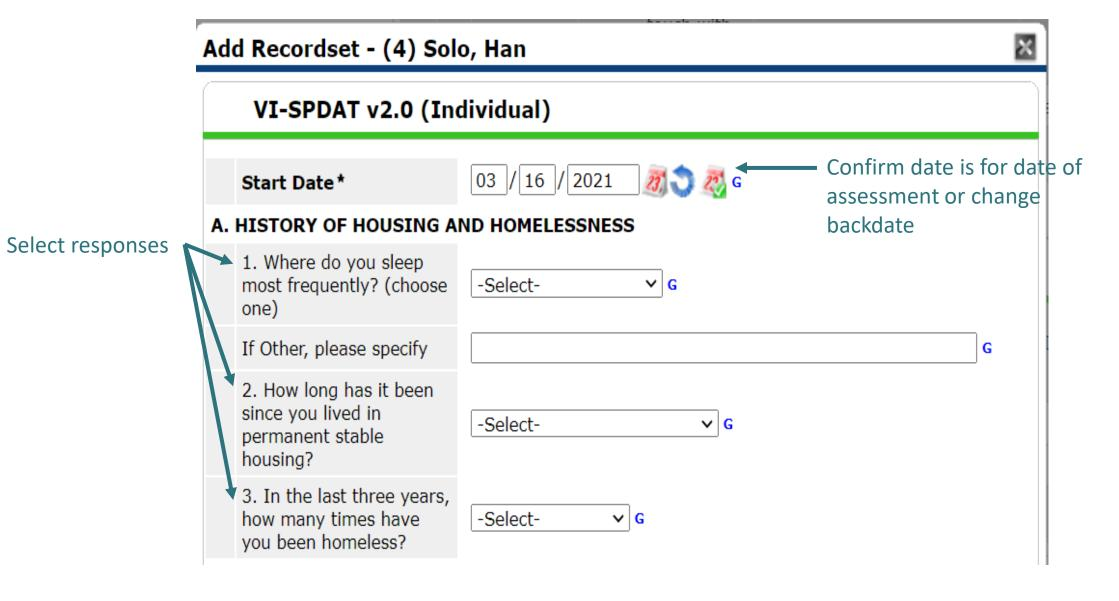








VI-SPDAT Assessment





VI-SPDAT Assessment

PRE-SURVEY A. HISTORY OF HOUSING You can use AND HOMELESSNESS Calculate if you B. RISKS want C. SOCIALIZATION & DAILY FUNCTIONS Only after all questions are D. WELLNESS answered hit Save Calculate **GRAND TOTAL** Save and Add Another Save Cancel



Coordinated Entry Assessment

Complete whenever applicable assessment is done

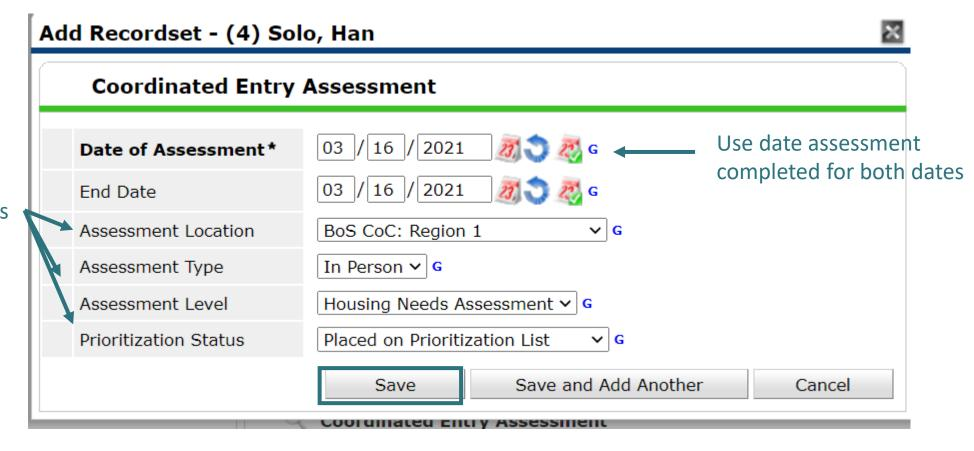
- Crisis Needs Assessment = Prevention and Diversion Screen
- Housing Needs Assessment = VI-SPDAT Assessment
- Scroll to Coordinated Entry Assessment (below VI-SPDAT) and click Add

Coordinated Entry Assessment											
		Date of * Assessment	End Date	Assessment Location	Assessment Type	Assessment Level	Prioritization Status				
	9	09/23/2020	09/23/2020	BoS CoC: Region 5	In Person	Housing Needs Assessment	Placed on Prioritization List				
	0	07/24/2020	07/24/2020	Orange CoC: CEF	Phone	Housing Needs Assessment	Placed on Prioritization List				
	o l	08/21/2018	08/21/2018	2-1-1	Phone	Housing Needs Assessment	Placed on Prioritization List				
Add Showing 1-3 of 3											

Coordinated Entry
Assessment is a subassessment that records
different assessment
with the client.



Coordinated Entry Assessment



Select responses



Coordinated Entry Event

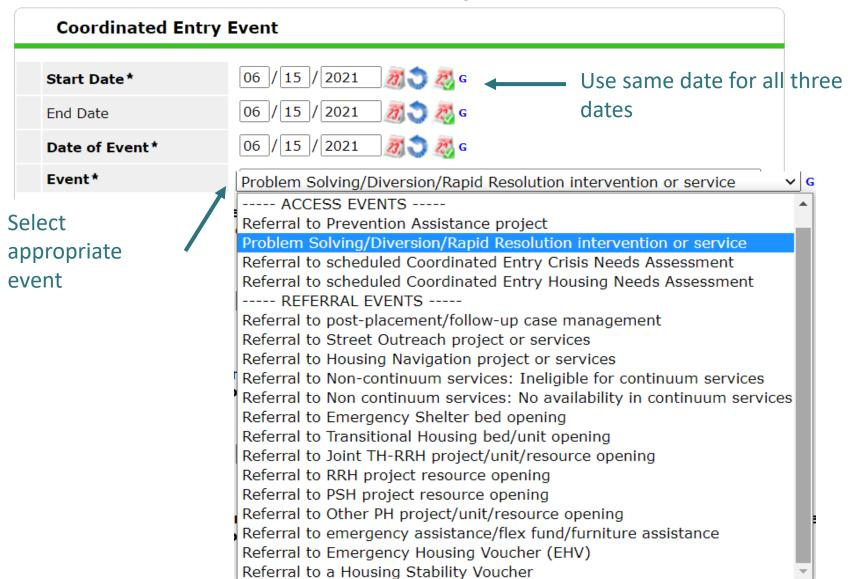
Complete whenever applicable event happens(see picklist)

Scroll to Coordinated Entry Event (very bottom of assessment) and click Add

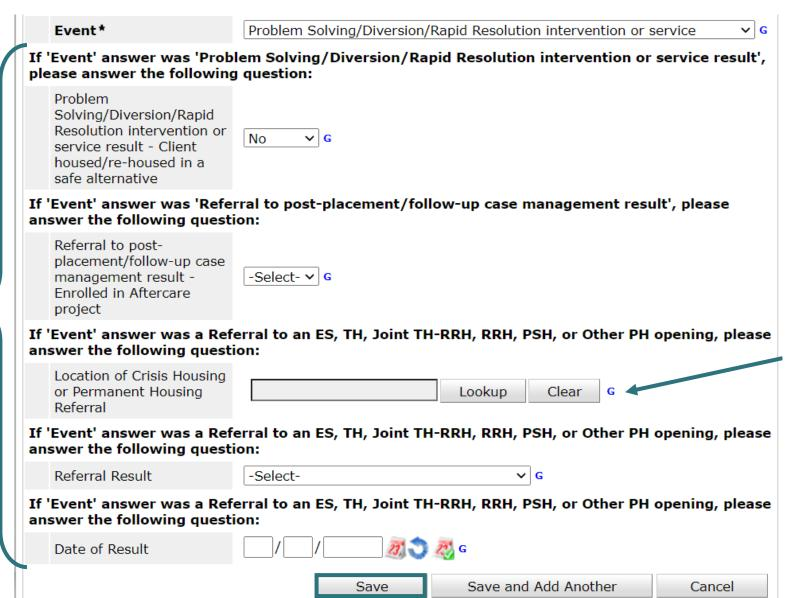
	Start Date *	Date of Event *	Event *	Referral Result	Date of Result	
•	09/24/2020	09/24/2020	Referral to Other PH project/unit/resource opening	Successful referral: client accepted	02/02/2021	Coordinated Entry Ever is a sub-assessment
	09/24/2020	09/24/2020	Referral to PSH project resource opening	Successful referral: client accepted		that records different
	09/24/2020	09/24/2020	Referral to RRH project resource opening	Successful referral: client accepted		events the client
	09/24/2020	09/24/2020	Referral to Joint TH-RRH project/unit/resource opening			experiences.
	09/24/2020	09/24/2020	Referral to Transitional Housing bed/unit opening			



Coordinated Entry Event







Reply to relevant

follow-up

questions

Use lookup to select applicable project





Things to remember:

- If folks self-resolve their homelessness quickly (within 14 days) they don't need a VI-SPDAT or to go through the CE process
- Please complete and enter VI-SPDATs in HMIS on all households that are literally homeless longer than 14 days
- If they are staying at your emergency shelter or other residential project that is their Current Living Situation, not where they stayed last night or before they came to your bed
- Complete CE Assessments and Events as they happen, no need to force or add things if something didn't happen (no assessment or event)



hello@ncceh.org 919.755.4393

Contact NCCEH Data Center Help Desk

hmis@ncceh.org 919.410.6997





@NCHomelessness



nc_end_homelessness



