

January 2020

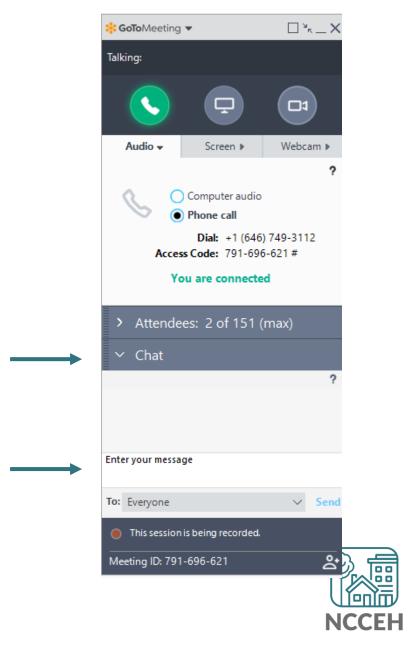


Welcome

Reminders

Your line is muted. We will unmute the line during Q&A pauses.

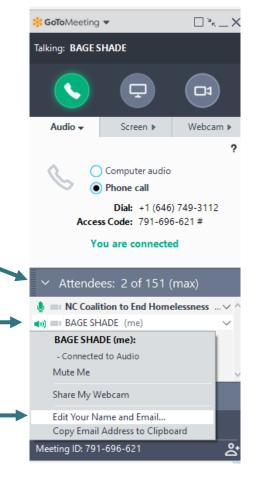
The chat box is available.

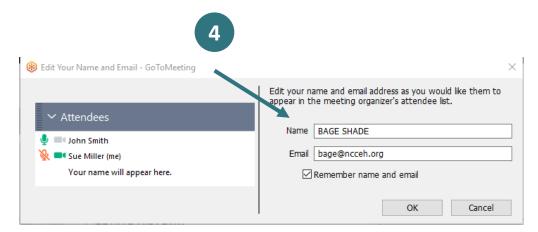


Make sure you're counted!

Enter your name(s) so we know you are here.

- Click Attendees
- 2 Click on (me)
- 3 Click Edit your Name and Email...









January 2020



Pre-Meeting Tip!

What the heck does "When did the client start staying on the streets or in emergency shelters this time" mean?

- In HUD speak: Approximate Date Homelessness Started
- Work with the client to estimate this experience of HUD Category 1 Homelessness
- Help with Chronic Homeless eligibility criteria



Pre-Meeting Tip!

What the heck does "When did the client start staying on the streets or in emergency shelters this time" mean?





Pre-Meeting Tip!

What the heck does "When did the client start staying on the streets or in emergency shelters this time" mean?







Agenda January 2020

System Updates

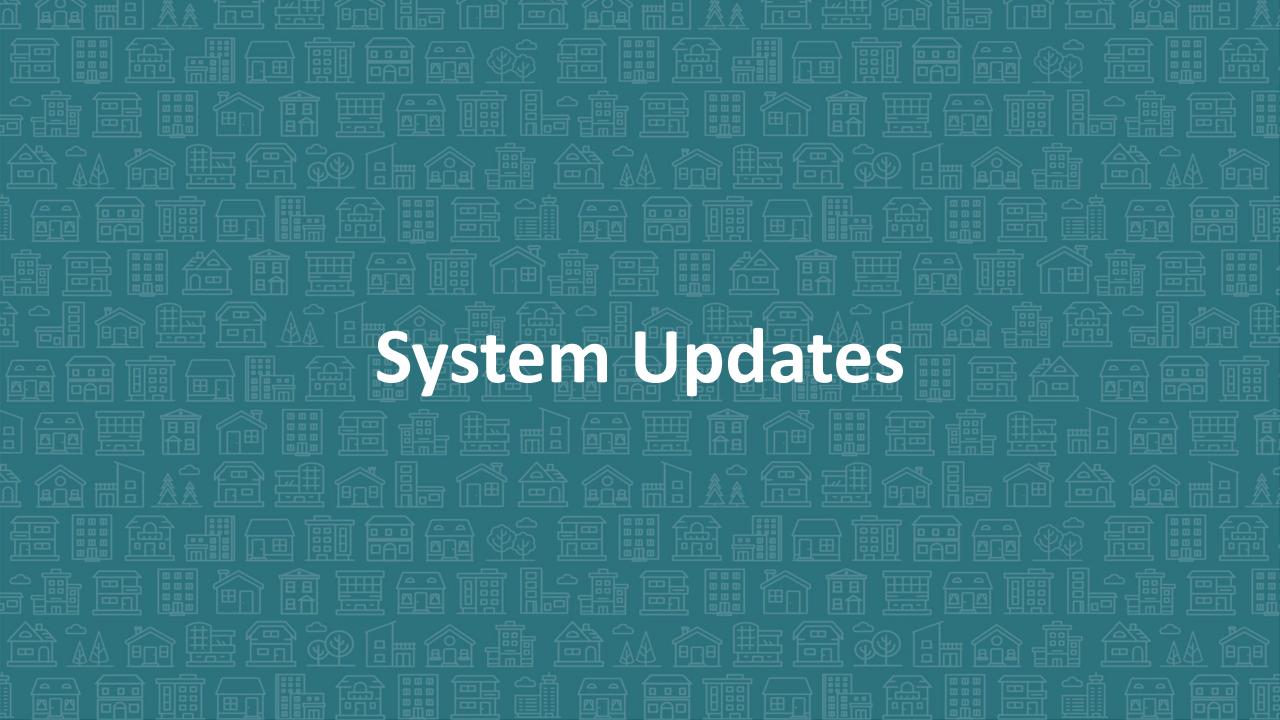
System Performance Measures
Point in Time/Housing Inventory Counts

How can we help?

\$\$\$ Income Changes

What's Next





SPMs Progress so far – THANK YOU!

You have done a TON of work to make sure our community submits complete, accurate, and meaningful data!

SPM Action	Number of Clients
Red Flag Reviewed & Confirmed	344
Red Flag Corrected	742

You have also helped us escalate issues to Measure 7's report!



SPMs Submission Process

- Iterative process back and forth corrections and re-running reports
- Two week focus on one set of corrections
 - ☐ Client Location and NC County of Service
 - ☐ Relationship to Head of Household, Child Alone
 - Move-In Dates and Destination
 - ☐ Entry/Exit Date validation and Level 4 Entries
 - ☐ Annual Assessments
- Data could cover 10/1/2015 9/30/2019



Point in Time & Housing Inventory Count

A one-day count of folks in the community experiencing homelessness and our resources to serve them

For our CoC: January 29, 2020



Point in Time

A one-day count of folks in the community experiencing homelessness

For our CoC: January 29, 2020



Sheltered Count:

Emergency Shelter, Transitional Housing



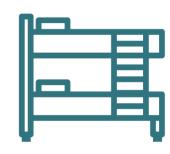
Unsheltered Count:

PIT night and service-based up to 7 days after



Data Collection for Point-in-Time Count





Night of Count: Jan 29 Service Based Counts: Night of Count: Work with NCCEH Data Center to finalize data and submit reports Night of Count: Jan 29 Service Based Counts: Service Based Counts: NCCEH staff ca agency staff to and report data	Sheltered Count			Unsheltered	
Night of Count: Jan 29 Service Based Counts: Night of Count: Work with NCCEH Data Center to finalize data and submit reports Night of Count: Jan 29 Service Based Counts: Service Based Counts: NCCEH staff ca agency staff to and report data		ES + TH	Non-HMIS	HMIS ES + TH	
Jan 29 Service Based Counts: Work with NCCEH Data Center to finalize data and submit reports Service Based Counts: Service Based Counts: and report data	orts*	Aggregate Reports'	Counting Us App	HMIS Reports	Counting Us App
2411 25 1 60 5	gather ata by	NCCEH staff can assi agency staff to gathe and report data by 2/14/20	Jan 29	Center to finalize data	Jan 29

Housing Inventory Count

A one-day count of the shelter and permanent housing resources our community has to serve folks experiencing homelessness

For our CoC: January 29, 2020



Housing Inventory Count:

Emergency Shelter, Transitional Housing, Permanent Housing



How can you prepare for PIT/HIC?

- HMIS Reports will be available to review, correct, and submit in late February or early March
 - More info next month!
- Make sure that new and current clients in January have complete and accurate data!
 - Check your <u>ESG-CAPER</u> and <u>CoC-APR</u> now.
 - Confirm the number of beds and/or units with the <u>Data Center</u>.





*What a great time to review 2019 Calendar Year data!





Income and Non-Cash Benefits

HUD's guidance:

Collect information accurate on the day of the interview (Project Start, Update, or Exit)

Do not record past or future data here

Ask clients to respond to each potential source of income or benefits No documentation needed (for HMIS)



Income and Non-Cash Benefits

HUD's guidance:

Stick to the sources listed

- Lump sum amounts received by a family, such as inheritances, insurance settlements, or proceeds from sale of property, or back pay from Social Security are considered assets, not Income
- Non-Cash Benefits is intended to identify regular, recurrent benefits, not services and/or gifts such as phone cards and vouchers provided by a project



Income Sources



Source of Income	
Earned income (i.e.,	Traditional jobs (est. including tips), contract work, irregular work
employment income)	such as day labor
Unemployment Insurance	Formal benefits from the NC Division of Employment Security
Supplemental Security	Social Security Administration assistance for clients with
Income (SSI)	disabilities OR over 65 based on financial need
Cocial Cocurity Disability	Social Security Administration assistance for clients with
Social Security Disability	disabilities who are "insured" - have worked long enough and paid
Income (SSDI)	into Social Security taxes
VA Service-Connected	Tax-free payment to Veterans who have a disability because of
Disability Compensation	military service (or made worse by service)
VA Non-Service-Connected	Veterans and survivors who are eligible for VA Pension and
Disability Pension	require help due to a disability
Private disability insurance	Market rate income insurance
Worker's Compensation	Employer insurance provided wage replacement

Income Sources



Source of Income		
Temporary Assistance for	Called Work First Family Assistance in North Carolina	
Needy Families (TANF)		
General Assistance (GA)	Called Work First Cash Assistance in North Carolina	
Retirement Income from	Traditional monthly assistance to protect against out living savings	
Social Security	Traditional monthly assistance to protect against out living savings	
Pension or retirement income	Benefits from previous employers	
from a former job		
Child support	Court-ordered payments to a parent	
Alimony or other spousal	Court-ordered payments to a former spouse	
support		
Otlana	Please specify if you think a client has a source of income not	
Other source	referenced above	

Non-Cash Benefits



Source of Non-Cash Benefits		
Supplemental Nutrition Assistance Program (SNAP)	Previously called food stamps and is the largest program in the domestic hunger safety net	
Special Supplemental Nutrition Program for Women, Infants, and Children (WIC)	Food and Nutrition Services from USDA for low-income pregnant, breastfeeding, and non-breastfeeding postpartum women, and to infants and children up to age five	
TANF Child Care services	Child Care subsidies from NC's Work First (TANF) program	
TANF transportation services	May not apply to NC	
Other TANF-funded services	Anything else!	
Other source	Please specify if you think a client has a source of non-cash benefits not referenced above	



What else?

Are there situations that have come up that are not covered here?





(1) Updating Sub-Assessments

After the initial snapshot of a client at Project Start, Health Insurance, Income and Non-Cash Benefits can be changed in these locations

- Interim Updates
- Interim Annual Assessments
- Exit Assessments
- Post-Exit Follow-ups



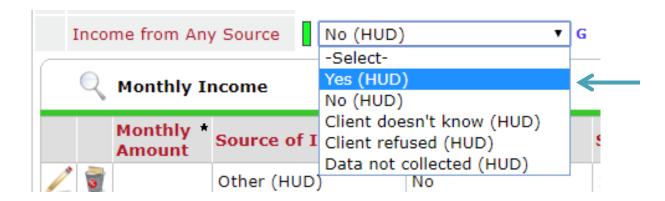
Previous Response	Change or Edit at Update	Action (always check EDA and Backdate)
Gateway = No	Gateway = Yes	Change dropdown to Yes
Gateway = Yes	Gateway = No	Change dropdown to No
Type/Source = No	Type/Source = Yes	Do not edit previous Type/Source. Add new Type/Source as of the Update
Type/Source = Yes	Type/Source = Yes	Edit previous Type/Source and set end-date for day before the Update. Then Add new Type/Source as of the Update
Type/Source = Yes	Type/Source = No	Edit previous Type/Source and set end-date for day before the Update. Then use HUD Verification to set Type/Source to No

Example A

Wilson Smith has no income at project start Oct 31st but has \$734 SSI income at your meeting on Nov 10th.

Steps to Update

- 1. Use Enter Data As for the right project and Backdate to 11/10/17
- 2. Go to Wilson's Entry/Exit tab and Add an Interim Update
- 3. Update the Gateway question to Yes

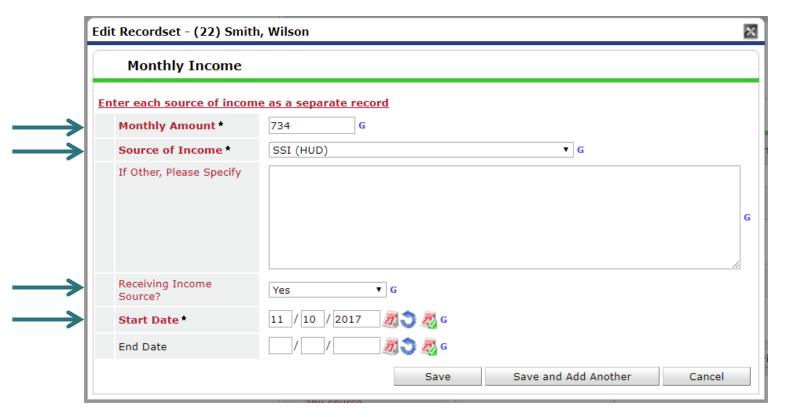




4. Click Add for a new SSI response

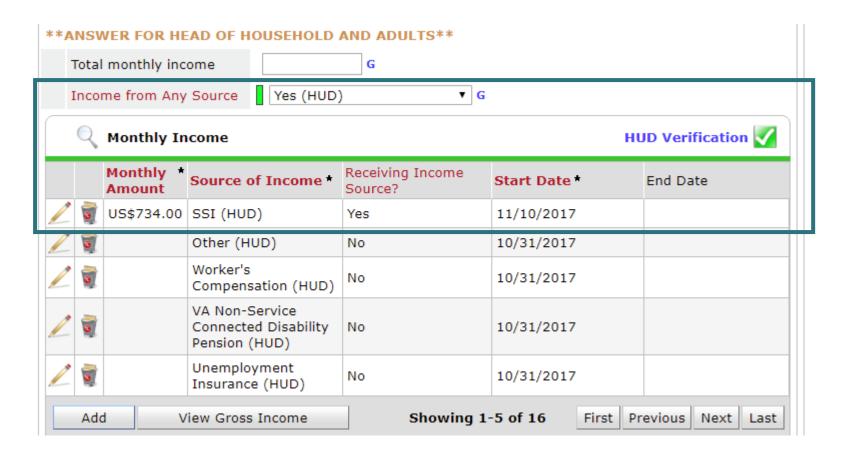


5. Complete Income Source information





 Now check that the Gateway, Sources and HUD Verification all align and are correct



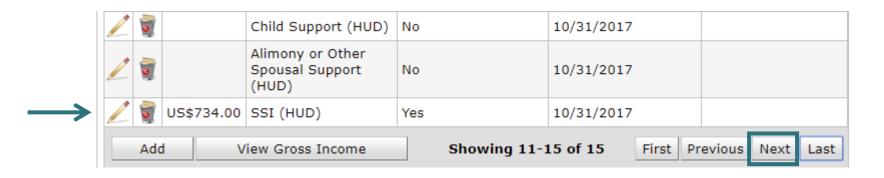


Example B

John Smith is receiving \$734 SSI income at project start Oct 31st but his SSI income has increased to \$786 at your meeting on Nov 10th.

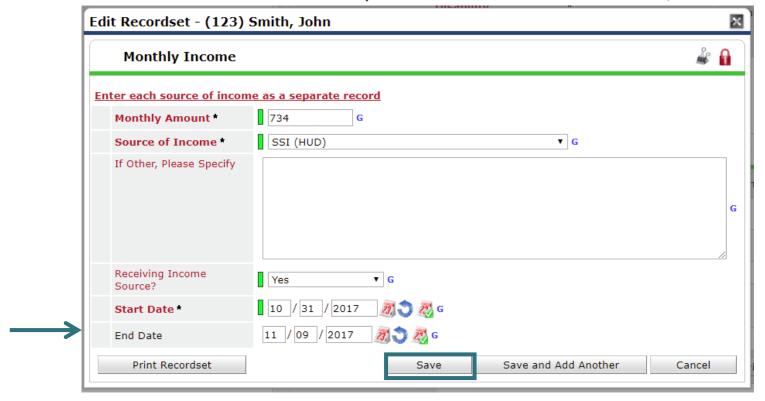
Steps to Update

- 1. Use Enter Data As for the right project and Backdate to 11/10/17
- 2. Go to John's Entry/Exit tab and Add an Interim Update
- 3. Find the SSI Income Source and click the pencil icon to edit





4. Set the end-date to the day before the Backdate mode, Nov 9th



5. Click Add for a new SSI response



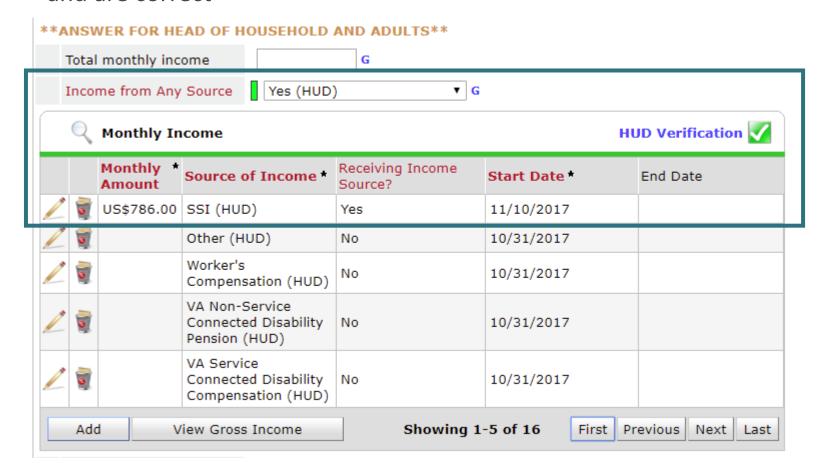


6. Complete Income Source information

e as a separate record		
786 G		
SSI (HUD)	▼ G	
Yes ▼ G		
11 / 10 / 2017 🧖 💸 G		
/ / Ø G		
	786 G SSI (HUD) Yes • G 11 / 10 / 2017	786 G SSI (HUD) G Yes G 11 / 10 / 2017



7. Now check that the Gateway, Sources, and HUD Verification all align and are correct







What's Next Calendar

Due	Report/Event Name
October - February	System Performance Measures Reports
Jan 16 th	NC BoS CoC HMIS Users Meeting
Jan 29 th	Point-in-Time Count night!
January - March	Point in Time / Housing Inventory Count Reports
February 20 th	NC BoS CoC HMIS Users Meeting
May/June	Longitudinal System Analysis Report





hello@ncceh.org 919.755.4393

Contact NCCEH Data Center Help Desk

hmis@ncceh.org 919.410.6997





@NCHomelessness



nc_end_homelessness



