

North Carolina Balance of State Continuum of Care

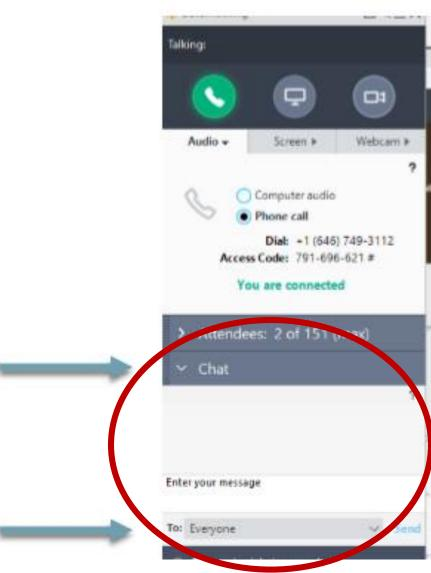
Annual Census: People & Bed Counts for Point-in-Time Count and Housing Inventory Chart

Orientation & Launch

November 6, 2019

Welcome

- Your line is muted to reduce background noise
- We'll unmute the line during Q & A pauses
- The chat box is available we invite you to use it!
 - Chat is a great way to pose a question or share ideas during the presentation.
- This webinar will be recorded.





Participants on the Webinar

Regional Leads/PIT HIC Leads:

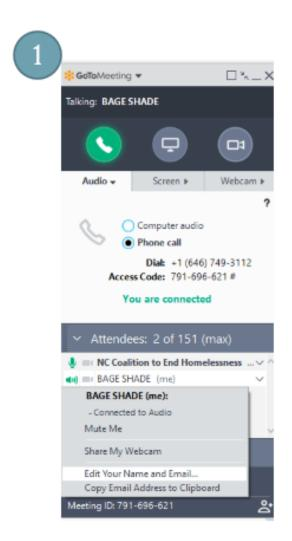
 We'll do a roll call at the beginning of the webinar to document who is here.

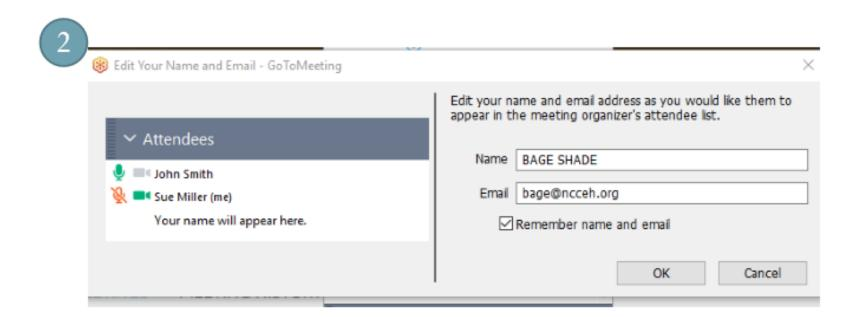
Everyone on the call:

 Please your full name so we know you're here, so we respond to your chat during the meeting, and so we can include you in the notes and future communication about the count.



How to edit your name/email information:







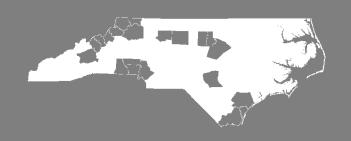
Slides & resources will be available!

We're covering a lot of ground today.

We'll post these slides and companion resources on the website.
 https://www.ncceh.org/datacenter/pointintimehowto/

• This information will be good to share with your team, so everyone is starting from the same place.





North Carolina Balance of State Continuum of Care

Annual Census: People & Bed Counts for Point-in-Time Count and Housing Inventory Chart

Orientation & Launch

November 6, 2019

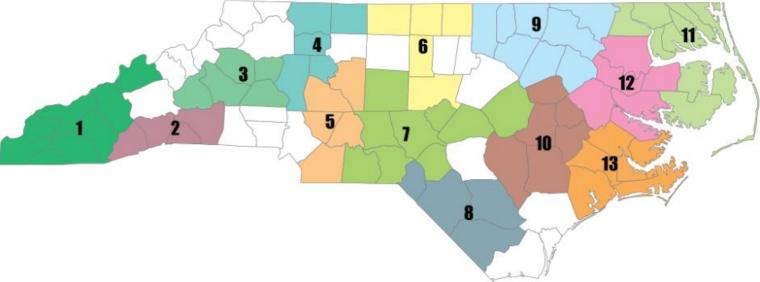
Agenda

- Purpose of the annual count
- What we're counting & how we're collecting data
- Key Roles
- Strategies and Resources PIT/HIC Leads
- Timeline



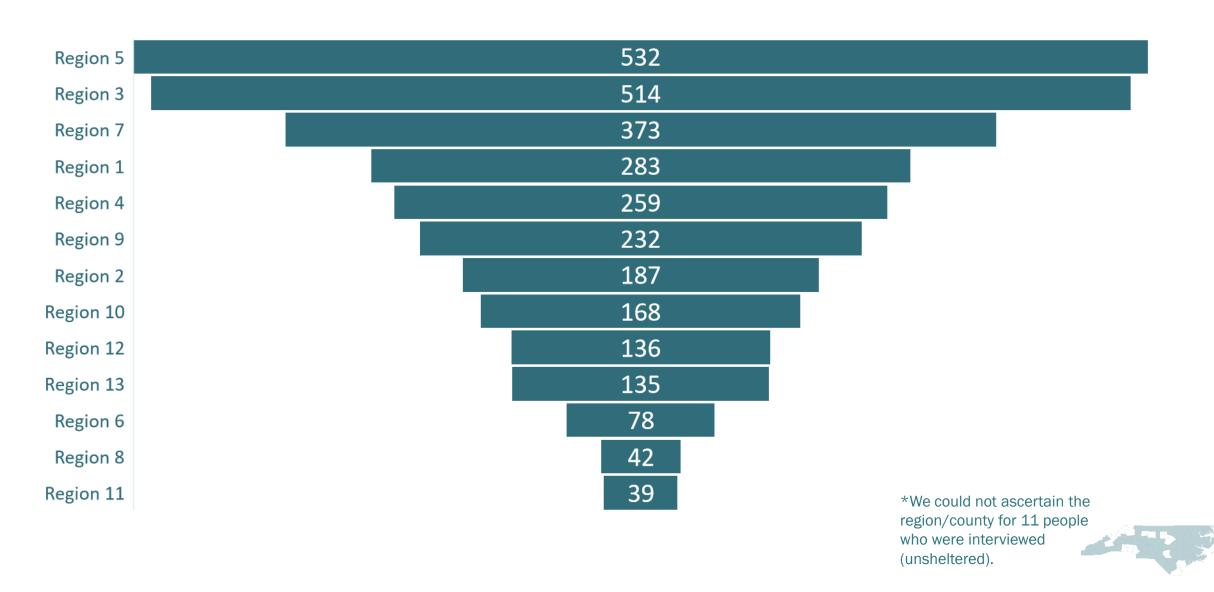
Our goal for 2020

The NC Balance of State CoC will complete an accurate and comprehensive Point-In-Time and Housing Inventory Count in 2020 throughout all of our regions.

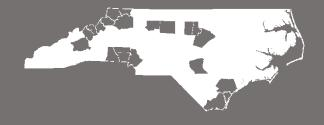




PIT 2019: Total People Counted by Region



Why Count?



PIT/HIC data is an important tool and resource for your communities

Inclusive count of homeless populations

Includes non-HMIS agencies

Includes unsheltered homeless populations

Can use local and regional data to:

Understand size/scope of homeless populations

Assess system for gaps (do your programs match your populations needs?)

Track increases/decreases

Locate and engage unsheltered homeless populations

Raise community and political awareness of homelessness



What are we counting?



"Snapshot" of our system


The count is a snapshot of homelessness on a given night. (January 29, 2020)

JANUARY 2020							
SUN	SUN MON TUE WED THU FRI SAT						
			1	2	3	4	
5	6	7	8	9	10	11	
12	13	14	15	16	17	18	
19	20	21	22	23	24	25	
26	27	28	29	30	31		



What we're counting:

January 29, 2020



How much capacity does our system have?

How many people are experiencing homelessness?



Key Terms

Point-In-Time Count (PIT)

Count of people experiencing homelessness on one night

Housing Inventory Chart (HIC)

Count of the beds in the homelessness system

Temporary: Shelters and Transitional Housing

While here, people are counted as experiencing literal homelessness in the PIT

Permanent: Rapid Rehousing and Permanent Supportive Housing

• While here, people are not counted as experiencing homelessness – but we still use the surveys to inform our reports!



Point-in-Time Count (PIT) Data Collection



Point-in-Time Count (PIT)

Snapshot count of people experiencing homelessness (HUD Definition)

Unsheltered Count

People staying in places not meant for human habitation

Outdoors (streets, park benches, under bridges, etc.)

Tents/Encampments


Vehicles

Bus or train stations

Abandoned buildings

Sheltered Count

People staying in **emergency shelter** or **transitional housing** dedicated to people experiencing homelessness





What programs are included in the sheltered PIT?

Emergency Shelter

- Year-Round Shelters
- Seasonal (cold weather) shelters
- Domestic Violence Shelters
- Hotel/Motel Programs

Transitional Housing

Must be <u>dedicated</u> homelessness programs that provide a temporary place to stay:

- 1. Primary intent is to serve people experiencing homelessness
- 2. Homelessness is an eligibility requirement
- 3. Actual program participants are predominantly experiencing homelessness



What is collected as part of the PIT?

Details on who is experiencing homelessness

Number of people

Age group

Household type

Location

Gender, race, ethnicity


Subpopulations

Disabled

Veteran

Chronic homelessness

Youth









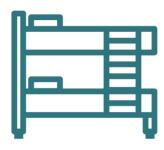
Counting Us App

Night of Count:

Jan 29

Service Based Counts:

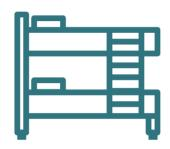
Jan 29-Feb 5



Sheltered Count



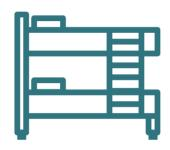




Unsheltered Count	Sheltered Count		
	HMIS ES + TH Non-HMIS ES + TH		
Counting Us App			
Night of Count: Jan 29 Service Based Counts: Jan 29-Feb 5			



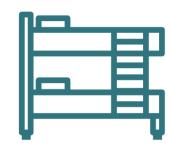




Unsheltered Count	Sheltered Count		
	HMIS ES + TH Non-HMIS ES + TH		ES + TH
Counting Us App	HMIS Reports		
Night of Count: Jan 29 Service Based Counts: Jan 29-Feb 5	Work with NCCEH Data Center to finalize data and submit reports		



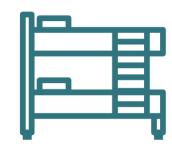




Unsheltered	Sheltered Count			
	HMIS ES + TH	Non-HMIS E	ES + TH	
Counting Us App	HMIS Reports	Counting Us App		
Night of Count: Jan 29 Service Based Counts: Jan 29-Feb 5	Work with NCCEH Data Center to finalize data and submit reports	Night of Count: Jan 29 Service Based Counts: Jan 29-Feb 5		







Unsheltered	Sheltered Count			
	HMIS ES + TH Non-HMIS ES + TH		ES + TH	
Counting Us App	HMIS Reports	Counting Us App	Aggregate Reports*	
Night of Count: Jan 29 Service Based Counts: Jan 29-Feb 5	Work with NCCEH Data Center to finalize data and submit reports	Night of Count: Jan 29 Service Based Counts: Jan 29-Feb 5	NCCEH staff can assist agency staff to gather and report data by 2/14/20	



Programs reporting: HMIS and Non-HMIS



	HMIS	Non-HMIS Total	Non-HMIS (Non-DV)	Non-HMIS DV Only
Emergency Shelter	28	85	40	45
Transitional Housing	12	33	28	5
Rapid Rehousing	21	3	2	1
Permanent Housing	22	36	36	0
Total	83	157	106	51

Help us streamline our work and ensure the best data quality; Encourage programs to use the Counting Us App!



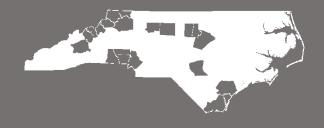
Counting Us App

- New/Improved from last year
- Used nationwide
- Includes expert technical support
- Includes all questions required by HUD
- Use on phones, tablets, computers
- Low-barrier access and use (does require sign-up)
- Ongoing training dates for everyone starting in November
- Available for agencies and volunteers to practice with starting in mid-November.
- App will "go live" on the night of the count
- Data submitted will be immediately able to be viewed, allowing for quicker response and reporting





Housing Inventory Chart Data Collection



Housing Inventory Chart (HIC)

Snapshot inventory of resources to shelter or house experiencing homelessness







Beds + Units

Temporary Sheltered
Emergency Shelter (ES)
Transitional Housing (TH)

Permanent Housing
Rapid Rehousing (RRH)
Permanent Supportive Housing (PSH)
Other Permanent Housing (OPH)

People in Beds + Units

Summary of people served




What is collected as a part of the HIC?

Snapshot inventory of resources to shelter or house experiencing homelessness







Beds + Units

Project Type

Bed + Unit Inventory

Beds & Units

Location/service area

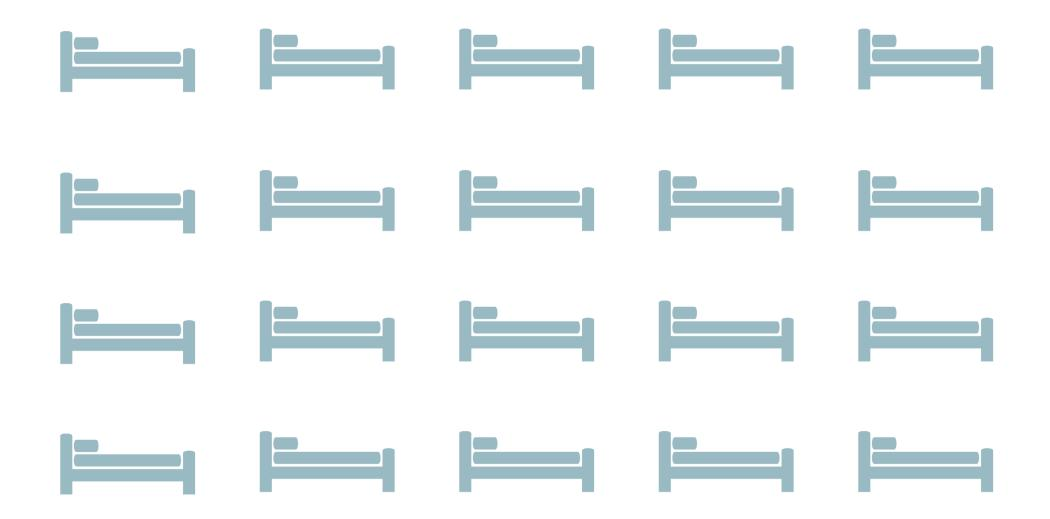
Beds + Units dedicated to subpopulations

People in Beds + Units

Aggregate data on the number of people served in the project on the night of the count.

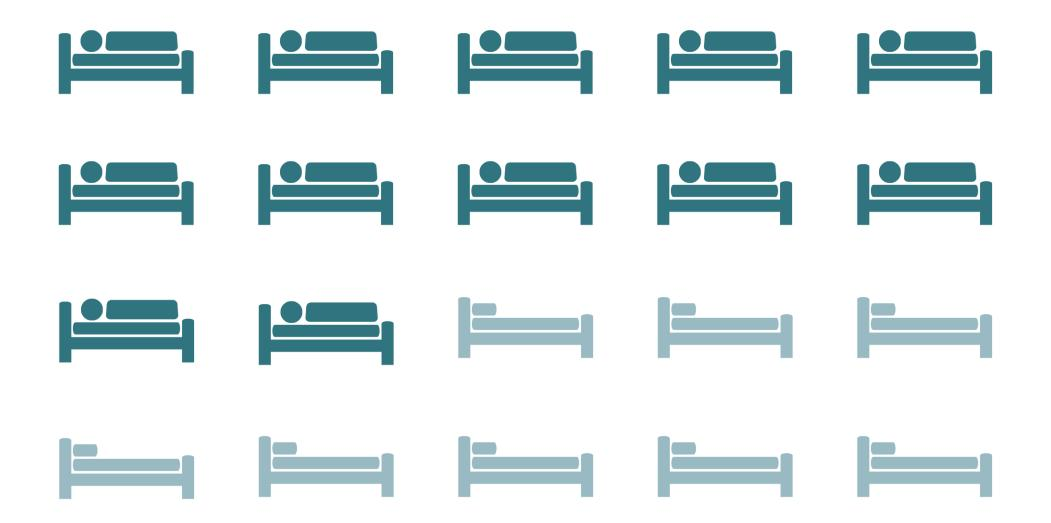


Beds and Units





Number of People in Beds and Units





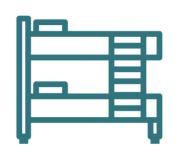
Data Collection for Housing Inventory Chart





Temporary Sheltered		Permanent Housing		
HMIS ES + TH	Non-HMIS ES + TH	HMIS RRH + PSH + OPH	Non-HMIS RRH + PSH + OPH	
HMIS Reports: Work with NCCEH	People Count: Counting Us Survey App (Due 2/5/2020)			
Data Center to finalize data and submit reports	Bed + Unit survey with NCCEH staff (Due 2/28/20)			

Data Collection for Housing Inventory Chart





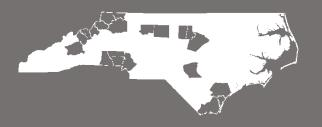
Temporary Sheltered		Permanent Housing		
HMIS ES + TH	Non-HMIS ES + TH	HMIS RRH + PSH + OPH	Non-HMIS RRH + PSH + OPH	
HMIS Reports: Work with NCCEH	People Count: Counting Us Survey App (Due 2/5/2020)	HMIS Reports: Work with NCCEH	People Count: Counting Us Survey App (Due 2/5/2020)	
Data Center to finalize data and submit reports	Bed + Unit survey with NCCEH staff (Due 2/28/20)	Data Center to finalize data and submit reports	Bed + Unit survey with NCCEH staff (Due 2/28/20)	

Combining Data & Reporting

NCCEH Staff will combine data and create reports.

Data Collected	Туре	Contributes to Point in Time Count (PIT)	Contributes to Housing Inventory Count (HIC)
	Unsheltered	√	
People	Sheltered (ES +TH)	√	\checkmark
	Permanent Housing (RRH + PSH +OPH)		\checkmark
Beds + Units	Sheltered (ES +TH)		\checkmark
	Permanent Housing (RRH + PSH +OPH)		\checkmark

Unsheltered Count



The unsheltered count should be as comprehensive as possible to get an accurate count.

Street-based Count: January 29

Canvas entire area or go to known locations people stay

Done on the night of the PIT into the morning after

Service-based Count: January 29-February 5

Survey people in food pantries/soup kitchens, DSS, clinics, libraries, day centers, etc.

Ask where people slept on the night of the PIT (January 29)

Done within 7 days after the PIT date

Only counts people who were experiencing homelessness on the night of the count (January 29)



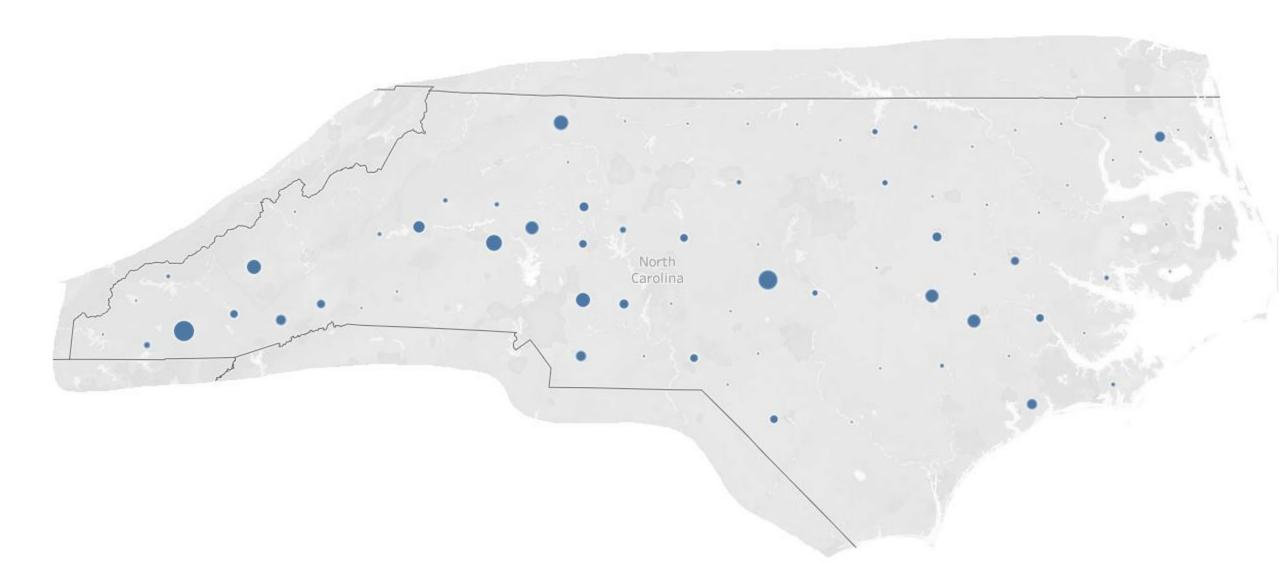
Planning for the Unsheltered Count

- Using information from last year, build a map of where you think people might be unsheltered.
- To get a sense of where to count: Reach out to outreach teams, law enforcement, schools, colleges, probation officers, and others who may be in contact with people who are unsheltered.
- Encourage people to download the App and participate in trainings ahead of time.
- Incentives can be helpful incentives are things like gift cards, bus passes, food, and hygiene items.
- Additional training is needed because volunteers might:
 - Be unfamiliar with homelessness
 - Have never done a count before
 - Need help to understand the safety and procedures that are part of conducting an unsheltered count.
- Have a plan for what to do if people ask for resources during the count.

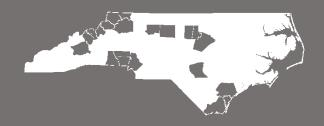


2019 Heat Map: Unsheltered Count

Help us cover all counties throughout the region!



Key Roles for 2020



Coordination & Planning

NCCEH

Regional Committees

Regional PIT/HIC Leads

Regional PIT/HIC Teams

- Design the system to collect, analyze and report on data.
- Support PIT/HIC Leads and Teams to set a plan
- Provide training resources for PIT/HIC Leads and volunteers
- Select a PIT/HIC Lead for the region
- Support PIT/HIC team as needed.
- Consider participating as a volunteer during the night of the count.
- Facilitate a plan to conduct the Regional Count.
- Support the PIT/HIC Regional Planning team to raise awareness, recruit volunteers, reach out to agencies, and conduct the count
- Support the plan to conduct the Regional Count.
- Help raise awareness, recruit volunteers, reach out to agencies, and conduct the count



Collecting Data

NCCEH

Regional PIT/HIC Teams

Non-HMIS Projects

- Host the app and provide trainings
- Host a "PIT Hotline" on the night of the count
- Conduct interviews with Non-HMIS agencies
- Pull HMIS reports and work with HMIS agencies to finalize reports
- Set a plan to interview people who are unsheltered and sheltered
- Identify how many volunteers are needed
- Recruit and train volunteers
- Be available on the night of the count to support volunteers and agencies
- Inform Regional PIT/HIC Team or NCCEH if volunteers are needed on the night of the count
- Work with staff or volunteers to conduct surveys of everyone in the program on the night of the count, submit data using the App
- Participate in Housing Inventory interviews with NCCEH

HMIS Projects

- Work with NCCEH to review HMIS reports
- Verify reports are final



Follow-Up

NCCEH

- Review data and reach out to volunteers, agencies, and PIT/HIC Leads, if there are any questions
- Combine data and report to HUD
- Share outcomes with NC BoS CoC stakeholders

Regional PIT/HIC Teams

- Be available to help answer questions and/or help NCCEH staff get answers from agencies/volunteers in the region as needed
- Thank volunteers and agencies

Project Staff

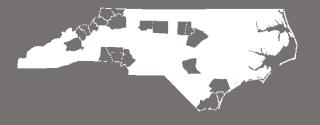
Respond to NCCEH if there are questions about data that was submitted

Volunteers


 Respond to NCCEH if there are questions about data that was submitted



Strategies & Resources for Regions



Benchmarks Tool



The Benchmarks Tool helps Regional Teams plan and implement the count. It helps teams:

- Identify critical activities and set a timeline
- Engage agencies and volunteers
- Ensure coverage across entire region
- Ensure data collected is complete and accurate



Regional Teams

Date	Benchmark	
October	Regional Committees identify Regional Count Team Leads	
Nov 8	Confirm who the Regional Count Lead is with NCCEH	
Nov 8- Nov 20	Regional Lead assembles a Regional Count Team	
Nov-Jan	Regional Count Team meets regularly to prepare for the count	
Nov-Jan	Keep NCCEH and Regional Committee informed of progress and participate in planning calls with other Regional Teams.	
February	Wrap Up: Regional Committee works with Regional Count Team to thank team members, agencies, donors, and volunteers	

Regional Count Team Membership

- People with lived experience
- Youth with lived experience and youth in the community
- People from the Regional Committee
- Staff from agencies in the homeless system
- Staff from partnering agencies, like DSS
- Outreach Teams and first responders
- Schools & Colleges
- Food Pantries



Get the word out & engage people

Date	Benchmark	
Nov-Jan	Promote the Count to engage people experiencing homelessness, agencies, community organizations, and community members.	
Nov-Jan	Recruit Volunteers	
Nov-Jan	Facilitate trainings for volunteers and agencies, answer questions about the counast they come up. Direct people to NCCEH, as needed.	



November: Identify Partners & Set Plans

Date	Benchmark	
November	Decide what strategies the team will use to get the word out. Social media? Posters? Presentations?	
November	Create a list of partners the team can approach to support the count. Set a plan to reach out to share information and recruit volunteers.	
November	Identify if there are any new agencies since the last count. Let NCCEH know and set a plar reach out to the new agencies.	
November	Determine if incentives will be made available for people who are interviewed, what they will be, and set a plan to pay for them/raise donations	



December: Get Ready!

Date	Benchmark	
December	Reach out to agencies serving people experiencing homelessness to share information, answer questions, invite staff to training, and direct them to resources on the NCCEH website.	
December	Identify locations and sites for the unsheltered count	
December	Identify locations for the unsheltered service-based count	
December	Review work to date and confirm there is a plan to collect data in every county in the region	
December	Assess how many volunteers are needed for the unsheltered street count and service-based count and at non-HMIS shelters. Based on who has already signed up, set a goal for how many additional volunteers are needed.	



Emergency Shelter, Transitional Housing, and Permanent Housing Agencies

- NCCEH will send out information to Regional PIT/HIC Teams with a list of all agencies that participated in 2019.
- Reach out to agencies well in advance of the count to fill them in on the process and invite them to participate. Find out if they need volunteer support.
- Many agencies will have participated in prior years and may be willing to reach out to an agency new to the process.
- Encourage non-HMIS agencies to sign up for the App so they can get used to it before the count.
- Include non-HMIS agencies on the Regional PIT/HIC Team.



January: Go Time

Date	Benchmark	
January 1-17	Surge: Recruit additional volunteers as needed	
January 10	Identify what resources volunteers can offer if someone who is surveyed asks for help.	
January 10	Finalize plan for unsheltered street count and service-based count	
January 24	Assign volunteers, share assignments, and confirm details with volunteers	
January 29	Conduct the Point-in-Time Count.	
January 29- February 5	Conduct Service-Based Count	
February	Respond re: inquiries from NCCEH regarding questions or help contacting agency partners	



Road to Success

Date: Activity:

November-January NCCEH Trainings and support to prepare for conduct the count

November Build Regional PIT/HIC Teams and prepare for the count

December Reach out to agencies, recruit volunteers, and set plan for night of the count

January Finalize plans, prep agencies and volunteers

January 29 Point in Time Count

January 29-February 5 Service-Based Count

February 14-28 Non-HMIS PIT and HIC survey completed with NCCEH


February-March NCCEH creates reports and follows up with Regional PIT/HIC Teams if there are

questions

April PIT and HIC reports finalized and submitted to HUD.



Training



NCCEH Trainings and Open Office Sessions

Date	Time	Focus
November 13	1:30-2:30	Conducting the count & Orientation to the App
November 20	1:30-2:30	Virtual Open Office Session
November 25	1:30-2:30	Conducting the count & Orientation to the App
December 11	1:30-2:30	Virtual Open Office Session
December 18	1:30-2:30	Conducting the count & Orientation to the App
January 15	1:30-2:30	Virtual Open Office Session
Trainings: Conducting the Count & Orientation to the App		Trainings open to all: Regional Team members, Agency Staff, and Volunteers. Cover basics of participating in a count and orientation to the App.
Virtual Open Office Sessions		Virtual Open Office Sessions are for anyone involved in the count can join the call and ask questions about the App, conducting surveys, etc.

Regional Trainings

Training with volunteers should be close to the date of the count: January 29, 2020

Topics to cover:

Overview and purpose of the PIT/HIC

How to use the App and collect survey info (can reference content from NCCEH website):

Support to sign up and test the App

How to approach people living unsheltered:

- Respect privacy, space, and confidentiality
- Consideration about bringing law enforcement

Safety guidelines & emergency protocols

Logistics

Check-in location, time out and back, team members



Planning/Training for Regional Teams

NCCEH is hosting calls for Regional Leads and members of Regional PIT/HIC Teams

Date	Activity
November 6 - 1:30-2:30	Orientation
December 4 - 1:30-2:30	Review Progress/Volunteer Recruitment
January 8 - 1:30-2:30	Review Progress/Problem Solving
January 22 - 1:30-2:30	Last Minute Prep



Stay Connected

https://www.ncceh.org/datacenter/pointintimehowto/

This page on the NCCEH website is the go-to place to find regular updates, trainings, and other important information.



Contact us!

Reach out with PIT/HIC questions – we're here to support you!

NC BoS CoC staff

bos@ncceh.org

919.755.4393

Data Center staff

hmis@ncceh.org

919.410.6997

