

# North Carolina Balance of State Continuum of Care

bos@ncceh.org

919.755.4393

www.ncceh.org/BoS

# NC BoS CoC Steering Committee Meeting August 6, 2019 Minutes

**Regional Leads Present:** Kristen Martin, Teena Willis, Nicole Dewitt, Natasha Elliott, Marie Watson, Joel Rice, LaTasha McNair, Melissa Eastwood, Jim Cox

**At-Large Members Present:** Todd Rosendahl, Angela Harper King, Dora Carter, Ellen Blackman, Eric Edwards

**SC Members Absent:** Destri Leger, Emily Locklear, Ryan Carver, Parker Smith, Jessa Johnson, Deena Fulton, Lisa Phillips

**Interested Parties Present:** Melissa McKeown, Emily Lowery, Lori Watts, Monica Frizzell, Teresa Robinson, Angela Battle, Bonnie Harper

NCCEH Staff Present: Jasmin Volkel, Amy Sawyer, Jenn Von Egidy

## Approval of Consent Agenda

- The consent agenda will be voted on as a whole at the beginning of each meeting. Steering Committee members may request to move an item from the consent agenda to the regular agenda, if they feel it requires additional discussion.
- The consent agenda was sent out prior to the meeting and is posted at: <u>https://www.ncceh.org/files/10324/</u>
- There being no changes needed, the consent agenda was approved by common consent.

# 2019 CoC Competition

- The NOFA was released on July 3
  - Complete CoC Application with Project Priority Listing is due September 30<sup>th</sup> at 8:00 PM
- Staff have set internal timelines:
  - $\circ$  ~ Intent to Apply process closed July 17  $^{th}$ 
    - 13 agencies submitted by the deadline, and 9 of those were eligible to apply
  - o First submission deadline was July 29th
    - 6 new agencies (with 7 projects) submitted materials by the first deadline.
    - This will give the Project Review Committee 41 applications to score. This is not inclusive of the HMIS, SSO-CE, and planning grants, which are not scored in the competition. However, the HMIS and SSO-CE renewal grants are ranked.
  - $\circ$  ~ Second submission deadline is August  $12^{\text{th}}$ 
    - This will begin the internal CoC scoring and ranking process with the Project Review Committee.
- The Project Review Committee will begin their process soon after the August 12<sup>th</sup> submission deadline.

Date	Activity
August 12	PRC Orientation Meeting
August 13	Materials sent to PRC members for scoring
August 14-23	PRC members and staff score applications and conduct phone calls
August 23	Scoring completed; staff compile scoring data
August 29	PRC Ranking Meeting
September 3*	Special Steering Committee to approve ranked list
September 4	Applicants informed of application status and appeals process
September 6	Appeals due
September 9	PRC Appeals Meeting (if needed)
September 10*	Regular Steering Committee meeting (consider new ranking list after appeals, if needed)

- The Steering Committee needs to be available to approve the final ranking list.
  - September 4, 10:00-11:30 AM: The Steering Committee will meet to decide whether to approve the final prioritization ranking list recommended by the Project Review Committee.
  - We need to have quorum (at least 12 members) to conduct the vote to approve the list.
  - If a Regional Lead cannot attend, be sure to have the Regional Alternate attend.
  - Members who work for agencies that are applying for CoC funding this year cannot vote. For Regional Leads who work for an applicant agency, your region can have a vote by your Regional Lead Alternate as long as they are not also from an applicant agency. Encourage them to be there to vote.
    - Regional Leads or Alternates or at-large members who attend the Steering Committee meeting but must abstain from voting will count towards quorum as long as they are present at the meeting.
- Staff will complete the CoC Application and may be reaching out for information.
  - NCCEH serves as the Collaborative Applicant for the NC BoS CoC.
  - Staff often need information from stakeholders to complete the application.
    - Please respond as staff reache out to find out what great things are happening in your communities.
- Staff intend to submit the application early!
  - Staff aim to post the final CoC Application with the Project Prioritization Listing on September 24<sup>th</sup> to the NCCEH website. Staff will notify the CoC that the application has been posted via email
  - Staff hope to submit to HUD on September 27<sup>th</sup>.

## **Other Funding Opportunities**

- Specialized Housing and Services for Victims of Human Trafficking NOFA
  - The purpose of this program is to enhance the quality and quantity of safe housing and specialized services available to assist victims of human trafficking.



- Organizations that demonstrate the ability to provide safe housing options and clientfocused services for victims of human trafficking that result in obtaining and remaining in permanent housing situations with the necessary supportive services to ensure participant success for housing retention, that includes obtaining the necessary income to promote self-sufficiency, are encouraged to apply for this funding.
- More information: https://www.grants.gov/web/grants/view-opportunity.html?oppId=317918
- Mainstream Voucher Program NOFA
  - Mainstream vouchers are a subset of the Housing Choice Voucher program that are awarded competitively to serve non-elderly persons with disabilities.
  - PHAs & non-profits already administering Housing Choice Vouchers are eligible to apply.
  - More information: <u>https://www.grants.gov/web/grants/search-grants.html?keywords=mainstream%20voucher</u>

## **ESG Application**

The Emergency Solutions Grant competition

- 2019 ESG competition timeline will be shorter and tighter this year.
  - o RFA released July 16
  - Applications due to ESG office on October 11 (physically, not postmarked)
  - Important to start early to meet ESG office deadlines!
- ESG Funding Process Orientation Webinar
  - Recording: <u>http://bit.ly/2ZkJrSZ</u>
- ESG Scorecard Webinar
  - Recording: <u>http://bit.ly/2KwcH2G</u>
- 1<sup>st</sup> Status call happened August 1

## ESG In-person TA Sessions

- <u>Tuesday August 13, 10 AM-2 PM</u>, Asheville, NC
  - Buncombe County Administration Bldg.
    - 1st Floor Conf Room, 200 College Street, Asheville, NC 28801
  - Registration Link: <u>https://attendee.gotowebinar.com/register/3045426606909231885</u>
- Wednesday August 14, 10 AM-2 PM, Burlington, NC
  - o Impact Alamance
    - 133 E. Davis Street, Burlington, NC 27215
  - Registration Link: <u>https://attendee.gotowebinar.com/register/5990933595326033677</u>

## • Thursday August 15, 10 AM-2 PM, Greenville, NC

- Trillium Health Resources
  - 201 W 1<sup>st</sup>, Greenville, NC 27858
- Registration Link: <u>https://attendee.gotowebinar.com/register/26077517083130637</u>

## Form a Funding Process Committee

• The Funding Process Committee should have at least 3 people.



- Funding Process Committee members should be conflict-free, have the ability to make difficult decisions, and understand CoC and regional priorities.
- ESG Funding Lead and Funding Committee members should be familiar with the tenets of Housing First and NC BoS CoC Written Standards.
- A robust funding process should establish regional funding. All resources will be posted on our website: <u>http://www.ncceh.org/bos/esg/</u>

#### Funding Process Committee next steps:

ESG Funding Priorities worksheet due to NCCEH

Determine how applications will be scored	Submit by August 9
NCCEH Scorecard ESG applications and attachments are <u>due to NCCEH</u> for review	September 6
NCCEH staff will be reviewing applications and providing feedback	September 6-27
ESG applications are due in the ESG office	October 11

#### 2019 Point in Time

Staff presented information on the 2019 PIT Count. All information is preliminary until finalized by HUD. The PIT count was conducted January 30, 2019.

- 240 agencies reported on people in shelter. The sheltered count was conducted using HMIS and a survey for agencies not using HMIS.
- Volunteers supported agencies and regional leads to conduct the unsheltered count using an electronic app on a smart device.
- NC Balance of State CoC staff coordinated and documented outcomes from the count

#### **Programs Reporting: HMIS and Non-HMIS**

	HMIS	Non-HMIS Total	Non-HMIS (Non-DV)	Non-HMIS DV Only
Emergency Shelter	28	85	40	45
Transitional Housing	12	33	28	5
Rapid Re-housing	21	3	2	1
Permanent Housing	22	36	36	0
Total	83	157	106	51

2019 PIT Numbers reported in this presentation are preliminary.

## What is the preliminary data?

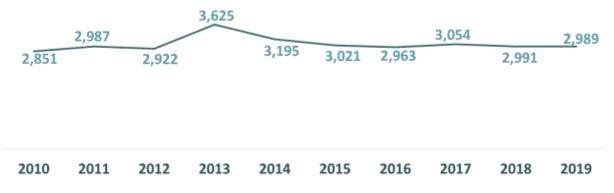
- Reflects all data collected for the sheltered & unsheltered count
- Analyzed by the NCCEH Data Center
- Submitted to HUD
- Will be reviewed by regional teams and HUD before it becomes final.



### 2,989 people in 2,304 households

- Of those 2,989 people:
  - o 2,211 were individuals
  - 776 were people in families with at least one child
  - 2 were children in child-only households

#### The NC BoS CoC saw a 5% increase since 2010



## Total people counted by Region

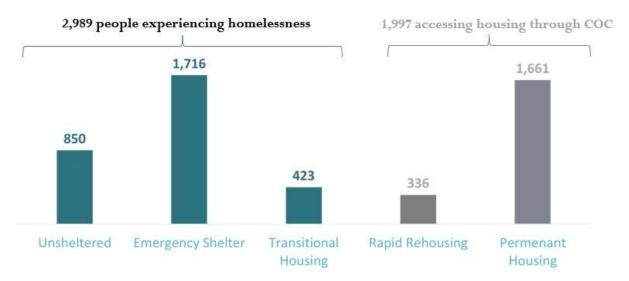




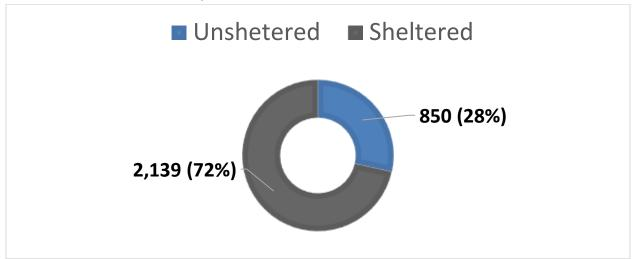
## Total people counted by County

Region 1	283	Region 4	259	ibegion 7	373	Region 9	232	Region 11	39	Region 13	135
Chercikae	13	Davie	23	Arean	373 16 25	Efgecombe	51	Camtien		Carteret	135 41 49
Clay	10	tradel	254 0 84	Harnett	25	Franklin	18	Clowen		Craven	49
Dave	*	Stokes	0	make	48	Granulle	14		8	Jones.	0.0
Graham	1	Surry	64	.uphriston	16	Halfas	15	Cumfluck	W.	Ondow	45
Haywood	97	racky	0	100	163	Neth	319	Dere Gates	2	Partitico	0
tacieson	38			Montgomery	0	Northampton	0	Hertford	8	- Participa	
Macon	- 96	and the second se	\$32	Moore	18	Vancei	22				
Madeon:	2	Region 5		flandolph	50	Warren	19	Hyde			
Swatn	5	Cabarnus	132 96	Richmond	.36	The second se		Paraquettank	29		
		Davidson	70					Perguamans	1		
		Rowan	139					Tyrnil	0		
Region 2	387	Stanly	57 106	Region 8	42				1000		
Henderson	101	Delitore	106	Hladen	0	Region 10	305	Region 12	136		
Polk				Colombus	0	Duplin		8eaufort	13		
Butherford	27	Region 6	78	Roberton	-42	Greens	18	8ertie	1		
Transylvania	51	Alamance	78	Scotland	0	Lender	50	Martin	100		
		Caswell	0			Sampson	0	Pet	121		
		Chatham	1			Wayne	57	Washington	0		
Region 3	514	Person	15			Wilson	32				
Alexander	4	Rockingham	1.0								
Burks	65	and con Brown	-								
Caldwell	67										
	07										
Catawba	318										
McDownill	56										6

#### **Total People Counted by Housing Status**



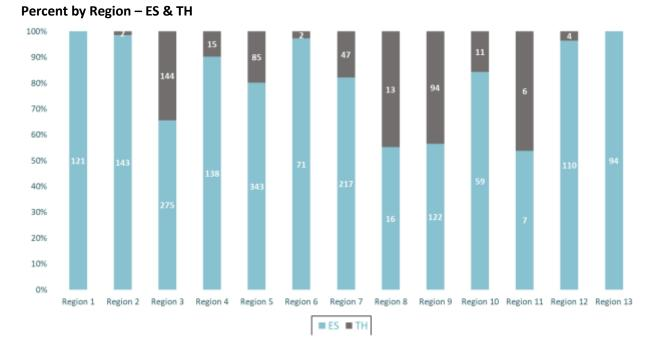




# **Sheltered Count by Region**

Total: 2,139 People Region 5 419 Region 3 Region 7 264 Region 9 216 Region 4 153 Region 2 145 Region 1 Region 12 114 Region 13 94 Region 6 Region 10 Region 8 13 Region 11



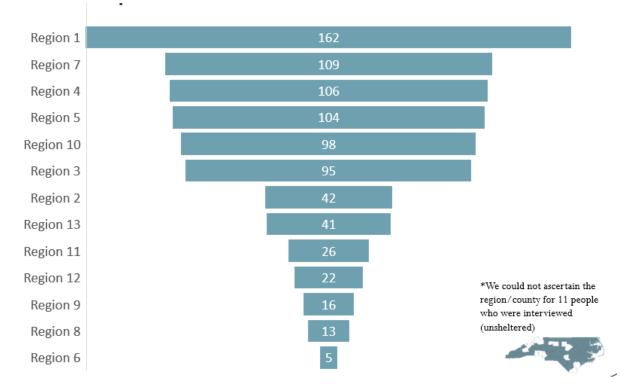


# **Sheltered Count by County**

Region 1	121	Region 4	153	Region 7	264	Region 10	70
Cherokee	17	Iredell	116	Aristin	16	Duplin	5
Clay	7	Sarry	37	Harnett	20	Lenoir	12 19
Dere	8			Hoke	48	Wayne	19
Haywood	53	Region 5	428	Johnston	16	Wilson	34
Jackson	26	Cabarrus	91	Lee	83		
Macon	5	Davidson	90	Moore	18	Region 11	13
Madison	8 2	Rowan	125	Randolph	39	Hertford	7
Swaln	2	Stanly	38	Richmond	24	Pasquotank	6
		Union	83				
Region 2	145			Region 8	29	Region 12	114
Henderson	84	Region 6	73	Columbus	0	Beaufort	1
Polk	7	Alamance	40	Robeson	29	Pitt	106
Rutherford	26	Chatham	1	Seotland	0		
Transylvania	28	Person	14			Region 13	94
	10	Rockingham	18	Region 9	216	Carteret	39
		and the second second		Edgecombe	51	Craven	35
Region 3	419			Franklin	17	Onslow	20
Burke	-40			Granville	3		
Caldwell	63			Halifax	14		
Catawba	262			Nath	119		
McDowell	54			Vance	17		



#### **Unsheltered County by Region: 850 People**



#### **Unsheltered Count**

#### 52 counties, 850 people in 755 Heads of Households

Region 1	162	Region 4	106	Region 7	109	Region 10	98	Region 12	22
Cherokee	1	Davie	21	Arison	0	Duptin	3	Beaufort	5
Clay		Iredell	38	Harnett	6	Greene	1	Bertie	1
Graham	1	5tokes	0	Hoke	.0	Lencir	38	Martin	1
Haywood	44	Surry	47	tee	00	Sampson	0	Pitt	15
Jackson	12	Yadkin	0	Johnston	0	Wayne	38	Washington	0
Macon	91			Montgomery	0	Wilson	18		
Madison	1	Region 5	104	Moore	0			Region 13	41
Swain	3	Cabarnus.	41	Randolph	11			Cartoret	2
		Davidson	8	Richmond	12	Region 11	26	Craven	14
200002	32	Rowan	13			Camden	1	Jones	0
Region 2	42	Stanly	19	Region 8	13	Chowan		Coslow	25 0
Henderson	37	Unicio	23	Bladen	0	Currituck	0	Pamlico	0
Polk	1	Contract of Contra		Colombus	0	Dare	1	and the second sec	100
Rutherford	-1	Region 6		Robeson	13	Gates	U.		
Transylvania	23	Alemance	3	Scotland	0		0		
			4			Hertford	1		
2010/03/20	44	Caswell	0	Region 9	16	Hyde	0		
Region 3	95	Chatham	0	Edgecombe	0	Pasquotank	23		
Alexander	- 4	Person	1	Franklin	6	Perquimans	1		
Burke	29	Rockingham	0	Granville	0	Tyrrell	0		
Caldwell	14			Halfm					
Catawba	55			Nash	0				
McDowell	2			Northampton					
				Vance	1			*We could not as	ertain the
					0			region/county for	
				Warren	3			who were intervie	

#### Race, Ethnicity and Gender

Acknowledging the lasting impact of systemic discrimination – such as racism and sexism - on current disparities in homelessness is an important first step toward addressing discrimination. The Point-In-



Time collects information about Race, Ethnicity, and Gender to help us start to identify disparities and ask questions.

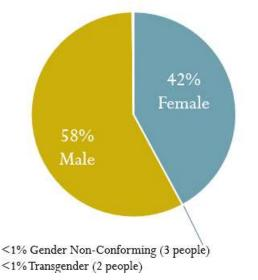
• Further research, using additional data sources, is needed to better understand the underlying causes of disparities.

#### Gender

Based on US Census 2018 Estimates, women make up 51% of everyone in the North Carolina. Women are *underrepresented* among people experiencing homelessness, especially when it comes to people who are unsheltered or in transitional housing.

Percent of people for each gender by housing status:





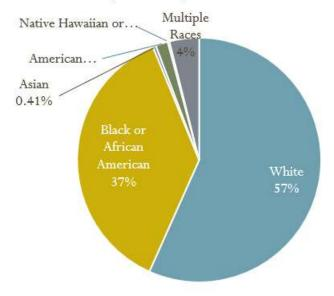
## Race

There is a bigger percentage of people who identify as Black or African American experiencing homelessness than among everyone living in North Carolina. People identifying as Black or African American are *overrepresented* in the homeless population.



2018 Census Estimate for <u>North</u> <u>Carolina</u>	%
White	71%
Black or African American	22%
American Indian or Alaska Native	2%
Native Hawaiian or other Pacific Islander	.1%
Asian	3%
Multiple Races	3%

Percent of Total People Counted, by Race



#### Ethnicity

2018 US Census estimates that 10% of everyone in North Carolina identifies as Hispanic or Latino – more than twice the percent of people who are Hispanic or Latino and experiencing homelessness. People who are Hispanic or Latino are *underrepresented* among the homeless population.

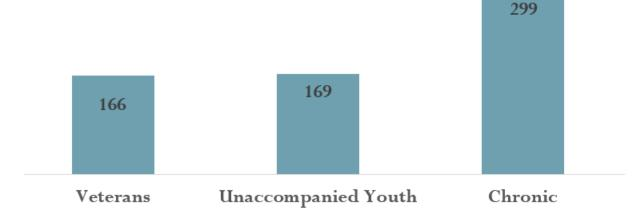
Region	Hispanic/Latino
Region 3	28
Region 7	23
Region 5	18
Region 1	16
Region 4	9
Region 12	6
Region 2	4
Region 10	4
Region 9	1
Region 13	1
Region 6	1



Region 11	1
Region 8	0

• 112 people identified as Hispanic or Latino – 4% of total people counted.

### Subpopulations



- 350 People reported being survivors of domestic violence.
- 311 People reported having a substance abuse disorder.
- 273 People reported having a serious mental illness.
- 10 People reported having HIV/AIDS.

#### Subpopulations by Region

				-	periencing				
Indivi	duals	People in I	Families	Chronic Ho	omelessness*	Vete	rans	Unaccompan	iedYouth*
Region	Total People	Region	Total People	Region	Total People	Region	Total People	Region	Total People
Region 5	372	Region 5	160	Region 1	58	Region 5	38	Region 3	35
Region 3	363	Region 3	149	Region 3	46	Region 7	26	Region 5	23
Region 7	290	Region 7	83	Region 5	37	Region 4	18	Region 7	19
Region 1	231	Region 4	80	Region 7	32	Region 9	18	Region 1	15
Region 4	179	Region 9	59	Region 9	32	Region 3	14	Region 2	14
Region 9	173	Region 1	52	Region 4	17	Region 13	14	Region 13	12
Region 2	138	Region 2	49	Region 13	17	Region 1	13	Region 9	10
Region 10	131	Region 10	37	Region 2	16	Region 10	8	Region 12	10
Region 12	110	Region 13	35	Region 10	15	Region 8	6	Region 4	9
Region 13	100	Region 6	28	Region 12	11	Region 12	6	Region 10	9
Region 6	50	Region 12	26	Region 6	6	Region 2	4	Region 8	5
Region 8	33	Region 11	17	Region 8	4	Region 6	1	Region 6	4
Region 11	22	Region 8	9	Region 11	4	Region 11	0	Region 11	4

#### Looking ahead

• The NC Balance of State CoC will support conversations at the regional and agency levels about PIT and HMIS data.



- Reach out to <u>bos@ncceh.org</u> with questions or requests to discuss PIT data.
- Planning for the next Point in Time Count will begin September/October 2019.
  - Jenn requested that regions make sure they have a PIT Lead. Regions without a PIT Lead will have correspondence sent to the Regional Lead until a PIT Lead is elected.

#### Meetings and Reminders

- ESG Funding Process Orientation Webinar
  - Recording: <u>http://bit.ly/2ZkJrSZ</u>
- ESG Scorecard Webinar
  - Recording: <u>http://bit.ly/2KwcH2G</u>
- ESG Q & A Session August 22, 10:00 AM <u>https://global.gotomeeting.com/join/791696621</u> +1 (646) 749-3112, Access Code: 791-696-621
- ESG Status Call August 22, 11:00 AM <u>https://global.gotomeeting.com/join/791696621</u> +1 (646) 749-3112, Access Code: 791-696-621
- Special Steering Committee Meeting: Wednesday, September 4, 10:00-11:30 AM

Next Steering Committee Meeting: Tuesday, September 10, 10:30 AM – 12:00 PM \*2<sup>nd</sup> Tuesday in September

